

# ENGINEERING SOLUTIONS DRIVEN BY INTELLIGENCE



## **CORPORATE INFORMATION**

#### **BOARD OF DIRECTORS**

Mr. M.R. Vikram

Mr. Rabindra Srikantan Mr. M. Lakshminarayan Mr. Shekar Viswanathan

Mr. Ramesh Radhakrishnan

Ms. Preeti Rabindra

Chairperson & Independent Director Managing Director Independent Director

Independent Director Non-Independent

Non-Executive Director

Non-Independent Non-Executive Director

Chairperson

#### **AUDIT COMMITTEE**

Mr. M. R. Vikram

Mr. M. Lakshminarayan Mr. Shekar Viswanathan

STAKEHOLDERS RELATIONSHIP &

**SHARE TRANSFER COMMITTEE** 

Mr. Shekar Viswanathan

Mr. Rabindra Srikantan

Ms. Preeti Rabindra

Chairperson

#### **NOMINATION & REMUNERATION COMMITTEE**

Mr. Shekar Viswanathan

Mr. M. R. Vikram

Mr. M. Lakshminarayan

Chairperson

Chairperson

#### **CORPORATE SOCIAL RESPONSIBILITY COMMITTEE**

Ms. Preeti Rabindra

ins. Freeti Kabinara

Mr. M. R. Vikram

Mr. Rabindra Srikantan

Mr. Shekar Viswanathan

#### **CHIEF FINANCIAL OFFICER**

Mr. Narsingh Rathod

#### **COMPANY SECRETARY**

Ms. Vanishree Kulkarni

#### **AUDITORS**

B K Ramadhyani & Co. LLP.

**Chartered Accountants** 

4B, Chitrapur Bhavan, No.68, 8th Main, 15th Cross Road Malleshwaram, Bangalore - 560 055, Karnataka, India

Venu & Vinav

**Chartered Accountants** 

1st Floor, 161, 4th Main Road, 7th Cross Road, Chamarajpet

Bangalore - 560 018, Karnataka, India

N. Rajan Associates

Certified Public Accountants

Sim Lim. Towers # 10-12, 10,

JalanBesar (S) 208787, Singapore 208787

#### **TAX ADVISORS**

Sudhakar Pai Associates Chartered Accountants Unity Building, J.C. Road, Bangalore, Karnataka, India Chugh CPAs, LLP

2540 Mission College Blvd, Santa Clara CA 95054

Butler & Co. LLP

**Chartered Accountants** 

London, UK

#### **COMPANY LAW ADVISOR**

K. Dushyantha Kumar & Associates

Company Secretaries

Bangalore, Karnataka, India

BMP & Co. LLP

**Company Secretaries** 

Bangalore, Karnataka, India

#### **LEGAL ADVISORS**

Vertices Partners, Advocates

Bangalore, Karnataka, India

Spice Route Legal, Advocates Bangalore, Karnataka, India

#### **BANKERS**

State Bank of India, Bangalore, Karnataka, India ICICI Bank Limited, Bangalore, Karnataka, India

HSBC Bank Limited, Bangalore, Karnataka, India

Axis Bank Limited, Bangalore, Karnataka, India

Indian Bank, Raffles Place, Singapore

ICICI Bank, Raffles Place, Singapore

Premier Bank, Ohio, USA

HSBC Bank USA, New York, USA

State Bank of India, London, UK

State Bank of India, Osaka, Japan

Rakuten Bank, Minato- Ku, Japan

#### **STOCK EXCHANGE**

(Where the shares of the Company are listed)

**BSE Limited** 

PhirozeJeejeebhoy Towers, 25th Floor, Dalal Street,

Mumbai - 400 001, Maharashtra, India

STOCK CODE

BSE - 526433

Partly paid up- 890167

DEMAT ISIN NUMBER

INE867C01010

Partly paid up- IN9867C01018

#### **INVESTOR RELATION CELL**

Secretarial Department

#80/2, Lusanne Court, Richmond Road

Bangalore - 560 025, Karnataka, India

Tel: +91 80 6696 2309 | compliance.officer@asmltd.com

#### **REGISTRARS & SHARE TRANSFER AGENTS**

KFin Technologies Limited

Karvy Selenium Tower B, Plot No. 31 & 32,

Financial District, Nanakramguda, Serilingampally Mandal

Hyderabad - 500 032, Telangana, India

Tel: 040 6716 2222 | einward.ris@kfintech.com

# **TABLE OF CONTENTS**

Letter to the Shareholder	3
Board of Directors	5
Connect with us	9
Our Core Business	11
Letter from MD, Forms & Gears	13
CSR Beneficiaries	15
Hightlights of the year	18
Directors' Report	21
Secretarial Audit Report	35
Management Discussion & Analysis Report	45
Report on Corporate Governance	49
Shareholder's Information	58
Auditors' Report on Standalone Financial Statements	62
Balance Sheet	72
Profit & Loss Accounts	73
Cash Flow statement	74
Notes to Accounts	77
Auditors' Report on Consolidated Financial Statements	122
Consolidated Balance Sheet	129
Consolidated Profit & Loss Accounts	130
Consolidated Cash Flow statement	131
Consolidated Notes to Accounts	134

# **LETTER TO THE SHAREHOLDER**



#### Dear Stakeholders,

Over the past three decades, ASM has firmly established itself as a global leader in the areas of Engineering Services and Design led Manufacturing (DLM). The last year has only solidified our presence and reputation in these areas.

DLM is an integrated approach in which our highly skilled designers and manufacturing engineers collaborate closely to manage every aspect of a product's life cycle. We take up complete ownership of the end-to-end design, development and manufacturing. We support and value engineer the entire product lifecycle. It also allows us to ensure design excellence and produce high-quality products, while reducing costs and increasing speed-to-market.

In recent years, given the strong engineering competence and capabilities that India provides coupled with geopolitical factors has led to several global enterprises move their design and manufacturing needs to India. This "India pivot" can be traced to Indian-born but globally-conscious companies like ASM that provide cost effective, global-quality engineering and product design services. We believe that India will become a DLM hub in the near future, with Indian firms like ASM leading the way forward with high-value DLM services and solutions.

ASM has been an environmentally- socially- and governance-conscious firm. In recent years, we have started several new ESG initiatives and strategies that support our goals to be a steward of the environment, a champion of our people, and an well governed organization. We will stay true to the ESG path we have set for ourselves and continue to fulfill our responsibilities to our customers, the environment, and the communities we operate in.

#### **Future Outlook**

We had a successful financial year on several counts. Not only did we convert our financial projections to reality, we also achieved all the operational and human resource-related goals we had set for ourselves. We continue to progress from design to a design-led manufacturing (DLM) company. We have substantially increased our infrastructure, production facilities, talent pool, and processes.

In the near future, we will continue to grow our DLM Our focus area will be:

- Investments in fixed assets: We will scale up our investments in fixed assets, including physical infrastructure that will enable us to design and manufacture high-quality products for a global market.
- Investments in people: Knowing that DLM is all about designing for human needs and purposes, we will invest more in the most critical asset for our business: people. In addition to hiring new talent, we are also upgrading our training and development programs for existing employees to ensure that we can effortlessly handle all aspects of DLM and deliver all its benefits to our customers.
- Strategic acquisitions: We will continue to look for strategic acquisitions and partnerships that will allow us to innovate more, expand global foot print and achieve greater cost/operational economies of scale.
- **Product qualifications:** We will continue with our new product initiatives with necessary qualification for future volume manufacturing.

This past year has opened up new avenues for ASM, particularly in DLM. We will keep exploring growth avenues and scale up our efforts and investments to become DLM leader.

#### On behalf of the company management and leadership, I take this opportunity to thank:

- -Our esteemed customers, stakeholders, vendors, business partners, advisors and consultants for their support,
- -Employees for their valuable contributions, sustained efforts, and dedicated spirit,
- -India- State Bank of India, Incube Branch, ICICI Bank Limited, Axis Bank Limited, HSBC Bank

US- HSBC Bank, Premier Bank

UK- State Bank of India

Singapore- Indian Bank, ICICI Bank

Japan- State Bank of India, Rakuten Bank.

-Central and State Government, Customs, Reserve Bank of India, Software Technology Parks (STPI) and NASSCOM for their guidance.

Rabindra Srikantan Managing Director

Place: Banglore Date: 30<sup>th</sup> May 2023

## **BOARD OF DIRECTORS**



From left to right: MR. SHEKAR VISWANATHAN, Director - MR. M R VIKRAM, Chairman MR. M LAKSHMINARAYAN, Director - MR. RAMESH RADHAKRISHNAN, Director MR. RABINDRA SRIKANTAN, Managing Director - MS. PREETI RABINDRA, Director

## **KEY MANAGERIAL PERSONNEL**



N.L. RATHOD
CHIEF FINANCE OFFICER



VANISHREE KULKARNI COMPANY SECRETARY

Mr. M.R. Vikram, is a Partner of M. Anandam & Co., Secunderabad, a leading firm of Chartered Accountants in India. He has over 40 years rich experience in Audit and Assurance Services. He is an expert on capital markets, finance and regulatory issues in the Indian business landscape.

Over his long and illustrious career, Vikram has conducted various special assignments for the RBI, IRDA, IDBI and other leading financial institutions in the country.

Formerly, he has held Directorship positions at Indian Bank, Indian Overseas Bank and Bank of Rajasthan.

Presently, he is the Director of many companies including, Facebook India

Online Services Pvt. Ltd., Glochem Industries Ltd., Chettinad Cement Corporation Limited, Evertogen Life Sciences Ltd, Shirdi Sai Electricals Ltd, GVPR Engineers Itd, GTN industries Ltd, ANA ARC Pvt. Ltd. etc.

Vikram is the Chairman and Managing Trustee of M. Venkatarangaiya Foundation, one of India's largest non-profit initiatives to eradicate child labour and has mobilised more than a million children to schools. He is also the founder trustee of Manthan, India's leading discussion group on public issues. He is also the Trustee of Sahakara Mitra Samstha dealing with farmer cooperatives and REEDS involved in livelihood skills.



MR. M R VIKRAM CHAIRMAN



MR. RABINDRA SRIKANTAN
MANAGING DIRECTOR

Mr. Rabindra Srikantan, founder and Managing Director of ASM Technologies Ltd, is a seasoned, team-oriented business entrepreneur with a highly successful track record of building business based on sound strategic analysis spanning over 3 decades. He is an effective leader, who is heading the team at ASM in providing medium and long-term business strategies on leading edge technologies.

As a thorough leader, Rabindra has developed and mentored leaders, brought in an Entrepreneurial Spirit across the organization for growth, while building a sustainable business model.

Rabindra has professional experience

in the areas including, R & D, Engineering, Manufacturing. He has implemented operational strategies to improve Quality and customer satisfaction ratings. His philosophy of driving continuous business reformation by leveraging on state-of-the-art technologies, backed by a strong customer driven service perspective, has enabled ASM to emerge as one of the leading ER & D.

Rabindra holds dual MS degrees in Computer Engineering and Computer Science from the University of Louisiana, USA. Completed his Bachelor of Engineering in Electrical and Electronics from PSG College of Technology, Coimbatore and did his schooling from Hyderabad Public School, Begumpet.

Rabindra Srikantan is the Designated Partner of RV Forms and Gears LLP, Subsidiary, Director of ASM HHV Engineering Pvt Ltd, Subsidiary and is the President and Chief Operating officer of ASM Digital Technologies Inc. USA, the Director of ASM Digital TechnologiesPteLtd, Singapore wholly owned subsidiaries of the company


Rabindra is State Council Member - CII Karnataka, Charter Member - TiE, Member -NASSCOM Engineering R&D Council, Past National Executive Council Member -Indo American Chamber of Commerce and Past Chairman - Indo American Chamber of Commerce.

## **BOARD OF DIRECTORS**

Mr. M. Lakshminarayan holds a Master's Degree in Technology from the Indian Institute of Technology (IIT) Bombay. Prior to ASM, he was the Executive Chairman of HARMAN International (India) Pvt. Ltd. His experience spans over 40 distinguished years in companies such as Bosch and Tata Motors. At Bosch, where he spent over 22 years, he held various leadership positions and was responsible for the company's tremendous growth in India's automotive space. Before Bosch, he served in a senior management role at Tata Motors.

Currently, Lakshminarayan also serves as Director on the Boards of Brose India Automotive Systems Pvt. Ltd., ZF Commercial Vehicle Control System India Limited, TVS Electronics Ltd., Dickinson Fowler Private Ltd., Janaadhar (India) Private Ltd., TVS Automobile Solutions Private Ltd., Invest Karnataka Forum, Wendt (India) Ltd, Sansera Engineering Ltd. and Suprajit Engineering Ltd.

Lakshminarayan has served as the Chairman (South) at Confederation of Indian Industry (CII) and has been on the executive council team at the American Chamber of Commerce. He is also the co-founder and current Chairman of Bengaluru City Connect, a non-profit forum that brainstorms solutions to issues related to urban management in Bengaluru.



MR. M LAKSHMINARAYAN
DIRECTOR



MR. SHEKAR VISWANATHAN DIRECTOR

Mr. Shekar Viswanathan, retired in November 2020 as the Vice Chairman and Whole-time Director of Toyota Kirloskar Motor Pvt. Ltd. having joined the car company's Board of Directors in 2008. Prior to this, he was a member of the Board of Directors of Toyota Kirloskar Auto Parts Pvt. Ltd. where he was responsible for the finance, human resources and legal functions. He was also on the Board of TG Kirloskar Automative Pvt. Ltd another Toyota group company.

Shekar's experience spans a career of 38 years across the automobile, financial services and project finance sectors. He is a member of many leading industrial associations in India, and has held positions such as President of the Bangalore Chamber of Commerce & Industry (2009-2010), and Chairman of SIAM MUV Committee 2010. He was also an elected member of CII Southern Regional Council 2009-2011 and was also the Chairman of CII Karnataka and FICCI Karnataka. He was also an Executive Committee member of FICCI at the national level.

He is currently a Director on the Boards of Kirloskar Systems Limited (since 2005), as well as L&T-MHI Power Boilers Pvt Ltd., L&T-MHI Power Turbine Generators Pvt. Ltd., ANA ARC Pvt. Ltd. and Reconnect Energy Solutions Ltd.

Ramesh Radhakrishnan is a partner at the venture capital firm. Artiman Capital India Ltd. Artiman invests in early stage Indian and Global companies in the technology and healthcare sectors. Ramesh has over 30 years of operational and business experience. He is an experienced entrepreneur having been a member of the founding team at four highly successful startups in the Silicon Valley. The first one was Zeitnet, a pioneer in high speed switching, which was acquired by Cabletron. This was followed by Clarity Wireless, a pioneer in wireless DSL, which was acquired by Cisco. The third was Airgo Networks, the creator of MIMO OFDM, which was acquired by Qualcomm. The last one was FireEye, a creator of technology in the security space to detect and nullify malware, which went IPO in the US stock market. Ramesh started his career at Hewlett Packard Networks Divsion in Cupertino. Ramesh holds a number of patents in networking, security and wireless technologies. He is a graduate from IIT Madras and got his MS in Systems Engg from University of Virginia at Charlottesville.



MR. RAMESH RADHAKRISHNAN DIRECTOR



MS. PREETI RABINDRA
DIRECTOR

Ms. Preeti Rabindra holds Bachelor's and Master's degrees in Commerce from the University of Delhi. She is the designated partner at IDS Systems LLP. She is an avid sports enthusiast.

Preeti is also involved in all CSR activities of ASM Technologies, such as Dr. S Srikantan Memorial Award - SUSIEC in association with IETE, Techlabike Programme - Agastya International Foundation, and Dr. R.P. Shenoy award for Excellence in Science - Kendriya Vidyalaya, DRDO Complex. She leads the OSAAT Educational Charitable Trust and Sri Sathya Sai Sarla Memorial Hospital as the CSR initiative of ASM Technologies.

## **CONNECT WITH US**



Website: www.asmltd.com

#### **Social Media:**

LinkedIn: linkedin.com/company/asm-technologies Twitter: https://twitter.com/ASMTechLtd

#### **Investor Section:**

https://www.asmltd.com/investor-relationships

Career Section: https://www.asmltd.com/careers

#### **Corporate Social Responsibility:**

https://www.asmltd.com/corporate-social-responsibility

**News & Events:** https://www.asmltd.com/news-events



# **INDUSTRIES**

# **Hi Tech Equipment/ Semiconductor**




**INDUSTRIES** 

**Transportation** 



## **LETTER FROM MD, FORMS & GEARS**





#### DEAR FELLOW SHAREHOLDER,

This year marks the 51st year of Forms & Gears - An ASM Technologies Limited Company. For over five decades Forms and Gears has been a pioneer in designing and manufacturing complex, large and high precision fixtures for the world's leading auto and machine tool manufacturers, in 9 countries across the globe. This year we did a number of technically challenging projects.

Significant investment has been made in infrastructure and product qualification which we believe will result in volume production in the medium term.

#### **International Recognition**

We received an award for "Spectacular Support" from a US based company that is the world leader in commercial duty automatic transmissions and hybrid propulsion systems. The award was in recognition of outstanding technical support and on time execution of a large project for Off Highway Gear boxes. The award was presented to us by the India Managing Director in the presence of the Executive Director and Vice President of the US parent company. Forms and Gears has also been approved for supplies of similar large high precision fixtures to their plants in the US and globally.

#### **Large Project Executed for An Indo-Japanese Tractor Manufacturer**

We successfully executed a large project at one of India's leading engineering conglomerates operating in the sectors of agri-machinery, construction & material handling equipment, railway equipment and auto components. With over 1 million tractors in the fields in India, 16,000 construction and material handling equipment and 5 million auto-components manufactured till date, this Indo-Japanese joint venture is bringing out a slew of new products which is expected to be released this financial year. We are working with them currently in the initial stages of this upcoming project also.

#### 10 Meter Fixtures For A Concrete Pump Manufacturing MNC

We designed, manufactured and successfully executed a project for a European company that is the world's second largest manufacturer of concrete pumps. The project involved a series fixtures that were designed to accommodate multiple large size components ranging from 4 to 10 meters long.

#### **Imtex 2023**

In January 2023, we participated at Imtex 2023 the flagship metal cutting exhibition of the Indian Machine Tool Manufacturers' Association held at Bengaluru. The event attracted visitors from a wide spectrum of manufacturing and ancillary industries including key decision and policy makers as well as industry leaders.

During the exhibition we met and appointed dealers pan India and we now have a dealer network in Gurgram, Ludhiana, Ahmedabad, Pune, Hyderabad, Belgaum and Coimbatore.

#### **Electronics Sector**

We are in the process of executing an important project supplying press tools to make laptop covers for MNC- We have supplied a large quantity of Assembly fixtures for capacitor assemblies for one of the world's largest electronics contract manufacturer. For a multinational that is the market leader in smart phone chargers, and power supplies for other electronic devices, we have designed and manufactured a series of fixtures for transformer winding, pcb soldering, capacitor assembly etc for their charging devices. The EMS industry in India has witnessed robust growth, driven by several factors such as increasing domestic and global demand for electronic products, government initiatives like "Make in India", "Digital India", PLI schemes, etc to promote domestic manufacturing and to help foster a favourable investment climate. This growth has resulted in a larger market size and increased opportunities for EMS companies.

#### Unit - 3

As part of our strategy to diversify into the electronics sector we have set up our 3rd Unit at the Industrial Estate in Guindy in Chennai housing a whole range of Japanese machining centres, CNC Wire EDM and other world class tool room machines. The plant is equipped with temperature controlled inspection facilities equipped with state of the art CMMs and other inspection equipment.

#### ISO 2700 - Cybersecurity

We have successfully gone through Stage 1 auditing conducted by M/S TUV SUD, and Stage 2 final certification audit is planned by end June 2023 for

renewal of our certification for Quality management system (QMS) ISO 9001-2015 and for Information security management system (ISMS) ISO 27001- 2013

#### **Field Support**

We currently supporting various global equipment manufacturers at their location in India, Brazil and Vietnam. We support System Integrators with line bring up support, commissioning, servicing, trouble shooting, periodic maintenance, retrofit updates, debugging, supplying them with assembly kits, testing, trial runs and generating all related technical documentation and reports.

The range of equipment we handle include Air Ingress Testing, Laser welding, Vision based inspection, UV Curing, Wrapping, Packaging, Laser Etching/ Printing, Soldering, Label Pasting & Pressing and Test Fixtures.


#### - Reji Varghese

## **CSR BENEFICIARIES**











#### Dr. S Srikantan Memorial Award - SUSIEC, IETE

The Institution of Electronics & Telecommunication Engineers (IETE) Bangalore Centre has been organising Summer School in Electronics & Computers (SUSIEC) over the last three decades for 8th, 9th and 10th standard students, during their summer vacations with a motto of "catch them young" and motivate them to choose the fascinating field of Electronics and Telecommunication as their chosen profession/career.

SUSIEC- Starting from the year 2017- 2018, ASM as part of CSR decided to sponsor part of the course fee & equipments and the prizes and awards for SUSIEC as "Dr. S Srikantan Memorial Award/s" instituted in memory of its former Chairman Late Dr. S Srikantan.

Dr. Kailasavadivoo Sivan (Chairman, ISRO Satellite Centre, Bangalore / Secretary Dept of Space, Govt of India), Padma Sri Dr. Mylswamy Annadurai (Director, ISRO Satellite Centre, Bangalore), Dr. Ajit T Kalghatgi (Former Director (R&D) Bharat Electronics Ltd., Bangalore), Dr. K D Nayak (Former Director General, DRDO), Dr. MVKV Prasad (Director of Aeronautical Development Establishment, Bangalore) and Prof. B. S. Sonde (Former Vice Chancellor, Goa University & Former IETE President, Bangalore), G R Ravi CGM, BSNL have been the chief guests of the previous Dr. S. Srikantan Memorial Awards.

#### **Sri Sathya Sai Sarla Memorial Hospital**

Sri Sathya Sai Baba always propounded that children are the future of the society, the nation and the world, and therefore every child born on earth is entitled to three fundamental rights absolutely free: the right to nutrition, the right to education, and the right to good health. These three rights are fundamental to every child born in any country to any race, religion, caste, creed, it does not matter. They are the seeds that are to be sown in order to have the harvest tomorrow. Therefore, it is a responsibility of the society to collectively look after its future, which are the children. This is the premise behind all the services at the Sri Sathya Sai Sarla Memorial Hospital being offered totally FREE of any charges.

Sadguru Sri Madhusudhan Sai, "Identifying the gaps in societal needs and addressing it in a holistic and sustainable way to have a lasting impact, is our approach to service in all our institutions. This is why our endeavours are focussed in the remote rural parts of India bringing care to the very doorsteps of the needy, without any discrimination whatsoever."

ASM Technologies as a part of the CSR initiative has contributed towards the purchasing of medical equipment for the hospital in effort to bring relief and the right to High Quality Free Medical Care for One and All.











## **CSR BENEFICIARIES**





# **OSAAT Educational Charitable Trust**

ASM Technologies in association with OSAAT Educational Charitable Trust is building a Classroom & Laboratory along with benches & desks at Government DVG Higher Primary School, Mulbagal town, Kolar district, Karnataka, India as to honour, preserve and cherish the memory of Shri D V Gundappa (DVG), the doyen of modern Kannada literature.

# Dr. R.P. Shenoy award for Excellence in Science - Kendriya Vidyalaya, DRDO

ASM Technologies Ltd. instituted the 'Dr. R. P. Shenoy award for Excellence in Science' in memory of its former Director, Late Dr. R. P. Shenoy, a Distinguished Scientist of Defence Research & Development Organization (DRDO) of the Government of India.

The award is extended to 8th and 9th grade students of Kendriya Vidyalaya, DRDO, Bangalore, who have secured A1 Grade in Science.





## **HIGHLIGHTS OF THE YEAR**



ASM Technologies Ltd announces the **Inauguration of a new development center** at Pune, Maharashtra.

ASM Technologies Ltd at CAEV EXPO 2023 on 13th- 14th April 2023 at Karnataka Trade Promotion Organisation





An Insightful session on "Collaborative Opportunities in Engineering" at the South India VDMA Members Meet.

ASM Technologies Ltd at **IMTEX** on 19<sup>th</sup> - 25<sup>th</sup> at Bangalore International Exchibition Centre (BIEC), Bangalore India.



## **HIGHLIGHTS OF THE YEAR**



We are pleased to inform that **Priya Dharshini** Perumal Gounder of our organization earned gold in the shot put at SBKF International Games 2022.

ASM Technologies Ltd had ASM Technologies **Cricket League** conducted at St. John's Cricket Ground, Bangalore.





## Women's Day celebration,

Ms. Vaishali Deepak, Actress, Director, Assistant and Yoga Teacher graced the occasion as the chief guest.

Celebration of **Ayudha Pooja** at ASM Technologies Ltd



# **HIGHLIGHTS OF THE YEAR**



Celebration of **Eid al-Fitr** at ASM Technologies Ltd

Celebration of **Christmas** at ASM Technologies Ltd



## **SNIPPETS:**













# **Celebrations at ASM:**



## **Boards' Report**

To the Boards' Members.

We are pleased to present the  $31^{\rm st}$  Annual Report together with the Audited Accounts of your Company for the year ended  $31 {\rm st}$  March 2023

1. Financial Results (Rs. In Mn.)

	2022-2023	2021-2022
Income from Software services and Products	1391.50	1410.71
Other operating income	104.85	61.42
Expenses		
Employee benefits expense	865.97	936.78
Finance Costs		31.35
Depreciation	22.96	18.08
Other expenses	349.34	300.61
Profit/(Loss) before tax	219.50	185.31
Current Tax	59.63	54.93
Deferred Tax Income/expense	4.78	(8.42)
Excess provision of earlier years	-	7.03
Profit/(Loss)for the year		131.77
Other Comprehensive Income		
A (i) Items that will not be reclassified to profit or loss Remeasurement of defined benefit plans	1.81	2.34
(ii) Income tax relating to items that will not be reclassified to profit or Deferred tax on remeasurement of defined benefit plans	loss (0.46)	(0.59)
B (i) Items that will be reclassified to profit or loss Changes in fair value of investments in equity instruments	4.93	26.39
(ii) Income tax relating to items that will be reclassified to profit or loss Deferred tax on changes in fair value of investments in equity instru		(6.64)
Total comprehensive income for the year	160.13	153.27

#### 2. Results of Operation

ASM along with its subsidiaries provide world class consulting and product development services in the areas of Engineering Services, and Deign led manufacturing with successful Offshore Development with Support Centers in India and Overseas for its global clientele.

During the financial year, the Company explored new growth opportunities and performed significantly well in both the domestic as well as international markets. The performance reflects ASM's journey to reposition itself as a unique technology solutions provider that is committed to develop an emerging breed of platforms, thus enabling its customers to gain competitive advantage through the Company's future ready digital transformation initiatives.

On the standalone front your company registered a total revenue of Rs.1391.50 Mn for the year ended 31st March 2023.

Domestic sales was Rs. 577.63 Mn while Export sales was Rs. 813.87Mn. EBIDTA was at Rs.281.04 Mn and Net profit after tax was Rs.155.09 Mn.

The Consolidated total revenue for the year ended 31st March 2023 was Rs.2204.08 Mn. EBIDTA was at Rs. 273.37 Mn and Net Profit after tax at Rs. 71.45 Mn.

#### 3. Dividend/ Transfer to reserves

During the year 2022-23 the company declared an Interim dividend of Rs. 1.00/- on 6th August, 2022 and 2nd Interim dividend of Rs. 1.00/- on 9th November, 2022 followed by 3rd Interim dividend of Rs.1.00/- on 8th February 2023. In keeping with the Dividend policy your Directors are pleased to recommend for approval of the members a final dividend of Rs.4.00/- per equity share of Rs 10/-each for the financial year 2022-2023. The dividend amount paid/payable if approved by shareholders will be Rs. 56.65 Mn. including partly paid up shares for the year.

The dividend payout for the year under review has been formulated in accordance with the Company's policy to pay sustainable dividend linked to long term growth objectives of the company to be met by internal cash accruals and the shareholders' aspirations.

Your Company has not transferred any amount to reserve for the Financial Year ended 31st March, 2023.

The company has 1,10,00,000 issued and listed equity shares of face value of Rs. 10 each out of which 10,00,000 equity shares are partly paid up as on 31st March 2023.

#### 4. Subsidiary Companies

The consolidated Accounts of your Company and its subsidiaries viz., ASM Digital Technologies Pte Ltd (Formely known as Advanced Synergic Pte Ltd), Singapore, ASM Digital Technologies Ics (Formely known as Pinnacle Talent Inc), USA, ASM Technologies KK, Japan, RV Forms & Gears LLP,ASM Digital Engineering Pvt Ltd. and ASM HHV Engineering Pvt Ltd duly audited, are presented as part of this Report in accordance with Indian Accounting Standards (IndAs) and the Listing Regulations with the Stock Exchange, wherever applicable. The statement pursuant to the provisions to Section 129(3) of the Companies Act 2013, containing salient features of the financial statement of the Company's Subsidiaries in FormAOC1 is given in Annexure –II. The Accounts of the Subsidiaries audited for the purpose of consolidation shall be placed on your Company's website and made available for inspection by any Shareholder at the Company's Registered Office and at the respective registered offices of the Subsidiary companies. Copies can be made available on request, to the shareholders of the Company.

Your Company has formulated and adopted a "Policy for determining Material Subsidiaries" so that your company could identify such subsidiaries and formulate governance framework for them. The Policy for determining 'material' subsidiaries is posted on Company's website: https://www.asmltd.com/policy-disclosures

#### 5. Future Outlook

This has been provided in letter to the shareholders

#### 6. Management Discussion and Analysis Report

Management Discussion and Analysis Report as required under Regulation 34 of SEBI (Listing Obligations and Disclosure Requirements ) Regulations 2015, is disclosed separately in the Annual Report.

#### 7. Board Meetings

During the year under review the Board of Directors held 4 meetings, on 30.05.2022, 06.08.2022, 09.11.2022 and 08.02.2023 The maximum interval between two meetings did not exceed 120 days.

#### 8. Directors and Key Managerial Personnel

As per the provision of companies Act 2013 Mr. Ramesh Radhakrishnan (DIN 02608916) Director, retires by rotation and being eligible, offers himself for re-appointment at the ensuing Annual General Meeting (AGM). The Board recommends his appointment for consideration of members of the Company. Brief profile

of Mr. Ramesh Radhakrishan is given in the notes to the Notice of the ensuing AGM.

#### 9. Disclosure on compliance with Secretarial Standards

Directors confirm that the Secretarial Standards issued by the Institute of Company Secretaries of India, have been complied with.

#### 10. Independent Directors

Your Company has laid down procedures to be followed for familiarizing the Independent Directors with your Company, their roles, rights, responsibilities in your Company and to impart the required information and training to enable them contribute significantly to your Company. All the Independent Directors of the Company have given declarations that they meet the criteria of independence as laid down under section 149(6) of the Act and Regulation 16(1)(b) of Listing Regulations. The Independent Directors have also confirmed that they have complied with the Company's Code of Conduct. All the Independent Directors of the Company have given declarations that they meet the criteria of independence as laid down under section 149(6) of the Act and Regulation 16(1)(b) of Listing Regulations.

#### 11. Director's Responsibility Statement

Pursuant to the provisions of Section 134 (5)of the Companies Act 2013, the Directors hereby confirm that:

- a) in the preparation of the annual financial statements for the year ended 31st March 2023 the applicable accounting standards has been followed along with proper explanation relating to material departures:
- b) the Directors have selected such accounting policies and applied them consistently and made judgments and estimates that are reasonable and prudent so as to give a true and fair view of the state of affairs of the company at the end of the financial year and of the profit or loss of the company for that period;
- c) the Directors have taken proper and sufficient care for the maintenance of adequate accounting records in accordance with the provisions of the Act for safeguarding the assets of the company and for preventing and detecting fraud and other irregularities;
- d) the Directors have prepared annual accounts of the company on a going concern basis.
- e) the Directors have laid down internal financial controls to be followed by the Company and that such internal financial controls are adequate and were operating effectively.
- f) The Directors have devised proper systems to ensure compliance with the provisions of all applicable laws and that such systems were adequate and operating effectively.

# 12. Significant and material orders passed by the regulators or courts and Material Changes and commitments affecting the financial position of the company.

There are no significant material orders passed by the Regulators/Courts which would impact the going concern status of the company and its future operations. There are no material changes and commitments, if any, affecting the financial position of the company which occurred between the end the financial year of the company to which the financial statements relate and the date of this report.

#### 13. Audit Committee

The Audit committee met four times during the financial year under review and all its recommendations were accepted by the Board.

Your Company has established the Vigil Mechanism, an Ombuds process which is a channel for receiving and redressing of employees complaints. This mechanism covers questionable financial or accounting matters and reporting fraudulent financial information to the shareholders, the government or any other legal authority. This meets the requirement under Section 177(9) and(10) of the Companies Act, 2013 and Regulation 22 of SEBI (Listing Obligations and Disclosure Requirements) Regulations, 2015.

# 14. Nomination and Remuneration Committee and Stakeholders Relationship and Share Transfer Committee

The Nomination and Remuneration Committee has framed a policy for selection and appointment of Directors including determining qualifications of Independent Director, Key Managerial Personnel, Senior Management Personnel and their remuneration as part of its charter and other matters provided under Section 178(3) of the Companies Act, 2013. A copy of the policy forms part of this report vide **Annexure-I.** The Nomination and Remuneration Committee of a company has been obligated under Section 178 of the Act to formulate a policy for recommending to the Board of directors of the company forsetting the criteria based on which the performance of every Director including the performance of the Board as a whole shall be assessed by the Board of Directors of the Company.

#### 15. Familiarisation Programme

The Company has put in place an induction and familiarisation programme for all its Directors including the Independent Directors. The familiarisation programme for Independent Directors in terms of provisions of Regulation 46(2)(i) of Listing Regulations, is uploaded on the website of the Company.-https://www.asmltd.com/policy-disclosures

#### 16. Secretarial Audit

Pursuant to the provisions of Section 204 of the Companies Act, 2013 and The Companies (Appointment and Remuneration of Managerial Personnel) Rules, 2014, the Company has appointed BMP & Co., LLP, Company Secretaries, to undertake the Secretarial Audit of the Company. The Report of the Secretarial Audit in Form MR3 for the financial year ended March 31,2023 is annexed as **Annexure - III** to the Report. There are qualifications, reservations or adverse marks made by Secretarial Auditor in the Report. It was an inadvertent delay. Details is provided in MR3 Report.

#### 17. Auditor's Report

There are no qualifications, reservations or adverse remarks made by M/s B K Ramadhyani & Co, LLP, Chartered Accountants Statutory Auditors, in their report for the financial Year ended 31st March, 2023. The Statutory Auditors havenot reported any incident of fraud under Section 143(12) of the Act and the rules made thereunder to the Audit Committee of the company in the year under review.

#### 18. Conservation of energy, technology absorption and Foreign Exchange Outgo

The company's operations involve low energy consumption. However the efforts to conserve and optimize the use of energy through improved operational method and other means will continue.

The company has not imported any technology. Foreign exchange earnings and outgo

During the financial year under review 58.49% of the revenue came from export of software services resulting in a foreign exchange inflow of Rs.813.87Mn and the foreign exchange outgo on account of overseas salaries, traveling etc was Rs. 109.42 Mn.

#### 19. Public Deposits

Your Company has not accepted any deposits from the public during the financial year under review.

# 20. Disclosures as required under Section 22 of Sexual Harassment of Women at Workplace (Prevention, Prohibition and Redressal) Act, 2013

Your Company has in place a Prevention of Sexual Harassment (POSH) Policy in line with the requirements of Sexual harassment of Women at Workplace (Prevention, Prohibition and Redressal) Act 2013. Your Company has through the Policy constituted a committee and has established a grievance procedure for protection against victimization. Your Company is committed to provide a healthy environment to all employees conducive to work without the fear of prejudice and gender bias. During the year under review,

there were no cases filed pursuant to the said Act.

Number of complaint filed during the financial year 2022-23	Nil
umber of complaint disposed off during the financial year 2022-23	Nil
Number of complaint pending as end of the financial year	Nil

#### 21. Details of Adequacy of Internal Financial Controls

Your Company has deployed adequate Internal Control Systems in place to ensure a smooth functioning of its business. The processes and systems are reviewed constantly and improved upon to meet the changing business environment. The Control Systems provide a reasonable assurance of recording the transactions of its operations in all material aspects and of providing protection against misuse or loss of Company's assets. The Internal auditors periodically review the internal control systems, policies and procedures for their adequacy, effectiveness and continuous operation for addressing risk management and mitigation strategies.

#### 22. Particulars of Loans, guarantees or investments

During the Financial Year under review, your Company had given Corporate Guarantee to its subsidiary, RV Forms & Gears LLP and ASM Digital Engineering Pvt Limited and loan to RV forms and Gears LLP at prevailing bank lending rate for meeting its working capital requirements. Thebalance outstanding as on 31st March, 2023 is Rs 329.21Mn.

#### 23. Risk Management Policy

The Risk management Policy of your company continuously evaluates the various risks surrounding business and seeks to review and upgrade its risk management process. To further the endeavour your Board constantly formulates strategies directed at mitigating these risks which get implemented at the Executive Management level and a regular update is provided to the Board.

#### 24. Credit rating of securities:

- (a) credit rating obtained in respect of various securities: NA
- (b) name of the credit rating agency; NA
- (c) date on which the credit rating was obtained: NA
- (d) revision in the credit rating: NA
- (e) reasons provided by the rating agency for a downward revision, if any: NA

#### 25. Corporate Social Responsibility Policy (CSR)

Your company has formulated CSR policy which is posted on the website at https://www.asmltd.com/policy-disclosures. In pursuance to the provisions of Section 135 and Schedule VII of the Companies Act, 2013 the company constituted a CSR Committee of the Board to (a) formulate and recommend a CSR policy (b) recommend the amount of expenditure to be incurred on the CSR activities and (c) monitor implementation of the CSR policy from time to time. The terms of reference of the CSR committee are in accordance with Section 135 of the Companies Act 2013. The Annual Report on CSR in the prescribed format is enclosed to this Report as Annexure-IV.

#### 26. Related Party Transactions

The company has in place formulated a Policy on materiality of Related Party transactions for dealing with such transactions in line with the requirements of the Listing Regulations with the Stock Exchange. The policy on related party transactions is available on the Company's website at -https://www.asmltd.com/policy-disclosures.

Particulars of contracts or Arrangements with related parties referred to in Section 188(1) of the Companies Act 2013 in the format specified as Form AOC2 forms part of this Report as **Annexure-V** 

#### 27. Board Evaluation

Pursuant to the provisions of the Companies Act, 2013 and the Listing Regulations, the Board is required

to monitor andreview the Board evaluation framework. In line with the Corporate Governance Guidelines, Annual PerformanceEvaluation is conducted for all Board Members as well as the working of the Board and its Committees. The Board works with the Nomination and Remuneration committee to lay down the evaluation criteria for the performance of executive/nonexecutive/independent directors through a peer evaluation, excluding the director being evaluated through a Board effectiveness survey. The questionnaire of the survey forms an integral part of reviewing the functioning and effectiveness of the Board and for identifying possible paths for improvement. Each Board member is required to evaluate the effectiveness of the Board and its committees on various parameters and feed back on each Director is part of the survey. The outcome of the Board evaluation for the financial year 2022-23 was discussed by the Board at their meeting held on 8th February 2023.

#### 28. Remuneration to Director and Employees

Details/Disclosures of ratio of remuneration to each Director to median employee's remuneration as required pursuant to Section 197(12) of the Companies Act 2013 read with Rule 5(1) of the Companies (Appointment and Remuneration of Managerial Personnel) Rules, 2014 and details of remuneration paid to Employees vide Rule 5(2) of the Companies (Appointment and Remuneration of Managerial Personnel) Rules, 2014 is given as **Annexure-VI** 

#### 29. Corporate Governance Report

Your Company has taken adequate steps to adhere to all the stipulations as laid down in Pursuant to Schedule V (C) of SEBI (Listing Obligations and Disclosure Requirements) Regulations 2015. As required, a Report on Corporate Governance isprovided elsewhere in this Annual Report along with Auditor's Certificate on compliance thereof.

#### 30. Auditors

M/s. B K Ramadhyani & Co. LLP, Chartered Accountants, were re-appointed as Statutory Auditors of the Company at the 30th Annual General Meeting ('AGM') held on July 16, 2022 for a period of 5 years, up to the conclusion of 35th AGM. M/s. B K Ramadhyani & Co. LLP have given their consent for their re-appointment as Statutory Auditors of the Company and has issued certificate confirming that their reappointment, if made, will be within the limits prescribed under the provisions of Section 139 of the Companies Act, 2013 ('the Act') and the rules made thereunder. M/s. B K Ramadhyani & Co. LLP have confirmed that they are eligible for the proposed appointment under the Act, the Chartered Accountants Act, 1949 and the rules or regulations made thereunder. As confirmed to Audit Committee and stated in their report on financial statements, the Auditors have reported their independence from the Company and its subsidiary according to the Code of Ethics issued by the Institute of Chartered Accountants of India ('ICAI') and the ethical requirements relevant to audit. Based on the recommendations of the Audit Committee and the Board of Directors, it is hereby proposed to re-appoint M/s. B K Ramadhyani & Co. LLP, Chartered Accountants, having registration No.0028785/S200021, as the Statutory Auditors of the Company for the second and final term of five consecutive years, who shall hold office from the conclusion of this 30th AGM till the conclusion of the 35th AGM of the Company. The requirement for the annual ratification of auditors' appointment at the AGM has been omitted as per Companies (Amendment) Act 2017 notification on May 7 2018.

Total fees for all services paid by the Company and its subsidiaries, on a consolidated basis, to the statutory auditor and allentities in the network firm/network entity of which the statutory auditor is a part is given below:

Rs. in Mn.

Payment to Statutory Auditors	FY 2022-23
Audit Fees	1.57
Others Service	0.00
Reimbursement of expenses	0.09
Total	1.66

#### 1. Acknowledgments

Your Directors take this opportunity to express their gratitude to -

Our esteemed customers, shareholders, vendors, business partners, advisors and consultants for their unstinted support. The contribution made by our employees at all levels. Our consistent growth was made possible by their solidarity, cooperation and support.

- State Bank of India, (India), HSBC Bank Ltd (India), Axis Bank Ltd., (India), Indian Bank, (Singapore), HSBC Bank, (USA), Premier Bank (USA), State Bank of India (UK), State Bank of India (Japan) and Rakuten Bank (Japan) for their support and guidance.
- Customs, Reserve Bank of India, Software Technology Parks (STPI) and NASSCOM, Central & State Governments, Software Technology Park (STPI) and NASSCOM for their continued support.

For and on behalf of the Board of Directors **ASM Technologies Ltd.** 

Place : Bangalore M. R. Vikram Rabindra Srikantan
Date : 30.05.2023 Chairman Managing Director

#### ANNEXURE – I

#### 1. Introduction

The Nomination & Remuneration Policy ("Policy") of ASM Technologies Limited ("ASM" or "Company") is formulated under the Companies Act, 2013 ("Act") rules made thereunder and the SEBI (Listing Obligations and Disclosure Requirements) Regulations, 2015 as amended ("Listing Regulations") and other applicable laws (hereinafter referred to as "Relevant laws")

#### 2. Definitions

"Board of Directors" or "Board", in relation to a company, means the collective body of the Directors of the company

"Committee" means Nomination and Remuneration Committee of the Company as constituted or reconstituted by the Board, in accordance with the Act and applicable Listing Regulation.

"Company" means ASM Technologies Limited

"Independent Director" means a Director referred to in Section 149(6) of the Companies Act, 2013 and rules made thereunder and Regulations of the Listing Regulation, and amendments thereto.

#### "Key Managerial Personnel (KMP)" means -

- i) the Managing Director or Chief Executive Officer or manager
- ii) the Company Secretary
- iii) the Whole-Time Director
- iv) the Chief Financial Officer
- v) such other officer, not more than one level below the directors who is in whole-time employment, designated as key managerial personnel by the Board; and
- vi) Any other person as defined under the Act from time to time

"Policy" means Nomination and remuneration & Board Diversity policy of the Company.

"Senior Management" shall mean the officers and personnel of the listed entity who are members of its core management team, excluding the Board of Directors, and shall also comprise all the members of the management one level below the Chief Executive Officer or Managing Director or Whole Time Director or Manager (including Chief Executive Officer and Manager, in case they are not part of the Board of Directors) and shall specifically include the functional heads, by whatever name called and the Company Secretary and the Chief Financial Officer.

Unless the context otherwise requires, words and expressions used in this Policy and not defined herein but defined in the Act and Listing Regulations as may be amended from time to time shall have the meaning respectively assigned to them therein.

#### 3. Purpose and Objective

The objectives and purpose of this Policy are:

- To formulate the criteria for determining qualifications, competencies, positive attributes, and independence for appointment of a director (Whole-Time/ Non-Executive/ Independent) of the Company ("Director"); and
- To recommend policy relating to the remuneration of the Directors, KMP and Senior Management to the Board of Directors of the Company ("Board").

This includes reviewing and approving corporate goals and objectives relevant to the compensation of the Whole-Time Directors, evaluating their performance in light of those goals and objectives and either as a committee or together with the other independent Directors (as directed by the Board), determine and approve Whole-Time Directors' compensation based on this evaluation; making recommendations to the Board with respect to KMP and Senior Management compensation and recommending incentive-compensation and equity-based plans that are subject to approval of the Board.

#### 4. Constitution of the Nomination and Remuneration Committee

The Board has the power to constitute / reconstitute the Committee from time to time in order to make it consistent with Company's policies and applicable statutory requirements.

The Committee shall consist of such number of directors as specified by the relevant applicable laws. The Membership of the Committee shall be disclosed in the Annual Report.

#### 5. Key objectives and the role of the Nomination and Remuneration Committee:

The Nomination and Remuneration Committee shall be responsible for the following:

1. Formulation of the criteria for determining qualifications, positive attributes and independence of a director and recommend to the Board a policy relating to the remuneration of the directors, managerial personnel and other employees.

For every appointment of an independent director, the Nomination and Remuneration Committee shall evaluate the balance of skills, knowledge and experience on the Board and on the basis of such evaluation, prepare a description of the role and capabilities required of an independent director. The person recommended to the Board for appointment as an independent director shall have the capabilities identified in such description. For the purpose of identifying suitable candidates, the Committee may:

- a. use the services of an external agencies, if required;
- b. consider candidates from a wide range of backgrounds, having due regard to diversity; and
- c. consider the time commitments of the candidates
- 2. The Nomination and Remuneration Committee, while formulating the above policy, should ensure that
  - I. The level and composition of remuneration be reasonable and sufficient to attract, retain and motivate directors of the quality required to run the Company successfully.
  - II. relationship of remuneration to performance is clear and meets appropriate performance benchmarks; and
  - III. remuneration to directors, managerial personnel and senior management involves a balance between fixed and incentive pay reflecting short- and long-term performance objectives appropriate to the working of the Company and its goals.
- 3. Formulation of criteria for evaluation of independent directors and the Board.
- 4. Devising a policy on Board diversity.
- 5. Analysing, monitoring and reviewing various human resource and compensation matters.
- Determining the Company's policy on specific remuneration packages for executive directors including pension rights and any compensation payment, and determining remuneration packages of such directors.
- 7. Determine compensation levels payable to the senior management personnel and other staff (as deemed necessary), which shall be market-related, usually consisting of a fixed and variable component.

- 8. Reviewing and approving compensation strategy from time to time in the context of the then current Indian market in accordance with applicable laws.
- 9. Identifying persons who are qualified to become directors and who may be appointed in senior management in accordance with the criteria laid down, and recommend to the Board their appointment and removal and shall carry out evaluation of every director's performance (including independent director).
- 10. Whether to extend or continue the term of appointment of the independent director, on the basis of the report of performance evaluation of directors; and
- 11. Carrying out any other functions required to be undertaken by the Nomination and Remuneration Committee under applicable law.
- 12. Perform such functions as are required to be performed by the Nomination and Remuneration Committee under the SEBI (Share Based Employee Benefits) Regulations, 2014, including the following:
  - a) administering the ESOP if any. (Plan);
  - b) determining the eligibility of employees to participate under the Plan;
  - c) granting options to eligible employees and determining the date of grant;
  - d) determining the number of options to be granted to an employee;
  - e) determining the exercise price under the Plan; and
  - f) construing and interpreting the Plan and any agreements defining the rights and obligations of the Company and eligible employees under the Plan, and prescribing, amending and/or rescinding rules and regulations relating to the administration of the Plan.
- 13. Whether to extend or continue the term of appointment of the independent director, on the basis of the report of performance evaluation of directors.

#### 6. Policy for Appointment and Removal of Directors, KMP and Senior Management

Appointment criteria and qualifications:

- a) The Committee shall identify and ascertain the integrity, qualification, expertise and experience of the person for appointment as Director, Managerial Personnel or at Senior Management level and recommend his / her appointment, as per Company's Policy.
- b) A person should possess adequate qualification, expertise and experience for the position he / she is considered for appointment. The Committee has authority to decide whether qualification, expertise and experience possessed by a person is sufficient / satisfactory for the position.
- c) The Company shall not appoint or continue the employment of any person as Whole-time Director or Managing Director who has attained the age of seventy years. Provided that the term of the person holding this position may be extended beyond the age of seventy years with the approval of shareholders by passing a special resolution.

#### Term / Tenure:

a) Managing Director / Whole-time Director

The Company shall appoint or re-appoint any person as its Executive Chairman, Managing Director or Executive Director for a term not exceeding five years at a time. No re-appointment shall be made earlier than one year before the expiry of term.

#### b) Non-Executive Director

Non-Executive Director's office is subject to retirement by rotation at the Annual General Meeting in the manner as specified under relevant laws.

#### c) Independent Director

An Independent Director shall hold office for a term up to five consecutive years on the Board of the Company subject to the relevant applicable laws. As per Regulation 25(2A) of SEBI (LODR) Regulations, the appointment, re-appointment or removal of an independent director of a listed entity, shall be subject to the approval of shareholders by way of a special resolution.

Provided that where a special resolution for the appointment of an independent director fails to get the requisite majority of votes but the votes cast in favour of the resolution exceed the votes cast against the resolution and the votes cast by the public shareholders in favour of the resolution exceed the votes cast against the resolution, then the appointment of such an independent director shall be deemed to have been made under sub-regulation (2A)

Provided further that an independent director appointed under the first proviso shall be removed only if the votes cast in favour of the resolution proposing the removal exceed the votes cast against the resolution and the votes cast by the public shareholders in favour of the resolution exceed the votes cast against the resolution.

No Independent Director shall hold office for more than two consecutive terms of up to maximum of 5 years each, but such Independent Director shall be eligible for appointment after expiry of three years of ceasing to become an Independent Director.

Provided that an Independent Director shall not, during the said period of three years, be appointed in or be associated with the Company in any other capacity, either directly or indirectly.

Independent Directors shall register themselves in the databank of Independent Directors in accordance with the provisions of Companies (Appointment and Qualification of Directors) Fifth Amendment Rules, 2019

Unless exempt, the Independent Directors shall pass the online proficiency self-assessment test as per the provisions of the Companies (Appointment and Qualification of Directors) Fifth Amendment Rules, 2019

#### Evaluation:

The Committee shall carry out evaluation of performance of every Director, managerial personnel and Senior Management Personnel yearly or at such intervals as may be considered necessary.

#### Removal:

The Committee may recommend with reasons recorded in writing, removal of a Director, Managerial Personnel or Senior Management Personnel subject to the provisions and compliance of the applicable relevant laws, and the policy of the Company.

#### Retirement:

The Director, Managerial Personnel and Senior Management Personnel shall retire as per the applicable provisions of the Act and the prevailing policy of the Company. The Board will have the discretion to retain the Director, Managerial Personnel and Senior Management Personnel in the same position / remuneration or otherwise even after attaining the retirement age, for the benefit of the Company.

#### 7. **Board Diversity:**

We recognize the need to provide standards for having a diversified Board with ability to base its decisions and help to improve the performance of the organization significantly and for leveraging on the differences within the expertise of the Board, offering a broad range of perspectives that are directly relevant to the business.

The Board shall consist of such optimum combination of Executive, Non-Executive and Independent Directors (including one Independent Woman Director) in accordance with requirements of the Companies Act, SEBI Listing Regulations and other statutory, regulatory and contractual obligations of the Company.

The Committee will lead the process for Board appointments and forward its recommendations to the Board. All Board appointments will be based on the skills, diverse experience, independence and knowledge, which the Board as a whole requires to be effective. The Committee shall address Board vacancies by actively considering candidates that bring a diversity of background and industry experience or related expertise. The candidates will be considered against objective criteria having due regard to the benefits of diversity on the Board.

Additionally, the Committee may consider appointment of experts from various specialized fields such as finance, law, information technology, corporate strategy, marketing, business development, international business, operations management or any other professional area, so as to bring diversified skill sets on Board or succeed any outgoing Director with the same expertise.

#### 8. Familiarisation Programme:

In accordance with the applicable relevant laws, the Committee shall familiarize the Independent Directors through various programs about the Company.

#### 9. Policy Relating to Remuneration for Directors, KMP and Senior Management

- 1) Remuneration to Managing Director / Whole-time Director / Executive Director:
  - a) The Remuneration/ Commission etc. to be paid to Managing Director / Whole -time Directors, etc. shall be governed as per provisions of the relevant laws or any other enactment for the time being in force and the approvals obtained from the Members of the Company.
  - b) The Nomination and Remuneration Committee shall make such recommendations to the Board of Directors, as it may consider appropriate with regard to remuneration to Managing Director / Whole-time Directors.
- 2) Remuneration to Non- Executive / Independent Director:
  - a) The Non-Executive / Independent Directors may receive sitting fees and such other remuneration as permissible under the provisions of relevant laws. The amount of sitting fees shall be such as may be recommended by the Nomination and Remuneration Committee and approved by the Board of Directors.
  - All the remuneration of the Non-Executive / Independent Directors (excluding remuneration for attending meetings as prescribed under Section 197 (5) of the Companies Act, 2013) including any commission shall be subject to ceiling/ limits as provided under Companies Act, 2013 and rules made thereunder or any other enactment for the time being in force. The amount of such remuneration shall be such as may be recommended by the Nomination and Remuneration Committee and approved by the Board of Directors or shareholders, as the case may be.
  - c) Any remuneration paid to Non-Executive / Independent Directors for services rendered which are of professional in nature shall not be considered as part of the remuneration for the purposes of clause (b) above if the following conditions are satisfied:
    - i) The Services are rendered by such Director in his capacity as the professional; and
    - ii) In the opinion of the Committee, the director possesses the requisite qualification for the practice of that profession.
  - d) The Committee of the Company, constituted for the purpose of administering the Employee Stock Option/ Purchase Schemes, shall determine the stock options and other share-based payments to be made to Directors.

- 3) Remuneration to Key Managerial Personnel and Senior Management:
  - a) The remuneration to Managerial Personnel and Senior Management shall consist of fixed pay and incentive pay, in compliance with the provisions of the Companies Act, 2013 and in accordance with the Company's Policy. The Company follows salary structure which includes Fixed Salary, Performance Linked Incentive and Retirals.
  - b) The Fixed pay Basic salary, Dearness Allowance and other allowances.
  - c) The Performance Linked Incentive pay shall be decided based on the balance between performance of the Company/Business and performance of the Managerial Personnel and Senior Management, to be decided annually or at such intervals as may be considered appropriate and as per the policy of the Company.
  - d) The Retirals include Provident Fund and Gratuity. The Committee of the Company, constituted for the purpose of administering the Employee Stock Option/Purchase Schemes, shall determine the stock options and other share based payments to be made to Managerial Personnel and Senior Management.

#### 4) Remuneration to other employees

The remuneration of all other employees may be determined by the Senior Management in consultation with the Human Resources department of the Company from time to time. The remuneration thus fixed shall be sufficient to retain talent and motivate the employees so as to ensure smooth and effective functioning of all the departments of the Company.

#### 10. Directors and Officers Liability Insurance Policy

The Board shall ensure the Directors and officers (D&O) insurance policy is in place in accordance with the applicable relevant laws based on the recommendation of the Committee.

#### 11. Implementation:

The Committee may issue guidelines, procedures, formats, reporting mechanism and manuals in supplement and for better implementation of this policy as considered appropriate. The Committee may Delegate any of its powers to one or more of its members

#### 12. Review and amendments:

Any subsequent amendment/modification in the Act or the Rules framed thereunder or the SEBI Listing Regulation and/or any other laws in this regard the statutes would prevail over the Policy and shall automatically apply to this Policy. The Board of Directors on recommendation of the Committee shall review the policy. However, the Board of Directors reserves its right to amend or modify the policy in whole or in part, at any time without assigning any reason whatsoever.

Note: This policy has been approved by the Board of Directors of the Company at their meeting held on 8th February 2023 and shall be effective from 1st April 2023.

#### ANNEXURE – II

Statement containing salient features of the financial statement of subsidiaries/associate companies / joint ventures (Pursuant to first provisio to sub-section(3) of Section 129 read with rule 5 of Companies (Accounts) Rules 2014-Form AOC-1)

Part "A": Subsidiaries Rs. in Mn

Sl.	Particulars	ASM Digital Technologies Pte Ltd (Formerly know n as Advanced Synergic Pte Ltd)	ASM Digital Technologies Inc (Formerly known as Pinnacle Talent Inc,)	ASM Technologies Itd KK (Japan)	ESR Associates Inc,	RV Forms & Gears LLP	ASM Digital Engineering Private Limited	ASM HHV Engineering Pvt Ltd
1	Reporting period for the subsidiary concerned, if different from the holding company1s reporting period	1st April 2022- 31st March 2023	1st April 2022- 31st March 2023	1st April 2022- 31st March 2023	1st April 2022- 31st March 2023	1st April 2022- 31st March 2023	1st April 2022- 31st March 2023	1st April 2022- 31st March 2023
2	Reporting Currency	SGD	USD	YEN	USD	INR	INR	INR
3	Exchange rate as on the last date of the relevant financial year in case of foreign Subsidiaries	61.83	82.15	0.62	82.15	1.00	1.00	1.00
4	Share Capital	34.52	10.41	0.64	8.22	23.11	40.00	7.00
5	Reserves & Surplus	(70.62)	(170.25)	(20.20)	(8.22)	2.34	85.47	(6.45)
6	Total Assets	21.56	60.38	1.79	-	561.70	359.45	1.26
7	Total Liabilities	57.66	220.22	21.35	-	536.25	233.98	0.71
8	Investments	-	-	-	-	-	-	-
9	Turnover	46.06	138.31	1.23	-	385.00	557.04	-
10	Profit/(Loss) before taxation	(0.60)	(11.76)	(5.76)	0.05	(114.43)	15.54	(5.64)
11	Provision for taxation	-	1.50	0.04	-	(34.08)	10.36	-
12	Profit/( Loss) after taxation	(0.60)	(13.26)	(5.80)	0.05	(80.25)	4.48	(5.64)
	% of shareholding	100%	100%	100%	100%	70%	100%	50%

#### **Notes:**

1. ESR Associates Inc is a wholly owned subsidiaries of ASM Digital Technologies Pte Ltd, the WOS of the company.

Proposed dividend from any subsidiary is "NIL"

Part "B": Associates and Joint Ventures

Statement pursuant to Section 129(3) of the Companies Act 2013 related to Associate Companies and Joint Ventures.

There are no associate companies and joint ventures during the current financial year.

For and on behalf of the Board of Directors **ASM Technologies Ltd.** 

Place : Bangalore M. R.Vikram Rabindra Srikantan
Date : 30.05.2023 Chairman Managing Director

# **Secretarial Audit Report**

# FORM No. MR-3 SECRETARIAL AUDIT REPORT

[Pursuant to Section 204(1) of the Companies Act, 2013 and Rule No.9 of the Companies (Appointment and Remuneration of Managerial Personnel) Rules, 2014]

#### FOR THE FINANCIAL YEAR ENDED 31st MARCH 2023

To, The Members, ASM Technologies Limited CIN: L85110KA1992PLC013421 80/2, Lausanne Court, Richmond Road, Bangalore - 560025

We have conducted the secretarial audit of the compliance of applicable statutory provisions and the adherence to good corporate practices by **ASM Technologies Limited** (hereinafter called the "Company"). The Secretarial Audit was conducted in a manner that provided us a reasonable basis for evaluating the corporate conducts/ statutory compliances and expressing our opinion thereon.

Based on our verification of the Company's books, papers, minute books, forms and returns filed and other records maintained by the Company and also the information provided by the Company, its officers, agents and authorized representatives during the conduct of secretarial audit, we hereby report that in our opinion, the Company has, during the audit period covering the financial year ended on 31st March, 2023 complied with the statutory provisions listed hereunder and also that the Company has proper Board-processes and compliance-mechanism in place to the extent, in the manner and subject to the reporting made hereinafter:

We have examined the books, papers, minute books, forms and returns filed and other records maintained by the Company for the financial year ended on 31st March, 2023 according to the provisions of:

- i. The Companies Act, 2013 ('the Act') and the Rules made thereunder and the relevant provisions of the Act;
- ii. The Securities Contracts (Regulation) Act, 1956 ('SCRA') and the Rules made thereunder;
- iii. The Depositories Act, 1996 and Securities and Exchange Board of India (Depositories and Participants) Regulations, 2018 and Byelaws framed thereunder;
- iv. Foreign Exchange Management Act, 1999 and the Rules and Regulations made thereunder to the extent of Foreign Direct Investment, Overseas Direct Investment and External Commercial Borrowings;
- v. The following Regulations and Guidelines prescribed under the Securities and Exchange Board of India Act, 1992 ('SEBI Act'):
  - **a.** The Securities and Exchange Board of India (Substantial Acquisition of Shares and Takeovers) Regulations, 2011;
  - **b.** The Securities and Exchange Board of India (Prohibition of Insider Trading) Regulations, 2015;
  - **c.** The Securities and Exchange Board of India (Issue of Capital and Disclosures Requirements) Regulations, 2018;
  - **d.** The Securities and Exchange Board of India (Share Benefits Employee Benefits and Sweat Equity) Regulations, 2021:- Not Applicable as the Company does not have Employee Stock Option Scheme for its employees;
  - e. The Securities and Exchange Board of India (Issue and Listing of Debt Securities) Regulations, 2008 and Securities and Exchange Board of India (Issue and Listing of Non-Convertible Securities) Regulations, 2021:- Not applicable as the Company has not issued any debt securities during the financial year under review;
  - f. The Securities and Exchange Board of India (Registrars to an Issue and Share Transfer Agents) Regulations, 1993 regarding the Companies Act and dealing with client:- Not applicable as the Company is not registered as Registrar to an Issue and Share Transfer Agent during the financial year under review;

- **g.** The Securities and Exchange Board of India (Delisting of Equity Shares) Regulations, 2021:- Not applicable as the Company has not delisted its equity shares from any stock exchange during the financial year under review; and
- **h.** The Securities and Exchange Board of India (Buyback of Securities) Regulations, 2018:- Not Applicable as the Company has not done any buyback of its securities during the financial year under review.
- vi. The following key / significant laws as specifically applicable to the Company: -
  - 1) The Special Economic Zone Act,2005;
  - 2) Information Technology Act, 2000 and the rules made thereunder;
  - 3) Policy relating to Software Technology Parks of India and its Regulations

We have also examined compliance with the applicable clauses/regulations of the following:

- (i) Secretarial Standards issued by The Institute of Company Secretaries of India (ICSI)
- (ii) The Securities and Exchange Board of India (Listing Obligations and Disclosure Requirements) Regulations, 2015 and the Listing Agreements entered into by the Company with BSE Limited;

During the period under review the Company has complied with the provisions of the Act, Rules, Regulations, Guidelines, Standards, etc. mentioned above except to the extent as mentioned below:

- 1. Non-Compliance of Regulation 23(9) of SEBI (LODR) Regulations 2015: During the FY 2022-23, the Company has made a delay of 38 days in disclosures of related party transactions in XBRL format as required under Regulation 23(9) of SEBI (Listing Obligations and Disclosure Requirements)
- 2. Non-Compliance of Regulation 3(5) & 3(6) SEBI (Prohibition of Insider Trading) Regulations, 2015. The company's structured digital database lacks sufficient internal controls and checks, such as time stamping and audit trails, to ensure the integrity and non-tampering of the database.

The Board of Directors of the Company is duly constituted with proper balance of Executive Directors, Non-Executive Directors and Independent Directors. The changes in the composition of the Board of Directors that took place during the period under review were carried out in compliance with the provisions of the Act.

Adequate notice is given to all Directors to schedule the Board Meetings, agenda and detailed notes on agenda, and a system exists for seeking and obtaining further information and clarifications on the agenda items before the meeting and for meaningful participation at the meeting.

Majority decision is carried through while the dissenting members' views, if any, are captured and recorded as part of the minutes.

We further report that based on review of compliance mechanism established by the Company and on the basis of the Compliance Certificate(s) issued by the Company Secretary and taken on record by the Board of Directors at their meeting(s), we are of the opinion that the management has adequate systems and processes commensurate with its size and operations, to monitor and ensure compliance with all applicable laws, rules, regulations and guidelines; and

As informed, the Company has responded to notices for demands, claims, penalties etc. levied by various statutory / regulatory authorities and initiated actions for corrective measures, wherever necessary.

There are no other specific events/actions in pursuance of the above referred laws, rules, regulations, guidelines etc., having a major bearing on the Company's affairs.

Note: This Report is to be read with our letter of even date which is annexed as Annexure A and Forms an integral part of this report.

Place: Bangalore Date: 30<sup>th</sup> May 2023

Peer Review Certificate No: 736/2020

For **BMP & Co. LLP**, Company Secretaries

Pramod S M

Designated Partner

Membership No.: F7834, CP No: 13784 **UDIN**: F007834E000429200

# ANNEXURE – A

To,

The Members, ASM Technologies Limited CIN: L85110KA1992PLC013421 80/2, Lausanne Court, Richmond Road, Bangalore - 560025

Our report of even date is to be read along with this letter.

- 1. Maintenance of Secretarial record is the responsibility of the management of the Company. Our responsibility is to express as opinion on these secretarial records based on our audit.
- 2. We have followed the audit practices and process as were appropriate to obtain reasonable assurance about the correctness of the contents of the Secretarial records. The verification was done on test basis to ensure that correct facts are reflected in secretarial records. We believe that the processes and practices, we followed provide a reasonable basis for our opinion.
- 3. We have not verified the correctness and appropriateness of financial records and Books of Accounts of the Company.
- 4. Wherever required, we have obtained the Management representation about the compliance of laws, rules and regulations and happening of events etc.
- 5. The compliance of the provisions of Corporate and other applicable laws, rules, regulations, standards is the responsibility of management. Our examination was limited to the verification of procedures on test basis.
- 6. The Secretarial Audit report is neither an assurance as to the future viability of the Company nor of the efficacy or effectiveness with which the management has conducted the affairs of the Company.
- 7. We further report that, based on the information provided by the Company, its officers, and authorised representatives during the conduct of the audit and also on the review of quarterly compliance report issued by the respective departmental heads / Company Secretary / Managing Director, taken on record by the Board of the Company, in our opinion adequate systems and process and control mechanism exist in the Company to monitor compliance with applicable general laws like labour laws & Environment laws and Data protection policy.
- 8. We further report that the Compliance by the Company of applicable Financial laws like Direct & Indirect tax laws has not been reviewed in this audit since the same has been subject to review by the statutory financial auditor and other designated professionals.

Place: Bangalore Date: 30<sup>th</sup> May 2023

Peer Review Certificate No: 736/2020

For **BMP & Co. LLP**, Company Secretaries

Pramod S M

Designated Partner

Membership No.: F7834, CP No: 13784

UDIN: F007834E000429200

# FORM NO. MR-3 SECRETARIAL AUDIT REPORT FOR THE FINANCIAL YEAR ENDED 31st MARCH 2023

[Pursuant to Section 204(1) of the Companies Act, 2013 and Rule No.9 of the Companies (Appointment and Remuneration of Managerial Personnel) Rules 2014]

To,

The Members,

#### ASM DIGITAL ENGINEERING PRIVATE LIMITED

CIN: U72900KA2006PTC049744 RMZ NXT, Campus IB, 1st Floor, Mahadevapura Unit 102, Sonnenahalli Village, K R Puram Hobl, Bangalore-560066

We have conducted the secretarial audit of the compliance of applicable statutory provisions and the adherence to good corporate practices by **ASM DIGITAL ENGINEERING PRIVATE LIMITED** (hereinafter called the "Company"). The Secretarial Audit was conducted in a manner that provided us a reasonable basis for evaluating the corporate conducts/statutory compliances and expressing our opinion thereon.

Based on our verification of the Company's books, papers, minute books, forms and returns filed and other records maintained by the Company and also the information provided by the Company, its officers, agents and authorized representatives during the conduct of secretarial audit, we hereby report that in our opinion, the Company has, during the audit period covering the financial year ended on 31st March, 2023, complied with the statutory provisions listed hereunder and also that the Company has proper Board-processes and compliance-mechanism in place to the extent, in the manner and subject to the reporting made hereinafter:

We have examined the books, papers, minute books, forms and returns filed and other records maintained by the Company for the financial year ended on 31st March 2023 according to the provisions of:

- i. The Companies Act, 2013 ('the Act') and the Rules made thereunder and the relevant provisions of the Act;
- ii. The Securities Contracts (Regulation) Act, 1956 ('SCRA') and the Rules made thereunder to the extent applicable to an unlisted Company which is a Material subsidiary of a listed Company;
- iii. The Depositories Act, 1996 and the Regulations and Bye-laws framed thereunder;
- iv. Foreign Exchange Management Act, 1999 and the Rules and Regulations made thereunder to the extent of Foreign Direct Investment, Overseas Direct Investment and External Commercial Borrowings;
- v. The Regulations and Guidelines prescribed under the Securities and Exchange Board of India Act, 1992 ('SEBI Act'):- to the extent applicable to an unlisted Company which is a Material subsidiary of a listed Company;
- vi. The Company has identified the following laws as specifically applicable to the Company:
  - 1) The Special Economic Zone Act, 2005
  - 2) Information Technology Act, 2000 and the rules made thereunder;
  - 3) Policy relating to Software Technology Parks of India and its Regulations

We have also examined compliance with the applicable clauses of the following:

i. Secretarial Standards issued by the Institute of Company Secretaries of India (ICSI)

- **ii.** The Securities and Exchange Board of India (Listing Obligations and Disclosure Requirements) Regulations, 2015: to the extent applicable to an unlisted Company which is a Material subsidiary of a listed Company;
- iii. SEBI (Prohibition of Insider Trading) Regulations, 2015:-

The Company being a 'material subsidiary' of ASM Technologies Limited ("ASM"), as defined in Regulation 16(1)(c) of the SEBI (Listing Obligations and Disclosure Requirements) Regulations, 2015, certain employees of the Company have been categorized as Designated Persons and are covered by ASM's Code of Conduct framed under the Securities and Exchange Board of India (Prohibition of Insider Trading) Regulations, 2015, of ASM.

During the period under review the Company has complied with the provisions of the Act, Rules, Regulations, Guidelines, Standards, etc. mentioned above.

We further report that: -

- The Board of Directors of the Company is duly constituted. The changes in the composition of the Board of
  Directors that took place during the period under review were carried out in compliance with the provisions
  of the Act.
- Adequate notice is given to all Directors to schedule the Board Meetings, agenda and detailed notes on agenda
  were sent in advance, and a system exists for seeking and obtaining further information and clarifications on
  the agenda items before the meeting and for meaningful participation at the meeting.
- Majority decision is carried through while the dissenting members' views, if any, are captured and recorded as part of the minutes.

We further report that based on review of compliance mechanism established by the Company and on the basis of the Compliance Certificate(s) issued by the Company Secretary and taken on record by the Board of Directors at their meeting(s), we are of the opinion that the management has adequate systems and processes commensurate with its size and operations, to monitor and ensure compliance with all applicable laws, rules, regulations and guidelines.

As informed, the Company has responded to notices for demands, claims, penalties etc. levied by various statutory / regulatory authorities and initiated actions for corrective measures, wherever necessary.

There are no other specific events/actions in pursuance of the above referred laws, rules, regulations, guidelines etc., having a major bearing on the Company's affairs.

**NOTE:** This report to be read with our letter of even date which is annexed as "Annexure A" and forms an integral part of this report.

Place: Bangalore Date: 30<sup>th</sup> May 2023

Peer Review Certificate No: 736/2020

For BMP & Co. LLP.

Company Secretaries Pramod S M Designated Partner

Membership No.: F7834, CP No.: 13784

**UDIN**: F007834E000430795

#### 'ANNEXURE A'

To,

The Members.

#### ASM DIGITAL ENGINEERING PRIVATE LIMITED

CIN: U72900KA2006PTC049744 RMZ NXT, Campus IB, 1st Floor, Mahadevapura Unit 102, Sonnenahalli Village, K R Puram Hobl, Bangalore-560066

Our report of even date is to be read along with this letter.

- 1. Maintenance of Secretarial record is the responsibility of the management of the Company. Our responsibility is to express as opinion on these secretarial records based on our audit.
- 2. We have followed the audit practices and process as were appropriate to obtain reasonable assurance about the correctness of the contents of the Secretarial records. The verification was done on test basis to ensure that correct facts are reflected in secretarial records. We believe that the processes and practices, we followed provide a reasonable basis for our opinion.
- 3. We have not verified the correctness and appropriateness of financial records and Books of Accounts of the Company.
- 4. Wherever required, we have obtained the Management representation about the compliance of laws, rules and regulations and happening of events etc.
- 5. The compliance of the provisions of Corporate and other applicable laws, Rules, Regulations, standards is the responsibility of management. Our examination was limited to the verification of procedures on test basis.
- 6. The Secretarial Audit report is neither an assurance as to the future viability of the Company nor of the efficacy or effectiveness with which the management has conducted the affairs of the Company.
- 7. We further report that, based on the information provided by the Company its officers, authorised representatives during the conduct of the audit and also on the review of quarterly compliance report by the respective departmental heads/Company Secretary/Managing Director taken on record by the Board of the Company, in our opinion adequate systems and process and control mechanism exist in the Company to monitor compliance with applicable general laws like labour laws & Environment laws and Data protection policy.
- 8. We further report that the Compliance by the Company of applicable financial laws like Direct & Indirect tax laws has not been reviewed in this audit since the same has been subject to review by the statutory financial audit and other designated professionals.

Place: Bangalore Date: 30<sup>th</sup> May, 2023

Peer Review Certificate No: 736/2020

For **BMP & Co. LLP**, Company Secretaries

**Pramod S M**Designated Partner

Membership No.: F7834, CP No.: 13784

**UDIN**: F007834E000430795

# **ANNEXURE – IV**

# **Annual Report on CSR Activities**

- 1. Social and environmental responsibility has always been at the forefront of ASM's operating philosophy and as a result has been contributing to such socially responsible activities. For ASM, Corporate Social Responsibility means responsible business practices through the involvement of all stakeholders in the decision making process and in operations. We believe that to succeed, an organization must maintain highest standards of corporate behavior towards its employees consumers and society in which it operates.
- 2. The CSR Committee comprises of the following members:

Ms. Preeti Rabindra- Chairman

Mr. M.R. Vikram

Mr. Shekar Viswanathan

Mr. Rabindra Srikantan

		(Rs. In Mn.)
3.	Average Net profits of the company for the last three financial years	128.62
4.	Prescribed CSR expenditure (two percent of the amount asin item 3 above) is	2.57
5.	Excess Amount spent for 2021-22	1.13
6.	Details of CSR spent during the financial year 2022-23	
	Amount to be spent for the financial year 2022-23	1.14
	Total amount spent for 2022-2023	1.59
	Amount Unspent for 2022-23/ Transfer to unspent CSR account	NA

Manner in which the amount was spent in 2022-23 is detailed below-

(Rs. in Mn)

	SI No.	CSR Project or activity identified	Sector in which the project is covered	Project or programs  1.Local area or other 2.Specify the state and district where projects or programs was undertaken	Amount outlay (budget) Project or programs wise Amt in Rs.	Amount spent on the projects or programs Sub heads: 1.Direct expenditure on projects / programs 2. Overheads Amt in Rs.	Cumulative expenditure upto the reporting period-	Amount Spent: Direct or through implementing agency- Amt in Rs.
]		One School At A Time (OSAAT)**	Promoting health	Project in Bangalore	1.17	_	1.17	1.17 Direct- OSAAT
2	2.	Go Sports	Promoting education	Project in Bangalore	0.41	-	0.41	0.41 Direct

The education sector in India has evolved substantially over the years and providing universal and quality education has been some of the challenges. With the Companies Act 2013 providing for mandatory contributions towards CSR and education being specified as an eligible activity the company spearheaded its CSR activities with education as its main thrust. However in the past year with the outbreak of Covid -19 pandemic the education sector was severely affected, calling for schools to be shut down and shifting classrooms to digital platforms. This brought about uncertainty in two of our projects and we identified new projects, the Committee keeping in mind the main thrust being education and to support society at

pandemic decided to support the project in Sri Sathya Sai Sarla Memorial Hospital and One School At A Time(OASST)\*\*

- \*\*One School At A Time (OSAAT)- ASM Technologies in association with OSAAT Educational Charitable Trust is building a classroom along with benches & desks at Government DVG Higher Primary School, Mulbagal town, Kolar district, Karnataka, India as to honour, preserve and cherish the memory of Shri D V Gundappa (DVG), the doyen of modern Kannada literature
- 8. The CSR Committee, hereby confirms that the implementation and monitoring of CSR Policy is in compliance with CSR objectives and Policy of the Company.

For and on behalf of the Board **ASM Technologies Ltd.** 

Place : Bangalore Preeti Rabindra Rabindra Srikantan
Date : 30.05.2023 Chairperson of the CSR Committee Managing Director

# **ANNEXURE-V**

#### Particulars of contracts/ arrangements made with related parties

Pursuant to clause(h) of Sub section(3) of Section 134 of the Act and Rule8(2) of the Companies (Accounts) Rules, 2014 – Form AOC-2

Form for disclosure of particulars of contracts/ arrangements entered into by the company with related parties referred to in sub-section (1) of Section 188 of Companies Act 2013 including certain arms length transactions.

1. Details of contracts or arrangement or transactions not at arms length basis

There was no contract/arrangement/transaction entered into during the financial year ended 31st March 2023 which were not at arm's length basis.

2. Details of material contracts or arrangements or transactions at arm's length.

The details of material contracts or arrangements or transactions at arm's length basis for the financial year ended March 31st, 2023 is as follows:

Rs. In Mn.

Particulars	ASM Digital Technologies Pte Ltd, Singapore	ASM Digital Technologies Inc, USA	RV Forms & Gears LLP, India	ASM Technologies KK, Japan	ASM Digital Engineering Pvt Ltd, India	ASM HHV Engineering Pvt Ltd, India
Nature of Relationship	Wholly owned Subsidiary	Wholly owned Subsidiary	Subsidiary	Wholly owned Subsidiary	Wholly owned Subsidiary	Subsidiary
Rendering of services	14.82	109.53	52.92	2.48	70.64	-
Guarantees given on behalf of subsidiary	-	-	38.32	-	-	-
Purchase of Service	-	27.05	3.26	-	35.47	-
Interests received on loans	-	-	13.28	0.86	-	-
Interests paid on loans	-	1	-	-	-	-

#### **Notes:**

- 1. The duration of the above contracts/arrangements/transactions are all ongoing.
- 2. Salient terms of the contracts or arrangements or transactions as mentioned above are all based on transfer pricing guidelines.
- 3. Appropriate approvals have been taken for these related party transactions.
- 4. Advances paid have been adjusted against billings, wherever applicable.

For and on behalf of the Board of Directors **ASM Technologies Ltd.** 

Place : Bangalore M.R.Vikram Rabindra Srikantan
Date : 30.05.2023 Chairman Managing Director

#### **ANNEXURE - VI**

#### PARTICULARS OF EMPLOYEES

- 1. Information as per Rule 5(1) of Chapter XIII of Companies (Appointment and Remuneration of Managerial Personnel) Rules, 2014
  - (i) The ratio of remuneration of each Director to the median remuneration of the employees of the Company for the Financial year 2022-23 and percentage increase in remuneration of each Director as against previous year and also the comparison of remuneration of each such person against the performance of the Company.

Name of Directors	Designation	% of increase compared to previous year	Ratio to Median remuneration of employees	% of revenues	% of profits after tax
Mr.M.R.Vikram	Chairman	(178.05)	0.77	0.06	0.62
Mr.Rabindra Srikantan	Managing Director	26.40	31.40	2.39	25.26
Mr.M.Lakshminarayan	Independent Director	(1.23)	0.76	0.06	0.61
Mr.Shekar Viswanathan	Independent Director	0.00	0.79	0.06	0.64
Mr. Ramesh	Non-Independent	(1.28)	0.74	0.06	0.59
Radhakrishnan	Non-Executive Director				
Ms. Preeti Rabindra	Non-Independent Non-Executive Director	(3.75)	0.75	0.06	0.61

- 2. Non- executive Directors are paid sitting fees for meetings of the Board and committee attended and commission on Net Profits as per section 198 of companies Act 2013.
  - (ii) The percentage increase in remuneration of Chief Financial Officer & Company Secretary in the Financial Year and also the comparison of such remuneration against the performance of the Company.

Name of person	Designation	% of increase compared to previous year	% of revenues	% of profits after tax
Mr. N.L. Rathod	Chief Financial Officer	0	0.02	0.19
Ms. Vanishree Kulkarni	Company Secretary	20.45	0.09	1.00

(iii) The percentage increase in median remuneration of employees in the Financial year:

The percentage increase in the median remuneration of the company during the financial year is 8%. This has been arrived at by comparing the median remuneration

The percentage increase in the median remuneration of the company during the Financial year is 8%. This has been arrived at by comparing the median remuneration

(iv) The number of permanent employees on the rolls of company:

The number of permanent employees on the rolls of the company as on 31st March 2023. was Male: 1020 Female: 143

- (v) Average percentile increase already made in the salaries of employees other than the managerial personnel in the last financial year and its comparison with the percentile increase in the managerial remuneration and justification thereof and point out if there are any exceptional circumstances for increase in the managerial remuneration
  - The average increase was 10% for all employees who went through the compensation review cycle in the year and for the managerial personnel there was no increase in remuneration the previous year.
- (vi) Affirmation that the remuneration is as per the remuneration policy of the company
  - Your company affirms that the remuneration is as per the remuneration policy of the company
- b. Information as per Rule 5(2) of Chapter XIII of the Companies (Appointment and Remuneration of Managerial Personnel) Rules 2014- This forms part of financials.

For and on behalf of the Board of Directors **ASM Technologies Ltd.** 

Place : Bangalore M. R.Vikram Rabindra Srikantan
Date : 30.05.2023 Chairman Managing Director

# MANAGEMENT DISCUSSION AND ANALYSIS REPORT

#### Overview

ASM along with its subsidiaries has been providing world class consulting and product development services in the areas of Engineering Services and Design led manufacturing with successful Offshore Development & Support Centers in India and Overseas for its global clientele. The company is a public limited company incorporated in India and having its registered office in Bengaluru, Karnataka, India. The company's shares are listed with BSE Limited.

The Ministry of Corporate Affairs (MCA) vide notification dt February 16,2015,notified the Ind AS applicability to certain classes of companies. Ind AS has replaced the existing Indian GAAP prescribed under Section 133 of the Companies Act 2013, read with Rule 7 of the Companies (Accounts) Rules 2014. For ASM group Ind AS is applicable from 1st April 2017.

# 1. Industry Structure and Development

Technology is transforming businesses in every industry around the world in a profound and fundamental way. In fiscal 2023, we saw emerging technologies, like Generative AI, 5G, Low Code No Code, shape the future of industries. Responsible business approaches, including embracing ESG, have gained traction. We continued to witness businesses attempting to reimagine their cost structures, increase business resilience and agility, personalize experiences for customers and employees, and launch new and disruptive products and services

# 2. Opportunities

Digitisation and innovation will fuel growth with new opportunities in the years ahead. Technologies such as artificial intelligence (AI), Industry 4.0, augmented reality, virtual reality, machine learning (ML), big data analytics are providing numerous new opportunities for large enterprises as much as they are aiding the start-ups in developing new products and service lines, improving efficiency, productivity, and competence levels, giving thrust to the economic growth of the country. ER&D companies have to adopt these new technologies in a big way by skilling their employees and by taking risks in building products around these technologies, the focus of the government to expand the domestic market through a focus on indigenisation and self-reliance has led to capability building among Indian organizations for future relevant domains such as Software Development, Product management and Manufacturing Engineering.

We believe in our competitive strengths and with our Global Delivery Model and core competencies consider to address the changing economic scenarios as an opportunity to provide greater value to existing clients and add new clients. Our specific industry, domain and technology expertise allows us to enable clients to transform their businesses through innovative strategies and solutions. Our process driven engineering and planning ensures in delivering quality products in the optimum time and cost. ASM is a pioneer in Engineering Services and Design led manufacturing.

#### 3. Outlook

This has been provided elsewhere in the Annual Report.

#### 4. Risks and Concerns

#### a. Competition Risk

In this highly competitive global business environment only firms that continually upgrade their capabilities and offerings in line with emerging technologies and market imperatives can hope to survive and even prosper in this environment. Capability building and continual upgrading are essential for organizational survival and growth. Technologies are moving rapidly from traditional technologies to Analytics, Big data, Artificial Intelligence and Robotics. The Company stays invested in enhancing the value proposition for its customers by way of deepening its domain expertise, technological capabilities and customer engagement. We compete with other technology service providers in

response to requests for proposals and in certain services there is increased competition resulting in pressures in pricing. The company's capability to offer innovative and value added solutions and services by integrating its diverse domain knowledge. The unrivaled blend of engineering culture and technology skills adopted by the company and its strategic acquisitions and management resources adds to its capability to offer innovative and value added solutions and services by integrating its diverse domain knowledge experience.

#### b. Financial Risk.

The ER&D sector would have to re-adopt technology disruptions by reshaping enterprises and focus on technology-led platforms, as the currency volatility and innovative technologies such as artificial intelligence, automation, etc have disrupted the sector's traditional products and solutions With a significant portion of the company's revenues coming from exports, volatility in exchange rates may impact Company's business adversely. The company however mitigates the risks with robust accounts receivable management, centralised framework to control expenses and currency hedging strategies by the management. The company has a defined policy for managing its foreign exchange exposure. The company tracks the foreign exchange markets closely and takes appropriate hedging decisions from time to time if need be. The risk policy of the Board covers some of this large macro level risk and the remedial measures taken by the company to face and mitigate some of these risks.

#### c. New Technologies and Business Models

Engineering Research & Development continues to be the fastest growing segment, driven by global majors. India continues to be the core for digital innovation with a rich ecosystem of start-ups, tech providers and services providers engaging in global delivery and investing in IP, solutions and Centers of Excellence (CoEs). Digital became mainstream during the year, with the industry increasingly investing in digitized solutions to drive future growth opportunities The Indian ER&D companies need to speed up the process of adopting technology in order to stay future proof as today ,the Industry is fraught with challenges and. opportunities, with Artificial Intelligence (AI), automation and machine learning having permeated every facet of a business. As a System Design House, ASM is fully equipped to handle complex Software, Electronics, Mechanical and Embedded software design and development to complete the product under one roof. Further, working prototype and manufacturing results in the entire product realization for the client. In our effort to step up non-linear growth, some of the key designs by the Engineering Services group are being prototyped and will be manufactured in limited quantities through partner companies and delivered to strategic customers. The company also regularly audits and verifies its compliance with security and disaster recovery measures. The impact of investments in Innovation and R&D has accelerated growth of ASM and has set the company into the forefront of Product Development, whilst getting a global recognition. The initiative has therefore been on developing the products of the future, to align with the changing technologies, market and customer demands.

#### d. Geography Risk

Business environment in the past year has been volatile and uncertain given the current pandemic. The company has insulated its overall performance from the impact of market exigencies and vagaries with a domestic international spread of business and combinations of its various solutions and services. The company's well honed skills enable it to spread efficiently its business across various geographies. The company moreover derives most of the revenues from off shoring business resulting in a healthier bottom line and protection from risks from any downward spiral in any economy. The company's growth is not dependent on any specific geographic area or specified industry segment.

#### 5. Internal Control System and their adequacy

The Internal Control System has been designed to ensure that assets and interest of the company are protected and dependability of accounting data and its accuracy are ensured with proper checks and balances. The internal control systems adopted by the company are adequate and appropriate to its operations so as to ensure uninterrupted functioning of its business. The system has been designed to ensure that assets and

interest of the company are protected and dependability of accounting data and its accuracy are ensured with proper checks and balances. The existing internal control systems and their adequacy are frequently reviewed and improved upon to meet the changing business environment.

The Company has internal audit to examine and evaluate the adequacy and effectiveness of Internal Control system. The internal audit ensures that the system designed and implemented to provide adequate internal control commensurate with the size and operations of the company. The Audit Committee of the company chaired by the independent director and consisting of other non-executive independent directors, periodically review and commend the quarterly, half yearly and annual financial statement of the company. A detailed note on the functioning of the audit committee forms part of the chapter on Corporate Governance in this Report.

The management duly considers and takes appropriate action on the recommendations made by the statutory auditors, internal auditors and independent Audit Committee of the Board of Directors.

#### **Financial Overview**

# a. Share Capital

The Company has at present only one class of shares. The authorized share capital is 1,50,00,000 Equity shares of Rs. 10/- each, constituting to Rs.150.00 Mn There was increase in the issued, subscribed and paid up capital of Rs. 103.00 Mn during the year under review.

#### b. Shareholder Funds

The total shareholder funds was Rs. 849.35 Mn as at 31st March, 2023 against Rs. 714.02 Mn as of the previous year end.

#### c. Fixed Assets

As on 31st March 2023 the gross block of assets stood at Rs. 74.65 Mn for the standalone and Rs. 312.72 Mn for the consolidated.

#### d. Net Worth

The return on Net worth (RONW) for the year ended 31st March 2023 was 1.76% for the standalone and 3.16% for the consolidated.

#### e. Earnings per share

Earnings per share for the year ended 31st March 2023 was Rs. 15.06 for the standalone and Rs. 6.94 for consolidated.

#### f. Revenue

On the standalone front the company registered a total revenue of Rs. 1391.50 Mn for the year ended 31st March 2023 compared to Rs. 1410.71 Mn, the previous year. Domestic sales at Rs. 577.63 Mn and Export sales at Rs. 813.87 Mn contributed to the revenue.

The Consolidated total revenue for the year ended 31st March 2023 was Rs. 2204.08 Mn compared to Rs. 1916.73 Mn, the previous year.

#### g. Operating Profit (EBIDTA)

We earned an operating profit Rs.281.04 Mn representing 18.78% of total revenues for the year ended 31st March 2023 as compared to Rs. 234.74 Mn representing 16.64% of total revenues, during the previous year.

On the consolidated front, EBIDTA was at Rs. 273.37 Mn representing 12.40% of the total revenues for the year ended 31st March 2023.

#### h. Net Profit after Tax

Net profit after tax was Rs. 155.09 Mn. on the standalone front and Rs. 71.45 Mn for the consolidated, for the year ended 31st March, 2023

# i. Developments in Human Resources/ Industrial Relations

The total employee strength of the company, as on 31st March, 2023 was 1163 as compared to 1191 the previous year. At ASM, employees are the Company's biggest asset and the Company continuously focuses towards innovative initiatives to attract, train, retain and motivate its employees. The Company's endeavors are driven by a strong set of values imbibed in it and policies that it abides by. All the Company's policies are focused towards a healthy, happy and prosperous work environment for its employees and thereby also fulfill the aspirations of the people at work. Your company believes that people are the primary drivers in the success of an organization and hence people and HRD remain at the forefront of its mission. In this pursuit, the Company is providing timely and cost effective recruitment system for attracting the cream of talented professionals, ensuring a clear compensation and benefit policy in tune with the latest IT market trends. Our endeavors are driven by a strong set of values imbibed in us and policies that we abide by.

**j.** Debtor turnover, Inventory turnover, Interest coverage ratio, Current ratio, Debt Equity ratio, Net profit margin, forms part of financials.

# CORPORATE GOVERNANCE COMPLIANCE CERTIFICATE TO THE MEMBERS OF ASM TECHNOLOGIES LIMITED

We have examined the compliance of conditions of Corporate Governance by ASM Technologies Limited ("the Company"), for the purpose of certifying of the Corporate Governance under Regulation 17 to 27 of the SEBI (Listing Obligations and Disclosure Requirements) Regulations, 2015 from the period April 01, 2021 to March 31, 2022. We have obtained all the information and explanations which to the best of our knowledge and belief were necessary for the purposes of certification.

The compliance of conditions of Corporate Governance is the responsibility of the management. Our examination was limited to procedures and implementation thereof, adopted by the Company for ensuring the compliance with the conditions of Corporate Governance. It is neither an audit nor an expression of opinion on the financial statements of the Company.

In our opinion and to the best of our information and according to the explanations given to us, we certify that the Company has complied with the conditions of Corporate Governance as stipulated in Regulations 17 to 27 of the SEBI (Listing Obligations and Disclosure Requirements) Regulations, 2015 except Non-Compliance of Regulation 23(9) of SEBI (LODR) Regulations 2015: During the Financial year 2022-23, the Company has made a delay of 38 days in filing XBRL format of Related party Transaction for half year ended September 2022. The company has paid a fine of Rs. 2,30,100/- to rectify the non compliance.

We further state that such compliance is neither an assurance as to the future viability of the Company nor of the efficiency or effectiveness with which the management has conducted the affairs of the Company.

For **BMP & Co**Company Secretaries

Pramod SM

Partner

FCS 7834 / CP No. 13784 UDIN: F007834E000430388

Date: 30.05.2023 Plae: Bangalore

# REPORT ON CORPORATE GOVERNANCE

(Pursuant to Schedule V ( C ) of SEBI (Listing Obligations and Disclosure Requirements) Regulations 2015

#### I COMPANY'S PHILOSOPHY ON CODE OF CORPORATE GOVERNANCE

Corporate Governance is an ethically driven business process that is committed to values aimed at enhancing an organization's brand and reputation. These values and principles set the context to manage our Company affairs in a fair and transparent manner. We at ASM believe, that sound corporate governance is critical to enhance and retain investor trust and consider it our inherent responsibility to disclose timely and accurate information regarding our financials and performance of the Company.

Effectual Corporate governance requires a clear understanding of the respective roles of the Board and the senior management and their relationships with others in the corporate structure. During the year under review, the Board continued its pursuit of achieving these objectives through the adoption and monitoring of corporate strategies, prudent business plans, monitoring of major risks of the company's business and ensuring that the company pursues policies and procedures to satisfy its legal and ethical responsibilities. At the core of its corporate governance practice is the board, which is responsible for safeguarding and advancing the interests of the shareholders, acting as their representative in establishing corporate policies and reviewing management's execution of those policies. The Board of Directors fully support and endorse Corporate Governance practices and attempt to go beyond the statutory requirements.

#### II BOARD OF DIRECTORS

#### i. Composition of Board:

The Board is primarily responsible for the overall management of the Company's business.

The Board comprises of 6 members, three of whom are Independent Directors, two Non-Executive Non Independent Directors and one Executive Director being the Managing director. The company has a Non-Executive Chairman and the number of Independent Directors is more than one third of the total number of Directors. The company is in compliance with the requirements relating to the composition of Board of Directors, in line with Regulation 27 of SEBI (Listing Obligations and Disclosure Requirements) 2015.

The Chairman is primarily responsible for ensuring that the Board provides effective governance to the company and in doing so presides over meetings of the Board and shareholders of the company. The Chairman takes a lead role in managing the Board and facilitating effective communication among Directors.

The Managing Director is responsible for corporate strategy, planning and other management matters. The Managing Director and the senior management personnel being responsible for achieving annual business targets, acquisitions, new initiatives and investments make periodic presentations to the Board on their responsibilities and performance.

Board meetings are held generally at the Registered Office Bangalore, India or through video conferencing. The agenda for each Board meeting along with explanatory notes are distributed in advance to the Directors. The Board meets at least once a quarter to review the quarterly results and other items of agenda and also on the occasion of the Annual General meeting of the shareholders. During the Financial Year 2022-23, information as mentioned in Schedule II Part A of the Listing Regulations has been placed before the Board for its consideration.

In accordance with Section 149 read with Schedule IV to the Act and Listing Regulations, a meeting of the Independent Directors was held during the Financial Year 2022-23 without the attendance of the Non-Independent Directors and members of the management.

The Independent Directors have undergone a formal induction programme to familiarise them with the business and operations of the Company. The details of the familiarization programme is available on the Company's website at http://www.asmltd.com/policy-disclosures.

During the financial year 2022-23, the Board has accepted all the recommendations of its Committees

During the financial year 2022-23, 4 meetings of the Board were held, on 30.05.2022, 06.08.2022, 09.11.2022 and 08.02.2023.

Details of Director's attendance during the Financial Year, directorships/committee memberships held by them as on 31st March, 2023 are given below:

Name & Designation	Category	No. of Board Meetings	No. of Board Meetings	Attendance at the last AGM held	No. of Director- ships of	Position	committee ons held companies #
		held	attended	on 16th July, 2022	other public companies	Member	Chairman
Mr. M R Vikram Chairman#	Independent Director	4	4	Yes	6	3	_
Mr. Rabindra Srikantan Managing Director*	Promoter, Executive Director	4	4	Yes	_	_	-
Mr. M. Lakshminarayan Director	Independent Director	4	4	Yes	7	4	1
Mr. Shekar Viswanathan Director	Independent Director	4	4	Yes	1	_	-
Mr. RameshRadhakrishnan Director	Non Independent Non Executive Director	4	4	Yes	-	-	<u> </u>
Ms. Preeti Rabindra Director*	Non Independent Non Executive Director	4	4	Yes	_	_	_

- # Chairmanship/Membership in Board, Audit Committee and Stakeholders Relationship Committee in Public Limited Companies as per Regulation 26 of SEBI (Listing Obligations and Disclosure Requirements) Regulations 2015.
- \* Mr. Rabindra Srikantan, Managing Director, is the spouse of Ms. Preeti Rabindra, Director.
- ii. Name of other listed entities where Directors of the company are directors and the category of Directorship:

Name of the Director	Name of listed entities in which the concerned Director is Director	Category of Directorship
Mr. M R Vikram	GTN Industries Limited Ahlada Engineering Limited	Independent Director
Chairman		
Mr. M.Lakshminarayan	* Wendt (India) Limited	
Director	* ZF Commercial Vehicle Control Systems India Limited	Independent Director
	* Sansera Engineering Limited	Independent Director
	* TVS Electronics Limited	

#### iii. Skills / Expertise / Competencies of the Board of Directors

The following is the list of core skills / expertise / competencies identified by the Board of Directors as required in the context of the Company's business and that the said skills are available with the Board Members:

- a. Knowledge on Company's businesses, policies and culture (including the Mission, Vision and Values) major risks / threats and potential opportunities and knowledge of the industry in which the Company operates Mr. Rabindra Srikantan.
- b. Behavioral skills attributes and competencies to use their knowledge and skills to contribute effectively to the growth of the Company Mr. Rabindra Srikantan, Mr. Lakshminarayan
- c. Business Strategy, Sales & Marketing, Corporate Governance, Forex Management, Administration, Decision Making. Mr. Rabindra Srikantan, Mr. M. Lakshminarayan, Mr. M R Vikram, Mr. Shekar Viswanathan, Mr. Ramesh Radhakrishnan and Ms. Preeti Rabindra.
- d. Financial and Management skills
- e. Technical / Professional skills and specialized knowledge in relation to Company's business

- iv. Confirmation as regards to Independence of Independent Directors:
  - (i) All Independent Directors have given declarations that they meet the criteria of Independence as laid down under section 149(6) of the Companies Act, 2013 and Regulation 16(1)(b) of the Listing Regulations. In the opinion of the Board, the Independent directors, fulfil the conditions of Independence specified in section 149(6) of the Companies Act, 2013 and Regulation 16(1)(b) of the Listing Regulations.
  - (ii) None of the directors are related to each other within the meaning of the term "Relative" as per Section 2(77) of the Companies Act, 2013.
  - (iii) No director shall hold office as a director in more than 10 public companies. No director of the Company shall serve on more than 10 committees or can act as chairman of more than five committees across all Indian public limited companies in which he/she is a Director. For the Purpose of this limitation, membership and chairmanship of the Audit committee and Stakeholders' Relationship committee are only considered. No Independent director shall serve as Independent Director in more than seven listed companies or three listed companies in case he/she is a whole-time director in any listed company.
  - (iv) A letter of appointment encompassing the terms and conditions of appointment, roles, duties and liabilities have been issued to the Independent Directors. The terms and conditions of appointment of the Independent Directors are disclosed in the Company's website at: asmltd.com/policy-disclosures/

#### III BOARD COMMITTEES

The Board has four committees namely, Audit committee, Stakeholders Relationship &Share transfer committee Nomination & Remuneration committee and Corporate Social Responsibility (CSR) Committee . The quorum for meetings is either two members or one-third of the members whichever is higher. Usually the committees meet four times a year and the recommendations of the committees are submitted to the Board for approval. The Board has complete access to any information within the company.

Updates provided to the Board include the following

- Annual operating plans, budgets, capital budgets and updates,
- Quarterly results of business operations.
- General notices of interest.
- Dividend data
- Minutes of Committee meetings.
- Materially important litigations, show cause notice, prosecution and penalty notices.
- Details of joint ventures, acquisitions of companies or collaboration agreements.
- Information on recruitment and remuneration of senior officers immediately below the Board level.
- Non-compliance of any regulatory, statutory or listing requirements including shareholder services such as non-payment of dividend and delays in share transfer.
- Any major development in the Human resources front.
- Any issue involving public or product liability claims of a sizeable nature.
- Sale of assets, investments, subsidiaries of material nature, not in the regular course of business

### 1. Audit Committee

The Audit committee is constituted according to the provisions of Section 177 of the Companies Act 2013 and Regulation 18 of SEBI (Listing Obligations and Disclosure Requirements) Regulations 2015.

#### Terms of Reference

The Board has constituted the Audit Committee and terms of reference include:

- a) Recommendation for appointment, remuneration and terms of appointment of auditors of the company;
- b) Review and monitor the auditor's independence and performance and effectiveness of audit process;
- c) Examination of the financial statement and the auditors' report thereon;
- d) Approval or any subsequent modification of transactions of the company with related parties;
- e) Scrutiny of inter-corporate loans and investments;
- f) Valuation of undertakings or assets of the company, wherever it is necessary;
- g) Evaluation of internal financial controls and risk management systems;
- h) Monitoring the end use of funds raised through public offers and related matters.
- i) To oversee the vigil mechanism as prescribed by the rules
- j) To discuss issues with internal and statutory auditors.

#### Composition as on 31.03.2023

Sl. No.	Name of Director	Position	Status
1.	Mr. M.R.Vikram	Chairman	Independent Director
2.	Mr. M Lakshminarayan	Member	Independent Director
3.	Mr. Shekar Viswanathan	Member	Independent Director

#### Secretary

#### Ms. Vanishree Kulkarni - Company Secretary By Invitation

The Chief Financial Officer and senior members of the Accounts department are present at the meetings. The representatives of the Statutory Auditors and Internal Auditors are also invited to the Audit meeting.

Meeting and attendance during the year

Members	No. of Meetings held	No. of Meetings Attended
Mr. M.R.Vikram	4	4
Mr. M Lakshminarayan	4	4
Mr. Shekar Viswanathan	4	4

Meeting of Audit Committee held during the year: 30.05.2022, 06.08.2022, 09.11.2022 and 08.02.2023.

#### 2. Stakeholders Relationship & Share Transfer Committee

#### • Role of the Committee

The Committee reviews and administers transfer of shares, transmission of shares, rematerialisation, transposition and issuance of duplicate share certificates as and when required, redressal of investor complaints pertaining to transfer of shares, non-receipt of annual reports, non-receipt of dividend, etc. & reports the same to the Board periodically.

#### **Share Transfers in Physical Mode.**

In order to expedite the process of share transfers, the Board of Directors of the Company have delegated the power to the Registrar & Share Transfer Agents, KFin Technologies Ltd, (The R&STA). The R&STA transfer the shares received in physical mode on a fortnightly basis. Summary of the shares transferred are sent to the company to be approved by the share transfer committee and noted by the Board.

In compliance with the listing agreement and SEBI, every quarter, the system is audited by a Practicing Company Secretary and Compliance Certificate to that effect is issued and filed with the Stock Exchange where the Company's shares is listed.

#### Composition as on 31.03.2023

Sr. No.	Name of Director	Position	Status
1.	Mr. Shekar Viswanathan	Chairman	Independent Director
2.	Mr. Rabindra Srikantan	Member	Executive Director
3	Ms Preeti Rabindra	Member	Non executive Director

#### Name and designation of Compliance Officer

Ms. Vanishree Kulkarni, Company Secretary

#### Meeting and attendance during the year

Members	No. of meetings held	Attendance
Mr. Shekar Viswanathan	4	4
Mr. Rabindra Srikantan	4	4
Ms. Preeti Rabindra	4	4

Stakeholders relationship & Share transfer Committee Meetings held during the year: 30.05.2022, 06.08.2022, 09.11.2022 and 08.02.2023.

During the year 2022-2023, 239 complaints were received all of which were resolved with nothing pending as on 31st March 2023. The shareholding in dematerialized mode as on March 31st, 2023 as being 95.25%.

As on 31.03.2023 there is no investor Complaints/queries pending to be solved by the company /Registrars & Share Transfer Agents.

#### 3. Nomination and Remuneration Committee

The Managing Director, being the only Executive Director is paid remuneration within the limits envisaged under Schedule V of the Companies Act 2013 and does not receive any commission from the subsidiary companies. The remuneration is approved by the Board, Remuneration Committee as well as the Shareholders of the Company. At the Annual General meeting of the company held on the 8th of July 2021 the shareholders approved payment of increased remuneration to the Managing Director, within the limits of Schedule V of Companies Act 2013. This apart the shareholders also approved payment of commission to Non-executive & Independent Directors for a period of three years, from April, 1st 2021 upto March 31st 2024 of a sum not exceeding 2% of the Net Profits calculated in accordance with provisions of Section 198 of the Companies Act 2013.

#### Terms of reference

Brief Terms of Reference is as follows-

- 1. To recommend to the Board the appointment removal of Directors, Key Managerial Personnel and Senior Management and the remuneration payable to them.
- To formulate a criteria for determining qualifications, positive attributes and independence of Director and to recommend to the Board the Policy relating to remuneration for Directors, Key Managerial Personnel and Senior Management.
- 3. Formulate criteria for evaluation of the Independent Directors and the Board and to carry out evaluation of every Director's performance.
- 4. Identify persons who are qualified to become Directors and who may be appointed in Senior Management in accordance with the criteria laid down in this policy.

- 5. To perform such other functions as may be necessary or appropriate for the discharge of its duties and functions generally indicated under the Listing Regulations, Companies Act 2013 and the rules made there under.
- Composition as on 31.03.2023

Sl. No.	Name of Director	Position	Status
1.	Mr. Shekar Viswanathan	Chairman	Independent Director
2.	Mr. M Lakshminarayan	Member	Independent Director
3.	Mr. M.R.Vikram	Member	Independent Director

Meeting and attendance during the year

Members	No. of meetings held	Attendance	
Mr. Shekar Viswanathan	1	1	
Mr. M Lakshminarayan	1	1	
Mr. M.R.Vikram	1	1	

Meetings of Nomination & Remuneration Committee held during the year: 08.02. 2023

**Performance evaluation criteria for Independent Directors-** The performance of Independent Directors is done by the entire Board of Directors (excluding the Director being evaluated), based on the criteria as formulated by the Nomination & Remuneration Committee, including factors such as-Personal attributes, Leadership & Initiative, Objectivity, Role & Accountability. Details of the same is provided in the Board's Report.

Details of Remuneration paid to Directors for the FY 2022-2023

(Rs. in Mn.)

Name of Director Salary & perquisites(Rs.)		Sitting Fees (Rs.)	CommissionRs.
Mr. M.R.Vikram	-	0.08	0.74
Mr. Rabindra Srikantan	33.29	-	0.74
Mr. M. Lakshminarayan	-	0.07	0.74
Mr. Shekar Viswanathan	-	0.10	0.74
Mr. Ramesh Radhakrishnan	-	0.04	0.74
Ms. Preeti Rabindra	-	0.06	0.74

Shareholding in the Company of Non-Executive Directors as on 31.03.2023

Name	No. of Equity shares held
Mr. M.R.Vikram	NIL
Mr. M. Lakshminarayan	NIL
Mr. Shekar Viswanathan	NIL
Mr. Ramesh Radhakrishnan	NIL
Ms. Preeti Rabindra	761048

# 4. Corporate Social Responsibility "CSR" Committee

The CSR committee was constituted on 29th July, 2014 to develop the CSR policy which shall
indicate the activities to be undertaken by the company as specified in Section 135 and Schedule VII
of companies Act 2013.

#### **Terms of Reference**

1. To formulate and recommend to the Board a CSR Policy which shall indicate the activities undertaken by the Company.

- 2. Recommend the amount of expenditure to be incurred on CSR activities and
- 3. Monitor the CSR Policy of the company from time to time.

# • Composition as on 31.03.2023

Sl. No.	Name of Director	Position	Status
1.	Ms. Preeti Rabindra	Chairman	Non Independent Non Executive Director
2.	Mr. M.R. Vikram	Member	Independent Director
3.	Mr. Shekar Viswanathan	Member	Independent Director
4.	Mr. Rabindra Srikantan	Member	Executive Director

Meeting and attendance during the year

Members	No. of meetings held	Attendance
Mr. M.R.Vikram	2	2
Mr. Shekar Viswanathan	2	2
Mr. Rabindra Srikantan	2	2
Ms. Preeti Rabindra	2	2

Meetings of Corporate Social Responsibility Committee held during the year: 30.05.2022 and 08.02.2023

# IV. SHAREHOLDERS' MEETINGS

Date, time and venue of the last three AGM's

Year	Date & Time	Venue	Special Resolution Passed
2019-20	10 <sup>th</sup> July 2020	Video Conferencing (VC)/ Other Audio Visual Means (OAVM)	<ol> <li>Appointment of Mr. M Lakshminarayan (DIN: 00064750) as an Independent Director of the company</li> <li>Appointment of Mr. Ramesh Radhakrishnan (DIN: 02608916) as a Director of the Company</li> <li>Appointment of Branch Auditors</li> </ol>
2020-21	8 <sup>th</sup> July 2021	Video Conferencing (VC)/ Other Audio Visual Means (OAVM)	<ol> <li>To Re-appoint Mr. Rabindra Srikantan (DIN: 00024584) as Managing Director for a period of five years w.e.f. 09.11.2020 and approval of remuneration</li> <li>Approval For Payment Of Commission To Non-Executive Directors</li> <li>Appointment of Branch Auditors</li> </ol>
2021-22	16 <sup>th</sup> July 2022	Video Conferencing (VC)/ Other Audio Visual Means (OAVM)	<ol> <li>To Re-appoint M/s. B.K. Ramadhyani &amp; Co. LLP, Chartered Accountants as statutory auditors of the Company and to fix their remuneration.</li> <li>Appointment of Branch Auditors</li> </ol>

• Whether special resolutions were put through postal ballot last year- details of voting pattern, person who conducted the postal ballot exercise. - No

#### V OTHER DISCLOSURES

a) Disclosures on materially significant related party transactions of the Company of material nature with its founders, the directors or the management, their subsidiaries or relatives etc. that may have potential conflict with the interests of the company at large.
 None

b) Details of Non-compliance by the Company, penalties, and strictures imposed on the company by Stock Exchange or SEBI or any statutory authority on any matter related to capital markets, during the last three years.

None

#### VIGIL MECHANISM

The company has put in place a Vigil Mechanism which covers the aspect of employees or other stakeholders in the Company to report questionable financial or accounting matter, fraudulent financial information, violation of Company rules, policies and any other legal requirements. The said Policy has been communicated to the employees and is also available on the company's website. The company affirms that no employee has been denied access to the Audit Committee during the Financial Year 2021-2022.

Weblink- The company has in place Policy on Materiality of Related Party Transactions and Materiality of Subsidiaries and same is available on Company's website-Investor Relations-Corporate Governance-Policy Disclosures. http://www.asmltd.com/policy-disclosures.

# MANDATORY/ NON-MANDATORY REQUIREMENTS

During the financial year 2022-2023, the Company

- (a) Duly complied with all the mandatory requirements of Regulations as per Chapter IV of SEBI (Listing Obligations and Disclosure Requirements ) Regulations 2015.
- (b) Compliance Report on Non-mandatory requirements under Regulation 27(1)
- 1. As per para A of Part E of Schedule II of the Listing Regulations 2015, a non-executive Chairman of the Board may be entitled to maintain a Chairman's office at the company's expense and also allowed reimbursement of expenses incurred in performance of his duties. The Chairman of the Company being an Independent Director is paid for maintenance for home office and also allowed to reimburse expenses incurred in performing his duties. 2. We communicate payment of dividend by email to shareholders in addition to dispatch of letters to all shareholders. We publish the voting results of shareholder meetings and make it available on our websitewww.asmltd.com, and report the same to Stock Exchanges in terms of regulation 44 of the Listing Regulations. 3. Modified opinion(s) in audit report -. The Auditors have issued an un-qualified opinion on the financial statements of the Company.

#### VI MEANS OF COMMUNICATION

Quarterly Audited/Unaudited financial results and Annual results are published in a widely circulated newspaper, Business Line and also in Sanjayvani, a regional daily published from Bangalore. The results are also posted on the official website of the Company, www.asmltd.com, Quarterly reports are also sent to each shareholder via email.

#### VII CODE OF CONDUCT

Annual declaration pertaining to compliance of Code of Conduct as per Regulation 26(3) of SEBI(Listing Obligations and Disclosure Requirements), 2015

I. Rabindra Srikantan, Managing Director of ASM Technologies Ltd, to the best of my knowledge and belief, hereby declare that all Board Members and Senior Management Personnel have affirmed compliance with the Code of Conduct for the Financial Year ended 31st March, 2023.

This is to confirm that all the Board members and senior management personnel of the company have affirmed compliance of the Code of Ethics of the Company for the year ended 31st March, 2023.

# CERTIFICATE OF NON-DISQUALIFICATION OF DIRECTORS

(Pursuant to Regulation 34(3) and Schedule V Part C (10) (i) of the Securities Exchange Board of India (Listing Obligations and Disclosure Requirements) Regulations, 2015)

To,
The Members,
ASM Technologies Limited
80/2, Lusanne Court, Richmond Road, Bangalore 560025

We have examined the relevant registers, records, forms, returns and disclosures received from the Directors of ASM Technologies Limited having CIN: L85110KA1992PLC013421 and having registered office at 80/2, Lausanne Court, Richmond Road, Bangalore - 560025 (hereinafter referred to as the Company'), produced before us by the Company for the purpose of issuing this Certificate, in accordance with Regulation 34(3) read with Schedule V Part C (10) (i) of the Securities Exchange Board of India (Listing Obligations and Disclosure Requirements) Regulations, 2015.

In our opinion and to the best of our information and according to the verifications (including Directors Identification Number (DIN) status at the portal www.mca.gov.in) as considered necessary and explanations furnished to us by the Company & its officers, we hereby certify that none of the Directors on the Board of the Company as stated below for the Financial Year ending on 31st March 2023 have been debarred or disqualified from being appointed or continuing as Directors of companies by the Securities and Exchange Board of India, Ministry of Corporate Affairs, or any such other Statutory Authority

Sl No.	Name of the Director	DIN	Date of Appointment
1.	Mr. Rabindra Srikantan	00024584	Executive Director, Managing Director
2.	Mr. Vikram Ravindra Mamidipudi	00008241	Non-Executive - Independent Director, Chairperson
3.	Mr. Muthuswami Lakshminarayan	00064750	Non-Executive -Independent Director
4.	Mr. Shekar Viswanathan	01202587	Non-Executive - Independent Director
5.	Mr. Ramesh Radhakrishnan	02608916	Non-Executive - Non Independent Director
6	Ms. Rabindra Preethi	00216818	Non-Executive - Non Independent Director

Ensuring the eligibility of for the appointment / continuity of every Director on the Board is the responsibility of the management of the Company. Our responsibility is to express an opinion on these based on our verification. This certificate is neither an assurance as to the future viability of the Company nor of the efficiency or effectiveness with which the management has conducted the affairs of the Company.

For **BMP & Co LLP** Company Secretaries

**Pramod SM**Partner

FCS 7834 / CP No. 13784 UDIN: F007834E000430410

Date: 30.05.2023 Place: Bangalore

# VIII SHAREHOLDER'S INFORMATION FOR THE FY 2022-23

#### 31ST ANNUAL GENERAL MEETING

1. Date & Time : 29<sup>th</sup> July 2023 at 10.00 am

2. Venue : The Company is conducting meeting through VC/ OAVM pursuant to the

MCA Circular dated May 5th, 2020 and as such there is no requirement to

have a venue for the AGM.

3. Date of Book Closure : 28.07.2023 - 29.07.2023 (Both Days inclusive)

4. Financial year of Company : April to March

5. Corporate & Registered Office: No. 80/2 Lusanne Court, Richmond Road, Bangalore- 560 025

6. Exchanges Listed at : BSE Limited P J Towers, No. 25 Dalal Street, Mumbai – 400 001

: The Listing Fees for the financial year 2023-24 has been paid.

7. Stock Code : BSE- 526433

8. De-mat ISIN No. in NSDL &

CDSL for Equity Shares : INE867C01010

9. Payment Dividend : The Board has recommended final dividend of Rs. 4.00 per equity share

of Rs. 10/- each, subject to the approval of the share holders at the

ensuing AGM.

10. Unclaimed Dividend: Section 124 of the Companies Act, 2013, mandates that companies transfer dividend that has been unclaimed for a period of seven years from the unpaid dividend account to the Investor Education and Protection Fund (IEPF). In accordance with the following schedule, the dividend for the years mentioned as follows, if unclaimed within the period of seven years will be transferred to IEPF. The Company sends periodic intimation to the shareholders concerned, advising them to lodge their claims with respect to unclaimed dividends. Shareholders may note that both the unclaimed dividend and corresponding shares transferred to IEPF, including all benefits accruing on such shares, if any, can be claimed back from IEPF following the procedure prescribed in the Rules. No claim shall lie in respect thereof with the Company. Members who have not yet encashed their dividend warrant(s) pertaining to the final dividend for the Financial Year 2015-16 and onwards are requested to make their claims without any delay.

Year	Dividend per share of Rs. 10/-	Date of declaration	Unpaid Amt as on 31.3.2023 Rs.	7 year period from transfer to unpaid A/c	Due date for transfer to IEPF
2015-16 2 <sup>nd</sup> Interim	Rs.6.00	15th March 2016	1354326	19 <sup>th</sup> April 2023	18 <sup>th</sup> May 2023
2016-17 Interim	Rs.2.50	19th October 2016	563040	23 <sup>rd</sup> November 2023	22 <sup>nd</sup> December 2023
2016-17 Final	Rs.2.50	20th June 2017	589895	23 <sup>rd</sup> July 2024	21st August 2024
2017-18 Interim	Rs. 2.50	4th November 2017	633556	8th December 2024	6th August 2025
2017-18 Final	Rs. 2.50	2 <sup>nd</sup> July 2018	342490	2 <sup>nd</sup> August 2025	1st September 2025
2018-19 Interim	Rs. 3.00	3 <sup>rd</sup> November 2018	460854	6 <sup>th</sup> December 2025	5 <sup>th</sup> January 2026
2018-19 Final	Rs. 3.00	20th June 2019	416481	24th July 2026	23 <sup>rd</sup> August 2026
2019-20 Final	Rs. 2.50	10th July 2020	353099	14th August 2027	13th September 2027
Interim 2020-21	Rs. 2.00	4th August 2020	243996	8th September 2027	9th October 2027
2 <sup>nd</sup> Interim 2020-21	Rs. 2.00	4th November 2020	281797	8 <sup>th</sup> December 2027	7 <sup>th</sup> January 2028
Final 2020-21	Rs.3.00	8th July 2021	952253	7th August 2028	7 <sup>th</sup> September 2028
1st Interim 2021-22	Rs1.00	07th August 2021	245636	7 <sup>th</sup> September 2028	7th October 2028
2nd Interim 2021-22	Rs. 2.50	30th October 2021	580593	1st December 2028	1st January 2029
3rd Interim 2021-22	Rs. 2.50	1st February 2022	572903	1st March 2029	1st April 2029
Final 2021-22	Rs. 2.50	16th July 2022	612422	16th August 2029	15th September 2029
1st Interim 2022-23	Rs.1.00	6th August 2022	264032	5 <sup>th</sup> September 2029	4th October 2029
2 <sup>nd</sup> interim 2022-23	Rs.1.00	9th November 2022	96427	8 <sup>th</sup> December 2029	7th January 2030
3 <sup>rd</sup> interim 2022-23	Rs.1.00	8th Feb 2023	8523	7 <sup>th</sup> March 2030	6 <sup>th</sup> April 2030

Shares Transferred to IEPF: Pursuant to Section 124(6) of the Companies Act, 2013, read with the Investor Education and Protection Fund Authority (Accounting Audit Transfer and Refund) Rules, 2016 as amended by the Ministry of Corporate Affairs with the effect from 28 February, 2017 ("the Rules"), in case the beneficial owner has not encashed dividend warrant(s) during the last seven years, shares pertaining to such beneficial owners shall be required to be transferred to the Fund established by the Authority. Shareholders are therefore requested to contact KFin Technologies Ltd, Registrar and Share Transfer Agent with respect to their unclaimed dividends.

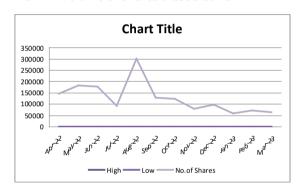
#### 12. Market Price Data:

The month wise high and low prices and volume of shares of the Company traded on the BSE Limited for period April 2022- March 2023 is given below:

Month	High	Low	No. of Shares
Apr-22	619	545	145346
May-22	622	421	182158
Jun-22	538	363	177063
Jul-22	496	434	92883
Aug-22	649	445	299446
Sep-22	590	505	126378

Month	High	Low	No. of Shares
Oct-22	636	454	121970
Nov-22	569	496	77416
Dec-22	545	410	97474
Jan-23	490	434	58175
Feb-23	488	380	71607
Mar-23	419	355	62349

**ASML-Volume of shares traded at BSE** 



13. Dematerialisation of Shares : 95.25 % of the capital has been dematerialised as on 31.3.2023

14. Market Capitalisation as on 31.3.2023 : Rs. 3820.00 Mn (as per closing price in BSE)

15. No. of Employees as on 31.03.2023 : Male - 1020 Female - 143

16. No. of Shareholders as on 31.03.2023 : 17039

10. 110. of Shareholders as on 51.05.2025 . 17057

As the Company's shares are traded in dematerialized form, transfer requests are processed and approved in electronic form by NSDL/CDSL through their depository participants. Transfer of shares in physical form are processed by our Registrar and Share Transfer Agent, KFin Technologies Ltd and approved by the Share Transfer Committee of the Company. Physical shares sent for transfers or Dematerialisation are generally registered and returned within a period of 21 days from the date of receipt of completed and validly executed documents.

18. Details of complaints received and solved from 1 April, 2022 to 31 March 2023

Complaints	Received	Attended	Pending
Non receipt of dividend	146	146	NIL
Non receipt of Annual Report	1	1	NIL
Others	91	91	NIL

Share Transfer

17.

#### 19. Distribution of shareholding as on 31.03.2023

No.of Shares From To	No. of Shareholder	% of Holders	No.of Shares	% to total Shares
1` - 5000	16331	95.84	932854	8.48
5001- 10000	383	2.24	287850	2.62
10001- 20000	150	0.88	218012	1.98
20001- 30000	63	0.37	151610	1.38
30001- 40000	22	0.13	79486	0.72
40001- 50000	14	0.08	64437	0.59
50001- 100000	38	0.22	269589	2.45
100001& Above	38	0.22	8996162	81.78
Total	17039	100.00	11000000	100.00

- 20. The company does not have any outstanding GDRS/ADRS/warrants or any convertible instruments.
- 21. Office locations
  - The addresses and contact details of offices/locations are given in this Annual Report elsewhere.
- 22. Web link where policy for determining 'material subsidiaries is given below The Policy for determining 'material' subsidiaries is posted on Company's website: www.asmltd.com
- 23. Disclosure of commodity price risk and commodity hedging activities Your Company does not have commodity price risk being in the ER& D sector and hence no commodity hedging is done.
- 24. Non-compliance of any requirement of the corporate governance report of Sub- paras (2) to (10) of part c of schedule v of sebi (listing obligations and disclosure requirements) regulations, 2015, with reasons shall be disclosed. The Company has complied with all the requirements of the Corporate Governance report of sub- paras (2) to (10) of part C of Schedule V of Listing Regulations
- 25. Share holding in physical & electronic form as on 31.03.2023

<b>Particulars</b>	No. of shares (Fully paid up)	% of holding
Physical	474914	4.75
Electronic	9525086	95.25
Total	1000000	100
Particulars	No. of shares (Partly paid up)	% of holding
NSDL	842712	84.27
CDSL	157288	15.73
Total	1000000	100

#### 26. Shareholding Pattern as on 31.3.2023

Category	No. of Shares	%age	%age
	Fully paid up	partly paid up	
Indian Promoter(Including Person acting in concert)	6183806	691945	62.51
Institutions/ Bank	2200	0	0.02
Private Corporate Bodies	106197	49972	1.42
Indian Public	3363316	256835	32.91
NRI's/OCB's	114809	1248	1.06
IEPF	229672	0	2.09
TOTAL	10000000	1000000	100

27. Investor Correspondence : All enquiries clarifications and Correspondences Should be addressed to

Registrars & Share Transfer Agents or to the Compliance Officer at the

Following address

Registrars & Share Transfer Agents

KFin Technologies Ltd Selenium Tower B, Plot

number 31 & 32 Financial District, Nanakramguda Serilingampally Mandal, Hyderabad – 500032

Tel: 040 67162222

Email: einward.ris@kfintech.com

Compliance Officer Ms. Vanishree Kulkarni Company Secretary 80/2, Lusanne Court, Richmond Road Bangalore- 560025

Tel: 080 66962300

E-mail ID: vanishree.kulkarni@asmltd.com

28. Link to website : www.asmltd.com

29. Link to Policies : asmltd.com/policy-disclosures/

# **CEO/CFO CERTIFICATION**

To

# **The Board of Directors**ASM TECHNOLOGIES LTD Bangalore

We hereby certify the following:

- (a) We have reviewed the financial statements and the cash flow statement for the year 2022-2023 and that to the best of our knowledge and belief:
  - i. these statements do not contain any materially untrue statement or omit any material fact or contain statements that might be misleading:
  - ii. these statements together present a true and fair view of the company's affairs and are in compliance with the existing accounting standards, applicable laws and regulations.
- (b) There are, to the best of our knowledge and belief, no transactions entered into by the company during the year which are fraudulent, illegal or violative of the company's code of conduct
- (c) We accept responsibility for establishing and maintaining internal controls for financial reporting and that we have evaluated the effectiveness of the internal control systems of the company pertaining to financial reporting and have disclosed to the auditors and the Audit Committee, deficiencies in the design or operation of such internal controls, if any, of which we are aware and the steps we have taken or propose to take to rectify these deficiencies
- (d) We have indicated to the auditors and the Audit Committee
  - i. significant changes if any in internal control over financial reporting during the year;
  - ii. significant changes if any in accounting policies during the year and that the same have been disclosed in the notes to the financial statements; and
  - iii. instances of significant fraud of which we have become aware and the involvement therein, if any, of the management or an employee having a significant role in the company's internal control system over financial reporting

Place : Bangalore Rabindra Srikantan Narsingh Rathod
Date : 30.05.2023 Managing Director Chief Financial Officer

# INDEPENDENT AUDITOR'S REPORT

### To the Members of ASM Technologies Limited

#### Report on Audit of the Standalone Financial Statements

## **Opinion:**

We have audited the standalone Ind AS Financial Statements of ASM Technologies Limited ("the Company") which comprise of balance sheet as at March 31, 2023, the statement of profit & loss, statement of changes in equity and the cashflow statement for the year then ended, notes to Ind AS financial statements including a summary of significant accounting policies and other explanatory information.

In our opinion and to the best of our information and according to the explanations given to us, the aforesaid standalone Ind AS financial statements give the information required by the Companies Act, 2013 ("the Act") in the manner so required and give a true and fair view in conformity with the Indian Accounting Standards prescribed under section 133 of the Act read with the Companies (Indian Accounting Standards) Rules, 2015 as amended ("Ind AS") and other accounting principles generally accepted in India, of the state of affairs of the Company as at March 31, 2023, profits, changes in equity and its cash flows for the year ended on that date.

#### **Basis of Opinion:**

We conducted our audit in accordance with the Standards on Auditing (SAs) specified under section 143(10) of the Companies Act, 2013 ("the Act"). Our responsibilities under those Standards are further described in the Auditor's Responsibilities for the Audit of the Financial Statements section of our report. We are independent of the Company in accordance with the Code of Ethics issued by the Institute of Chartered Accountants of India together with the ethical requirements that are relevant to our audit of the Ind AS financial statements under the provisions of the Act and the Rules thereunder, and we have fulfilled our other ethical responsibilities in accordance with these requirements and the Code of Ethics. We believe that the audit evidence we have obtained is sufficient and appropriate to provide a basis for our opinion.

#### **Key Audit Matters:**

Key audit matters are those matters that, in our professional judgment, were of most significance in our audit of the standalone financial statements of the current period. These matters were addressed in the context of our audit of the standalone financial statements as a whole, and in forming our opinion thereon, and we do not provide a separate opinion on these matters. We have determined the matters described below to be the key audit matters to be communicated in our report.

Key audit matters	How our audit addressed the key audit matter		
Adoption of Ind AS 115 - Revenue from Contract with Customers as described in note 2.2 (i) and note 1 of the financial statements:			
The Company has accounted revenue as per Ind AS 115 - Revenue from Contracts with Customers.  Application of Ind AS 115, including selection of transition method involves significant judgment in determining when 'control' of the goods or services underlying the performance obligation is transferred to the customer.  As the revenue recognition, due to the significance of the balance to the financial statements as a whole, we regard this as a	following:  - We have read the accounting policy for revenue recognition and assessed compliance of the policy in terms of principles enunciated under Ind AS 115.  - We obtained and understood the revenue recognition process including determination of point of transfer of control and completion of performance obligation.  - We performed test of details, on a sample basis, and examined the underlying customer contracts.  - We examined the disclosures made by management in compliance		
key audit matter.	with the requirements of Ind AS 115.  Conclusion:		
	Our procedures did not identify any material exceptions.		

# Other Information, [such as "Information Other than the Financial Statements and Auditor's Report Thereon"]:

The Company's Board of Directors is responsible for the other information. The other information comprises the board report but does not include the financial statements and our auditor's report thereon.

Our opinion on the financial statements does not cover the other information and we do not express any form of assurance conclusion thereon.

In connection with our audit of the financial statements, our responsibility is to read the other information and, in doing so, consider whether the other information is materially inconsistent with the financial statements or our knowledge obtained in the audit or otherwise appears to be materially misstated. If, based on the work we have performed, we conclude that there is a material misstatement of this other information, we are required to report that fact. We have nothing to report in this regard.

In connection with our audit of the financial statements, our responsibility is to read the other information identified above when it becomes available and, in doing so, consider whether the other information is materially inconsistent with the financial statements or our knowledge obtained in the audit, or otherwise appears to be materially misstated.

#### Management's Responsibility for Standalone Ind AS Financial Statements:

The Company's Board of Directors is responsible for the matters stated in section 134(5) of the Act, with respect to the preparation of these standalone Ind AS financial statements that give a true and fair view of the financial position, financial performance, changes in equity and cash flows of the Company in accordance with the accounting principles generally accepted in India, including the accounting standards specified under section 133 of the Act. This responsibility also includes maintenance of adequate accounting records in accordance with the provisions of the Act for safeguarding of the assets of the Company and for preventing and detecting frauds and other irregularities; selection and application of appropriate implementation and maintenance of accounting policies; making judgments and estimates that are reasonable and prudent; and design, implementation and maintenance of adequate internal financial controls, that were operating effectively for ensuring the accuracy and completeness of the accounting records, relevant to the preparation and presentation of the financial statement that give a true and fair view and are free from material misstatement, whether due to fraud or error.

In preparing the financial statements, management is responsible for assessing the Company's ability to continue as a going concern, disclosing, as applicable, matters related to going concern and using the going concern basis of accounting unless management either intends to liquidate the Company or to cease operations, or has no realistic alternative but to do so.

Those Board of Directors are also responsible for overseeing the Company's financial reporting process.

# **Auditor's Responsibilities for the Audit of the Financial Statements:**

Our objectives are to obtain reasonable assurance about whether the financial statements as a whole are free from material misstatement, whether due to fraud or error, and to issue an auditor's report that includes our opinion. Reasonable assurance is a high level of assurance but is not a guarantee that an audit conducted in accordance with SAs will always detect a material misstatement when it exists. Misstatements can arise from fraud or error and are considered material if, individually or in the aggregate, they could reasonably be expected to influence the economic decisions of users taken on the basis of these financial statements.

As part of an audit in accordance with SAs, we exercise professional judgement and maintain professional scepticism through the audit. We also:

- Identify and assess the risks of material misstatement of the standalone financial statements, whether due to fraud or error, design and perform audit procedures responsive to those risks and obtain audit evidence that is sufficient and appropriate to provide a basis for our opinion. The risk of not detecting a material misstatement resulting from fraud is higher than for one resulting from error, as fraud may involve collusion, forgery, intentional omissions, misrepresentations, or the override of internal control.
- Obtain an understanding of internal control relevant to the audit in order to design audit procedures that are appropriate in the circumstances. Under section 143(3)(i) of the Act, we are also responsible for expressing our opinion on whether the company has adequate internal financial controls system in place and the operating effectiveness of such controls.

- Evaluate the appropriateness of accounting policies used and the reasonableness of accounting estimates and related disclosures made by management.
- Conclude on the appropriateness of management's use of the going concern basis of accounting and, based on the audit evidence obtained, whether a material uncertainty exists related to events or conditions that may cast significant doubt on the ability of the Company to continue as a going concern. If we conclude that a material uncertainty exists, we are required to draw attention in our auditor's report to the related disclosures in the standalone financial statements or, if such disclosures are inadequate, to modify our opinion. Our conclusions are based on the audit evidence obtained up to the date of our auditor's report. However, future events or conditions may cause the Company to cease to continue as a going concern.
- Evaluate the overall presentation, structure and content of the standalone financial statements, including the disclosures, and whether the standalone financial statements represent the underlying transactions and events in a manner that achieves fair presentation.

We communicate with those charged with governance regarding, among other matters, the planned scope and timing of the audit and significant audit findings, including any significant deficiencies in internal control that we identify during our audit.

We also provide those charged with governance with a statement that we have complied with relevant ethical requirements regarding independence, and to communicate with them all relationships and other matters that may reasonably be thought to bear on our independence, and where applicable, related safeguards.

# Report on Other Legal and Regulatory Requirements:

- 1. As required by the Companies (Auditor's Report) Order, 2020 ("the Order"), issued by the Central Government of India in terms of sub-section (11) of section 143 of the Act, we give in the Annexure A, a statement on the matters specified in paragraphs 3 and 4 of the Order, to the extent applicable.
- 2. As required by Section 143(3) of the Act, we report that:
  - a) We have sought and obtained all the information and explanations which to the best of our knowledge and belief were necessary for the purposes of our audit.
  - b) In our opinion, proper books of account as required by law have been kept by the Company so far as it appears from our examination of those books.
  - c) The Balance Sheet, the Statement of Profit and Loss, statement of changes in equity and the Cash Flow Statement dealt with by this Report are in agreement with the books of account.
  - d) In our opinion, the aforesaid standalone financial statements comply with the Accounting Standards specified under Section 133 of the Act as amended from time to time.
  - e) On the basis of the written representations received from the directors as on March 31, 2023 taken on record by the Board of Directors, none of the directors is disqualified as on that date from being appointed as a director in terms of Section 164 (2) of the Act.
  - f) With respect to the adequacy of the internal financial controls over financial reporting of the Company and the operating effectiveness of such controls, refer to our separate Report in "Annexure B".
  - g) With respect to the other matters to be included in the Auditor's Report in accordance with requirement of Section 197 (16) of the Act, as amended:
    - In our opinion and according to the information and explanation given to us, the remuneration paid during the current year by the Company is in accordance with the provisions of Section 197 of the Act. The remuneration paid to any director/ manager by the Company, is not in excess of the limit laid down under Section 197 of the Act. The Ministry of Corporate Affairs has not prescribed other details under Section 197(16) which are required to be commented upon by us.
  - h) With respect to the other matters to be included in the Auditor's Report in accordance with Rule 11 of the Companies (Audit and Auditors) Rules, 2014, in our opinion and to the best of our information and according to the explanations given to us:

- i) The Company has disclosed its pending litigations which would impact its financial position in Note 30 of the Standalone Ind AS financial statements.
- ii) The Company did not have any long-term contracts as required under the applicable law or accounting standards, and also not entered into any derivative contracts, accordingly no provision is required to be made in respect of material foreseeable losses.
- iii) There were no amounts which were required to be transferred to the Investor Education and Protection Fund by the Company.
- iv) a. The Management has represented that, to the best of its knowledge and belief, no funds (which are material either individually or in the aggregate) have been advanced or loaned or invested (either from borrowed funds or share premium or any other sources or kind of funds) by the Company to or in any other person or entity, including foreign entity ("Intermediaries"), with the understanding, whether recorded in writing or otherwise, that the Intermediary shall, whether, directly or indirectly lend or invest in other persons or entities identified in any manner whatsoever by or on behalf of the Company ("Ultimate Beneficiaries") or provide any guarantee, security or the like on behalf of the Ultimate Beneficiaries
  - b. The Management has represented, that, to the best of its knowledge and belief, no funds (which are material either individually or in the aggregate) have been received by the Company from any person or entity, including foreign entity ("Funding Parties"), with the understanding, whether recorded in writing or otherwise, that the Company shall, whether, directly or indirectly, lend or invest in other persons or entities identified in any manner whatsoever by or on behalf of the Funding Party ("Ultimate Beneficiaries") or provide any guarantee, security or the like on behalf of the Ultimate Beneficiaries
  - c. Based on the audit procedures that have been considered reasonable and appropriate in the circumstances, nothing has come to our notice that has caused us to believe that the representations under sub-clause (i) and (ii) of Rule 11(e), as provided under (a) and (b) above, contain any material misstatement
- v. The final dividend paid by the Company during the year declared which was proposed in the previous year is in accordance with section 123 of the Act.
  - a) The interim dividends declared by the Board of Directors and paid by the Company during the year is in accordance with section 123 of the Act.
  - b) As per note 40 ii) of the financial statements, the Board of Directors has proposed a final dividend which is subject to approval by the members of the Company in ensuing annual general meeting.
- vi. As per proviso to Rule 3(1) of the Companies (Accounts) Rules, 2014 for maintaining books of account using accounting software which has a feature of recording audit trail (edit log) facility is applicable to the Company with effect from April 1, 2023, and accordingly, reporting under Rule 11(g) of Companies (Audit and Auditors) Rules, 2014 is not applicable for the financial year ended March 31, 2023.

#### From B. K. RAMADHYANI & CO LLP

Chartered Accountants
Firm Registration No. 002878S/S200021

(CA C R Deepak) Partner

Membership No. 215398 UDIN: 23215398BGYCKQ8964

Place: Bangalore Date: May 30, 2023

# **ANNEXURE-A**

# REFERRED TO IN PARAGRAPH 1 UNDER THE HEADING "REPORT ON OTHER LEGAL AND REGULATORY REQUIREMENTS" OF OUR REPORT TO THE MEMBERS OF ASM TECHNOLOGIES LIMITED.

- 1. a) i) The Company has maintained proper records showing full particulars including quantitative details. However, it is in the process of updating details of location/situation of Property, Plant & Equipment ("PPE").
  - ii) The Company has maintained records showing full particulars of intangible assets with its current location.
  - c) Management has informed us that it is in the process of carrying out physical verification of PPE. Management has informed us that adjustments will be made to the books and records upon their completion.
  - d) According to the information and explanation given to us by the Company, title deed of all immovable properties are held in the name of the Company.
  - e) Based on the information and explanation given to us by the Company, it has not revalued any of its PPE or intangible assets.
  - f) Based on the information and explanation given to us by the Company, there are no proceedings initiated or are pending against the Company for holding any benami property under the Benami Transactions (Prohibition) Act, 1988 and rules made thereunder.
- 2. a) The Company doesn't have any inventories during the year, hence clause 3(ii)(a) of the Order is not applicable.
  - b) Based on the information and explanation furnished us by the Company, the Company has been sanctioned working capital limits in excess of Rs. Five crores in aggregate during the year. Differences in respect of statements filed by the company with the banks are reported in note 16(i)(d) of the financial statements.
- 3. The Company has made investments in companies, limited liability partnerships and granted unsecured loans to its subsidiaries.
  - a) According to the information and explanation furnished to us and based on the Company has furnished guarantee and given an unsecured loan to its subsidiaries the details are as under:

Particulars	Guarantees	Loans
Aggregate amount granted / provided during the year to its Subsidiaries	Rs38.32 million	Rs.259.76 million
Balance outstanding as at the balance sheet date	Rs. 156.96 million	Rs.185.79 million

- b) The Company has not made any investments, given guarantees or securities which are prejudicial to in the interest of the Company. Accordingly, provisions of clause 3 (iii)(b) is not applicable.
- c) In respect of loans granted by the Company, the schedule of repayment of principal and payment of interest has been stipulated and the repayments of principal amount and interest are overdue was Rs.12.32 million and Rs.2.21 million respectively as on the balance sheet date.

- d) Loan given to its foreign subsidiary has fallen due during the year including interest amounting to Rs.14.53 million. However, the board of directors of the Company has approved to convert the said loan into equity share capital of the said company pending approval from the authorised dealer of the Company said amount is outstanding as on the balance sheet date.
- e) The Company has not granted any loans or advances in the nature of loans either repayable on demand or without specifying any terms or period of repayment during the year. Hence, reporting under clause 3(iii)(f) is not applicable.
- 4. Based on the information and explanations given to us, the Company has complied with the provisions of sections 185 and 186 in respect of loans granted, investments made and guarantees provided.
- 5. The Company has not accepted any deposits as applicable under the directives issued by the Reserve Bank of India and the provisions of sections 73 to 76 or any other provisions of the Act and rules framed under. Accordingly, the provisions of clause 3(v) of the said Order are not applicable.
- 6. To the best of our knowledge and explanations given to us, the Central Government has not prescribed the maintenance of cost records under sub-section (1) of section 148 of the Act as the Company is not engaged in any manufacture of the goods. Accordingly, the provisions of clause 3(vi) of the said Order are not applicable.
- 7. a) According to the records of the Company, the Company is generally regular in depositing undisputed statutory dues including provident fund, Goods and Service Tax and any other statutory dues to the appropriate authorities as at March 31, 2023 concerned for a period of more than six months from the date they became payable.
  - b) According to the records of the Company and according to the information and explanation given to us, there are certain dues outstanding on account of any disputes in respect of income tax, service tax, customs duty or excise duty or value added tax are as under:

Name of the statute	Nature of dues	Amount (Rs. In million)	Period to which the amount relates	Forum where dispute is pending
The Finance Act, 1994	Service Tax	15.89	June 16, 2005, to September 30, 2009	CESTAT, Bangalore
	Service Tax	19.63	2012 – 13	Commissioner of Service Tax (Appeals)
The Income Tax Act, 1961	Income Tax demand	1.05	2011-12	CIT (A) – NFAC

- 8. According to the information and explanation given to us, there are no transactions not recorded in the books of account, which have been surrendered or disclosed as income during the year in the tax assessment in the Income Tax Act, 1961.
- 9. a. According to the information and explanation furnished to us, the Company has not defaulted in the repayment of borrowings or in the payment of interest thereon.
  - b. Based on the information and explanation furnished to us, the Company has not been declared wilful defaulter by any bank or financial institution or government or any government authority.
  - c. Based on the information and explanation furnished to us by the Company it has used the term loan for the purpose for which it was borrowed.
  - d. On an overall examination of the financial statements of the Company, funds raised on short term basis have, prima facie, not been used during the year for long-term purposes by the Company.

- e. On an overall examination of the financial statements of the Company, the Company has not taken any funds from any entity or person on account of or to meet the obligations of its subsidiaries, associates or joint ventures. Accordingly, provision of clause 3(ix)(e) of the Order is not applicable.
- 10. According to the information and explanation given to us, the Company has not raised by way of initial public offer or follow-on public offer or has made any preferential allotment or private placement of shares or debentures during the year.
- 11. a) According to the information and explanation given to us, there are no frauds reported by the Company or any fraud on the Company by its officers or employees, has been noticed or reported during the year. Accordingly, the provisions of clause 3(xi) (a) of the said Order is not applicable.
  - b) According to the information and explanation given to us, no report under sub-section (12) of section 143 of the Companies Act has been filed in Form ADT-4 as prescribed under rule 13 of Companies (Audit and Auditors) Rules, 2014 with the Central Government, during the year and up to the date of this report
  - c) Based on the information and explanation given to us, there are no whistle blower complaints received by the Company during the year and accordingly, provisions of the clause 3 (xi)(c) of the Order is not applicable.
- 12. The Company is not a Nidhi Company. Accordingly, the provisions of clause 3(xii) of the said Order are not applicable.
- 13. In our opinion and according to the information and explanation given to us and as represented to us by the management, all transactions with the related parties are in compliance with section 177 and 188 of the Act and the details have been disclosed in the Ind AS financial statements as required by the applicable accounting standards.
- 14. a) Based on the information and explanation furnished to us by the Company, it has an adequate internal audit system commensurate with the size and nature of business.
  - b) We have considered, the internal audit reports for the year under audit, issued to the Company during the year and till date, in determining the nature, timing and extent of our audit procedures.
- 15. As represented to us by the management and according to the information and explanation given to us, the Company has not entered into any non-cash transactions with directors or persons connected with him. Accordingly, the provisions of clause 3(xv) of the said Order are not applicable.
- 16. a) In our opinion, the Company is not required to be registered under section 45-IA of the Reserve Bank of India Act, 1934. Accordingly, the provisions of clause 3(xvi)(a), (b) and (c) of the Order is not applicable.
  - b) In our opinion, there is no core investment company within the Group (as defined in the Core Investment Companies (Reserve Bank) Directions, 2016 and accordingly the provisions of the clause 3(xvi)(d) of the Order is not applicable
- 17. The Company has not incurred any cash loss during the year or in the immediately preceding previous year.
- 18. According to the information and explanation furnished to us by the Company, there is no resignation of statutory auditors during the year.
- 19. On the basis of the financial ratios, ageing and expected dates of realisation of financial assets and payment of financial liabilities, other information accompanying the financial statements and our knowledge of the Board of Directors and Management plans and based on our examination of the evidence supporting the assumptions, nothing has come to our attention, which causes us to believe that any material uncertainty

exists as on the date of the audit report indicating that Company is not capable of meeting its liabilities existing at the date of balance sheet as and when they fall due within a period of one year from the balance sheet date. We, however, state that this is not an assurance as to the future viability of the Company. We further state that our reporting is based on the facts up to the date of the audit report and we neither give any guarantee nor any assurance that all liabilities falling due within a period of one year from the balance sheet date, will get discharged by the Company as and when they fall due.

20. There are no unspent amounts towards Corporate Social Responsibility (CSR) on other than ongoing projects requiring a transfer to a Fund specified in Schedule VII to the Companies Act in compliance with second proviso to sub-section (5) of Section 135 of the said Act. Accordingly, reporting under clause 3(xx) (a) and (b) of the Order is not applicable for the year.

#### From B. K. RAMADHYANI & CO LLP

Chartered Accountants
Firm Registration No. 002878S/S200021

(CA C R Deepak)
Partner
Membership No. 215398
UDIN: 23215398BGYCKQ8964

Place: Bangalore Date: May 30, 2023

# **ANNEXURE-B**

REFERRED TO IN PARAGRAPH 2 (f) UNDER THE HEADING "REPORT ON OTHER LEGAL AND REGULATORY REQUIREMENTS" OF OUR REPORT TO THE MEMBERS ASM TECHNOLOGIES LIMITED.

Report on the Internal Financial Controls under Clause (i) of Sub-section 3 of Section 143 of the Companies Act, 2013 ("the Act"):

We have audited the internal financial controls over financial reporting of ASM Technologies Limited ("the Company") as of March 31, 2023, in conjunction with our audit of the Ind AS financial statements of the Company for the year ended on that date.

# Management's Responsibility for Internal Financial Controls:

The Company's management is responsible for establishing and maintaining internal financial controls based on "the internal control over financial reporting criteria established by the Company considering the essential components of internal control stated in the Guidance Note on Audit of Internal Financial Controls Over Financial Reporting issued by the Institute of Chartered Accountants of India". These responsibilities include the design, implementation and maintenance of adequate internal financial controls that were operating effectively for ensuring the orderly and efficient conduct of its business, including adherence to company's policies, the safeguarding of its assets, the prevention and detection of frauds and errors, the accuracy and completeness of the accounting records, and the timely preparation of reliable financial information, as required under the Companies Act, 2013 ("the Act").

#### **Auditors' Responsibility:**

Our responsibility is to express an opinion on the Company's internal financial controls over financial reporting based on our audit. We conducted our audit in accordance with the Guidance Note on Audit of Internal Financial Controls Over Financial Reporting (the "Guidance Note") and the Standards on Auditing, issued by ICAI and deemed to be prescribed under section 143(10) of the Act, to the extent applicable to an audit of internal financial controls, both applicable to an audit of Internal Financial Controls and, both issued by the Institute of Chartered Accountants of India. Those Standards and the Guidance Note require that we comply with ethical requirements and plan and perform the audit to obtain reasonable assurance about whether adequate internal financial controls over financial reporting was established and maintained and if such controls operated effectively in all material respects.

Our audit involves performing procedures to obtain audit evidence about the adequacy of the internal financial controls system over financial reporting and their operating effectiveness. Our audit of internal financial controls over financial reporting included obtaining an understanding of internal financial controls over financial reporting, assessing the risk that a material weakness exists, and testing and evaluating the design and operating effectiveness of internal control based on the assessed risk. The procedures selected depend on the auditor's judgement, including the assessment of the risks of material misstatement of the financial statements, whether due to fraud or error.

We believe that the audit evidence we have obtained is sufficient and appropriate to provide a basis for our audit opinion on the Company's internal financial controls system over financial reporting.

#### Meaning of Internal Financial Controls Over Financial Reporting:

A company's internal financial control over financial reporting is a process designed to provide reasonable assurance regarding the reliability of financial reporting and the preparation of financial statements for external purposes in accordance with generally accepted accounting principles. A company's internal financial control over financial reporting includes those policies and procedures that (1) pertain to the maintenance of records that, in reasonable detail, accurately and fairly reflect the transactions and dispositions of the assets of the company; (2) provide reasonable assurance that transactions are recorded as necessary to permit preparation of financial statements in accordance with generally accepted accounting principles, and that receipts and expenditures of the company are

being made only in accordance with authorizations of management and directors of the company; and (3) provide reasonable assurance regarding prevention or timely detection of unauthorized acquisition, use, or disposition of the company's assets that could have a material effect on the financial statements.

## **Inherent Limitations of Internal Financial Controls Over Financial Reporting:**

Because of the inherent limitations of internal financial controls over financial reporting, including the possibility of collusion or improper management override of controls, material misstatements due to error or fraud may occur and not be detected. Also, projections of any evaluation of the internal financial controls over financial reporting to future periods are subject to the risk that the internal financial control over financial reporting may become inadequate because of changes in conditions, or that the degree of compliance with the policies or procedures may deteriorate.

## **Opinion:**

In our opinion, the Company, in all material respects, has an adequate internal financial controls system over financial reporting and such internal financial controls over financial reporting were operating effectively as at March 31, 2023, based on "the internal control over financial reporting criteria established by the Company considering the essential components of internal control stated in the Guidance Note on Audit of Internal Financial Controls Over Financial Reporting issued by the Institute of Chartered Accountants of India".

#### From B. K. RAMADHYANI & CO LLP

Chartered Accountants Firm Registration No. 002878S/S200021

(CA C R Deepak)
Partner
Membership No. 215398
UDIN: 23215398BGYCKQ8964

Place: Bangalore Date: May 30, 2023

## Standalone Balance Sheet as at March 31, 2023

(All amounts in Indian Rupees millions, except as otherwise stated)

	Particulars	Note no	As at March 31, 2023	As at March 31, 2022
	ASSETS	1		,
(1)	Non-current assets	İ		
( )	(a) Property, Plant and Equipment	3	74.65	65.82
	(b) Intangible assets	4	23.96	0.23
	(c) Financial Assets	5		
	(i) Investments	(i)	252.35	287.21
	(ii) Loans and advances	(ii)	8.78	1.17
	(d) Deferred tax assets (net)	6	26.96	33.45
	(e) Other non-current assets	7	18.07	18.07
	Total Non-current assets		404.77	405.95
(2)	Current assets		10177	100150
(-)	(a) Inventories	8	_	1.11
	(b) Financial Assets		_	1.11
	(i) Investments	9	116.50	111.49
	(ii) Trade receivables	10(i)	612.13	447.32
	(iiv) Cash and cash equivalents	10(i) 10(ii)	3.05	2.68
	(iv) Bank balances other than (iv) above		88.69	73.13
		10(ii)		
	(v) Loans	10(iii)	186.09	139.30
	(vi) Others	10(iv)	15.95	22.37
	(c) Current tax assets (Net)	11	42.24	21.14
	(b) Other current assets	11	43.24	31.15
	Total Current Assets		1,065.65	828.55
	Total Assets		1,470.42	1,234.50
	EQUITY AND LIABILITIES			
	EQUITY			
	(a) Equity Share capital	12	103.00	100.00
	(b) Other Equity	13	746.35	614.02
	Total Equity		849.35	714.02
	LIABILITIES			
(1)	Non-current liabilities			
	(a) Financial Liabilities			
	(i) Borrowings	14	120.10	58.95
	(ii) Lease liabilities	15	17.88	9.15
	(b) Provisions			
	Total Non-current liabilities		137.98	68.10
(2)	Current liabilities			
(-)	(a) Financial Liabilities	16		
	(i) Borrowings	16 (i)	346.59	269.78
	(ii) Lease liabilities	10(1)	9.34	12.24
	(iii) Trade payables	16 (ii)	,	12.2
	(A) total outstanding dues of micro and small enterprises	10 (11)	2.13	0.92
	(B) total outstanding dues of creditors other than micro and small			
	enterprises		30.68	71.09
	(iv) Other financial liabilities	16 (iii)	8.57	7.79
	(b) Other current liabilities	16 (iv)	46.13	67.16
	(c) Provisions	16 (v)	39.65	23.40
	Total Current liabilities		483.09	452.38
	TOTAL EQUITY AND LIABILITIES Summary of significant accounting policies*		1,470.42	1,234.50
	Summary of Significant accounting policies"	1		1
	The accompanying notes are an integral part of the financial	1,2		

For and on behalf of Board of Directors

**ASM Technologies Limited** 

In Accordance with our Report Attached for BK Ramadhyani & Co. LLP Chartered Accountants

Firm Registration No.: 0028785/ S200021

M R Vikram Rabindra Srikantan M Lakshminarayan Shekar Viswanathan CA. C R Deepak Chairman

Managing Director Partner Director Director

Membership No.: 215398

Ramesh Radhakrishnan Preeti Rabindra Narsingh Rathod Vanishree Kulkarni Director Director Chief Financial Officer Company Secretary

Place: Bangalore Date: May 30, 2023

## Statement of Profit and Loss for the period ended March 31, 2023

(All amounts in Indian Rupees millions, except as otherwise stated)

	Particulars	Note no.	Current Year	Previous Year
I	Revenue from operations	17	1,391.50	1,410.71
II	Other income	18	104.85	61.42
	Total Income (i)		1,496.35	1,472.13
	Expenses			
III	Employee benefits expense	19	865.97	936.78
IV	Finance costs	20	38.58	31.35
V	Depreciation and amortization expenses	21	22.96	18.08
VI	Other expenses	22	349.34	300.61
	Total expenses (ii)		1,276.85	1,286.82
VII	Profit/(loss) before tax [(i)- (ii)]		219.50	185.31
VIII	Tax expenses			
	(i) Current tax		59.63	54.93
	(ii) Deferred tax	33	4.78	(8.42)
	(iii) Prior Year tax		-	7.03
	Total tax expense		64.41	53.54
IX	Profit/(Loss) for the year		155.09	131.77
X	Other Comprehensive Income			
	A (i) Items that will not be reclassified to profit or loss Remeasurement of defined benefit plans		1.81	2.34
	(ii) Income tax relating to items that will not be reclassified to profit or loss Deferred tax on remeasurement of defined benefit plans		(0.46)	(0.59)
	B (i) Items that will be reclassified to profit or loss Changes in fair value of investments in equity instruments		4.93	26.39
	(ii) Income tax relating to items that will not be reclassified to profit or loss			
	Deferred tax on fair valuation of investments in equity instruments		(1.24)	(6.64)
			5.04	21.50
XI	Total Comprehensive Income for the year		160.13	153.27
XII	Earnings per equity share [nominal value of share Rs.10 (March 31, 2022: Rs.10)]	23		
	Basic and Diluted		15.06	13.18
	Summary of significant accounting policies The accompanying notes are an integral part of the financial statements.			

For and on behalf of Board of Directors **ASM Technologies Limited** 

In Accordance with our Report Attached for BK Ramadhyani & Co. LLP Chartered Accountants

Firm Registration No.: 0028785/ S200021

M R Vikram Shekar Viswanathan CA. C R Deepak Rabindra Srikantan M Lakshminarayan Chairman

Managing Director Director Director Partner Membership No.: 215398

Ramesh Radhakrishnan Preeti Rabindra Narsingh Rathod Vanishree Kulkarni

Chief Financial Officer Company Secretary Director Director Place: Bangalore Date: May 30, 2023

## Cash Flow Statement for the year ended March 31, 2023

(All amounts in Indian Rupees millions, except as otherwise stated)

	Particulars	Current Year	Previous Year
(A)	Cash flows from operating activities		
	Profit / (loss) before tax	219.50	185.31
	Adjustment to reconcile profit before tax to net cash flows:		
	Depreciation and amortization expense	22.96	18.08
	Finance cost	38.58	31.35
	Interest income	(22.13)	(29.58)
	Dividend income	-	-
	Fair valuation of investments	(11.47)	(4.81)
	Share of profit/loss in LLP	<b>`56.19</b>	16.17
	Provision for diminution in value of investments	-	5.26
	Loss on sale of investments	-	-
	(Profit)/ loss on sale of Property, Plant & Equipment & IP	(0.40)	_
	Operating profit before working capital changes	303.23	221.78
	Movements in working capital:	5 45 4.25	
	Increase/ (decrease) in trade payables	(39.21)	60.74
	Increase/ (decrease) in other current liabilities	(21.04)	(30.79)
	Increase/ (decrease) in other non current Financial liabilities	(21101)	(001.7)
	Decrease / (increase) in inventories	1.11	(1.11)
	Decrease / (increase) in trade receivables	(164.82)	(81.31)
	Decrease / (increase) in other non current assets	(101102)	(01.01)
	Decrease / (increase) in other current assets	(7.61)	(0.05)
	Decrease / (increase) in other financial assets	(46.80)	(133.06)
	Decrease / (increase) in loans and advances	27.50	40.45
	Increase / (decrease) in provisions	(33.27)	33.99
	Cash generated from /(used in) operations	19.09	110.64
	Direct taxes paid, net	47.84	31.55
	Net cash flow from/ (used in) operating activities (A)	(28.75)	79.09
(B)	Cash flows from investing activities	(20.73)	17.07
( <b>D</b> )	Purchase of Property, plant & equipment		
	(including capital work in progress and capital advances)	(36.92)	(7.51)
	Proceeds from sale of Property Plant & equipment	0.40	_
	Purchase of non current investments	9.94	(27.99)
	Amount received from non current investments	<i>7.7</i> 4	0.35
	Purchase of current investments	_	(15.50)
	Proceeds from sale of current investments	-	(13.30)
	(Increase)/decrease in other bank balances	(15.56)	(1.46)
	Dividend received	(13.30)	(1.40)
	Interest received	28.55	17.49
	Net cash flow from/ (used in) investing activities (B)	(33.47)	(34.62)
(C)	Cash flows from financing activities	(33.47)	(34.02)
(C)	Proceeds from long-term borrowings		
		31.85	-
	Proceeds from issue of equity shares (rights issue) Repayment of long-term borrowings	81.20	(10.00)
		(10.77)	(18.98) (10.37)
	Lease payments Increase/(decrease) of short-term borrowings, net	(12.77) 56.75	(10.37) 102.50
			102.59
	Interest paid	(38.72)	(31.44)
	Dividends paid (including tax on dividend)	(55.72)	(89.36)
(D)	Net cash flow from/ (used in) in financing activities (C)	62.59	(47.56)
(D)	Net increase/(decrease) in cash and cash equivalents (A + B + C)	0.37	(3.09)
(E)	Cash and cash equivalents at the beginning of the year	2.68	5.77
(F)	Cash and cash equivalents at the end of the year	3.05	2.68
	The Company has followed indirect cashflow method as per IND AS 7	In Accordance with o	

For and on behalf of Board of Directors

**ASM Technologies Limited** 

In Accordance with our Report Attached for BK Ramadhyani & Co. LLP

Chartered Accountants

Firm Registration No.: 0028785/ S200021

Rabindra Srikantan M Lakshminarayan Shekar Viswanathan CA. C R Deepak Managing Director Director Director

Partner

Membership No.: 215398 Narsingh Rathod Vanishree Kulkarni

Ramesh Radhakrishnan Preeti Rabindra Chief Financial Officer Company Secretary Director Director

Place: Bangalore Date: May 30, 2023

M R Vikram

Chairman

## Statement of Changes in Equity for the year ended March 31, 2023

(All amounts in Indian Rupees millions, except as otherwise stated)

## a. Equity Share Capital

## **Current Reporting Period:**

Particulars	Rs. In millions
Balance at the beginning of the current reporting period	100.00
Changes in Equity Share Capital due to prior period errors	-
Restated balance at the beginning of the current reporting period	100.00
Changes in Equity Share Capital during the current year	3.00
Balance at the end of the current reporting period	103.00
Previous Reporting Period:	
Particulars	Rs. In millions
Balance at the beginning of the current reporting period	100.00
Changes in Equity Share Capital due to prior period errors	-
Restated balance at the beginning of the current reporting period	100.00
Changes in Equity Share Capital during the current year	-
Balance at the end of the current reporting period	100.00

## b. Other Equity

## **Current Reporting Period:**

Particulars	General Reserve	Securities Premium	Capital Reserve	Retained earnings	Other Comprehensive Income	Total
As at March 31, 2022	93.00	-	0.33	502.30	18.39	614.02
Profit/(loss) for the year	-	32.00	-	155.08	5.05	192.13
Other Comprehensive income	-	-	-	-	-	-
Dividend declared during the year	-	-	-	(56.65)	-	(56.65)
Utilized during they year for rights issue	-	(3.15)	-	-	-	(3.15)
Transfer to retained earnings	-	-	-	-	-	-
As at March 31, 2023	93.00	28.85	0.33	600.73	23.44	746.35

## **Previous reporting period:**

Particulars	General Reserve	Securities Premium	Capital Reserve	Retained earnings	Other Comprehensive Income	Total
As at March 31, 2021	93.00	-	0.33	460.53	(3.11)	550.75
Profit/(loss) for the year	-	-	-	131.77	21.50	153.27
Other Comprehensive income	-	-	-	-	-	-
Dividend declared during the year	-	-	-	(90.00)	-	(90.00)
Utilized during the year for Bonus Issue	-	-	-	-	-	-
Transfer to retained earnings	-	-	-	-	-	-
As at March 31, 2022	93.00	-	0.33	502.30	18.39	614.02

## i) General Reserve:

The general reserve is a free reserve which is used from time to time to transfer profits from retained earnings for appropriation purposes. As the general reserve is created by a transfer from one component of equity to another and is not an item of other comprehensive income. An amount of Rs. 17 million has been utilised for issue of bonus shares during the year 2020-21.

#### ii) Security Premium:

Securities premium is used to record the premium on issue of shares. The reserve is utilised in accordance with the provisions of section 52 of the Companies Act, 2013. Additional reserve of Rs. 28.85 million has been created due to Rights Issue of shares.

## iii) Capital Reserve:

Capital Reserve is created on forfeiture of equity shares issued by the Company.

## iv) Retained Earnings:

It comprises of the accumulated profits/(loss) of the Company.

For and on behalf of Board of Directors **ASM Technologies Limited** 

In Accordance with our Report Attached for **BK Ramadhyani & Co. LLP** Chartered Accountants Firm Registration No.: 0028785/ S200021

M R Vikram Rabindra Srikantan M Lakshminarayan Shekar Viswanathan CA. C R Deepak

Chairman Managing Director Director Director Partner
Membership No.: 215398

Ramesh RadhakrishnanPreeti RabindraNarsingh RathodVanishree KulkarniDirectorChief Financial OfficerCompany Secretary

Place: Bangalore Date: May 30, 2023

## Notes to Standalone Financial Statements for the year ended March 31, 2023

#### 1 CORPORATE INFORMATION:

ASM Technologies Limited ("the Company") is a company incorporated under the Companies Act, 1956 and is a pioneer in providing world class consulting services in areas of Engineering services and Product Engineering services with successful offshore development & support centres in India and overseas for its global clientele. The shares of the Company is listed in Bombay Stock Exchange. The financial statements have been approved by the Board of Directors of the Company in their meeting held on May 30, 2023.

#### 2 SIGNIF2ICANT ACCOUNTING POLICIES:

#### 2.1 Basis of Preparation:

In accordance with the notification issued by the Ministry of Corporate Affairs, the Company has adopted Indian Accounting Standards ('Ind AS') notified under the Companies (Indian Accounting Standards) Rules, 2015 with effect from April 1, 2017. The financial statements of the Company are prepared and presented in accordance with Ind AS.

The financial statements have been prepared on the historical cost basis, except for certain financial instruments which are measured at fair values at the end of each reporting period, as explained in the accounting policies below. Historical cost is generally based on the fair value of the consideration given in exchange for goods and services.

#### 2.2 Summary of significant accounting policies:

## a) Use of Estimates:

The preparation of financial statements in conformity with Ind AS requires the management to make judgements, estimates and assumptions that affect the reported amounts of revenues, expenses, assets and liabilities and the disclosure of contingent liabilities, at the end of the reporting period. Although these estimates are based on the management's best knowledge of current events and actions, uncertainty about these assumptions and estimates could result in the outcomes requiring a material adjustment to the carrying amounts of assets or liabilities in future periods. Any revision to accounting estimates is recognized prospectively.

#### b) Current versus non-current classification:

The Company presents assets and liabilities in the balance sheet based on current/non-current classification.

An asset is treated as current when it is:

- Expected to be realised or intended to be sold or consumed in normal operating cycle.
- Held primarily for the purpose of trading
- Expected to be realised within twelve months after the reporting period, or
- Cash or cash equivalent unless restricted from being exchanged or used to settle a liability for at least twelve months after the reporting period

All other assets are classified as non-current.

A liability is treated as current when:

- It is expected to be settled in normal operating cycle
- It is held primarily for the purpose of trading
- It is due to be settled within twelve months after the reporting period, or

- There is no unconditional right to defer the settlement of the liability for at least twelve months after the reporting period

All other liabilities are classified as non-current.

Deferred tax assets/ liabilities are classified as non-current assets/ liabilities.

## c) Property, Plant & Equipment:

Property, plant and equipment ("PPE") are stated at the cost of acquisition less accumulated depreciation and write down for, impairment if any. Direct costs are capitalised until the assets are ready to be put to use. Subsequent costs are included in the asset's carrying amount or recognized as a separate asset, as appropriate, only when it is probable that future economic benefits associated with the item will flow to the entity and the cost of the item can be measured reliably. All other expenses on existing assets, including day-to-day repair and maintenance expenditure and cost of replacing parts, which do not meet the definition of PPE as per Ind AS 16 are charged to the statement of profit and loss for the period during which such expenses are incurred

Gains or losses arising from de-recognition of PPE are measured as the difference between the net disposal proceeds and the carrying amount of PPE and are recognized in the statement of profit and loss when the PPE is derecognized.

## d) Depreciation:

Depreciation is provided on straight-line method as per the rates specified in schedule II of the Companies Act, 2013 ("the Act"). Depreciation for the assets purchased/sold during the year is proportionately charged. The assets' residual values and useful lives are reviewed at each financial year end or whenever there are indicators for revision, and adjusted prospectively.

## e) Investment Properties:

Investment property represents properties held for rental yields and/or for capital appreciation or both rather than for:

- (a) use in the production or supply of services or for administrative purposes; or
- (b) sale in the ordinary course of business.

Investment property is stated at the cost of acquisition less accumulated depreciation.

Subsequent costs are included in the asset's carrying amount or recognized as a separate asset, as appropriate, only when it is probable that future economic benefits associated with the item will flow to the entity and the cost of the item can be measured reliably. All other expenses on existing assets, including day-to-day repair and maintenance expenditure and cost of replacing parts, which do not meet the definition of Investment Property as per Ind AS 40 are charged to the statement of profit and loss for the period during which such expenses are incurred.

## f) Intangible Assets:

Intangible assets acquired separately are measured on intial cost. Subsequently, carried at cost less accumulated amortization and accumulated impariment losses, if any.

Intangible assets comprising of computer software is amortised on a over a period of three years as estimated by the management.

Gains or losses arising from de-recognition of an intangible asset are measured as a difference between the net disposal proceeds and the carrying amount of the asset and are recognised in the statement of profit or loss when asset is derecognised.

#### g) Leases:

Where Company is a Lessee:

The Company's lease asset classes primarily consist of leases for buildings. The Company assesses whether a contract contains a lease, at inception of a contract. A contract is, or contains, a lease if the contract conveys the right to control the use of an identified asset for a period of time in exchange for consideration. To assess whether a contract conveys the right to control the use of an identified asset, the Company assesses whether:

- (i) the contact involves the use of an identified asset
- (ii) the Company has substantially all of the economic benefits from use of the asset through the period of the lease
- (iii) the Company has the right to direct the use of the asset.

At the date of commencement of the lease, the Company recognizes a right-of-use asset ("ROU") and a corresponding lease liability for all lease arrangements in which it is a lessee, except for leases with a term of twelve months or less (short-term leases) and low value leases. For these short-term and low value leases, the Company recognizes the lease payments as an operating expense on a straight-line basis over the term of the lease.

Certain lease arrangements includes the options to extend or terminate the lease before the end of the lease term. ROU assets and lease liabilities includes these options when it is reasonably certain that they will be exercised.

The lease liability is initially measured at amortized cost at the present value of the future lease payments. The lease payments are discounted using the interest rate implicit in the lease or, if not readily determinable, using the incremental borrowing rates in the country of domicile of these leases. Lease liabilities are remeasured with a corresponding adjustment to the related right of use asset if the Company changes its assessment if whether it will exercise an extension or a termination option.

Lease liability and ROU asset have been separately presented in the Balance Sheet and lease payments have been classified as financing cash flows.

The borrowing rate applied to lease liabilities for discounting is 12.55%

## h) Employee Benefits:

(i) Short term employee benefits:

The employee benefits payable wholly within twelve months of rendering the service are classified as short term employee benefits. Benefits such as salaries, leave travel allowance, short term compensated absences etc. and the expected cost of bonus are recognised in the period in which the employee renders the related service.

#### (ii) Defined Benefit Plans:

Gratuity, which is a defined benefit plan, is accrued based on an independent actuarial valuation, which is done based on project unit credit method as at the balance sheet date. The Company recognizes the net obligation of a defined benefit plan in its balance sheet as an asset or liability. Gains and losses through re-measurements of the net defined benefit liability/ (asset) are recognized in other comprehensive income. In accordance with Ind AS, re-measurement gains and losses on defined benefit plans recognized in OCI are not to be subsequently reclassified to statement of profit and loss. As required under Ind AS compliant Schedule III, the Company recognizes re-measurement gains and losses on defined benefit plans (net of tax) to retained earnings.

The Company doesn't have a policy for encashment of leave

## i) Revenue Recognition:

The Company derives revenues primarily from IT related services. Effective April 01,2018, the Company has adopted Ind AS 115, "Revenue from Contracts with Customers". Revenue is recognized upon transfer of control of promised services to customers in an amount that refelects the considereation we expect to receive in for those services.

Revenue on time-and-material contracts are recognized as the related services are performed and revenue from the end of the last invoicing to the reporting date is recognized as unbilled revenue. Revenue from fixed-price, fixed-time frame contracts, where the performance obligations are satisfied over time and where there is no uncertainty as to measurement or collectability of consideration, is recognized as per the percentage-of-completion method. When there is uncertainty as to measurement or ultimate collectability, revenue recognition is postponed until such uncertainty is resolved. Efforts or costs expended have been used to measure progress towards completion as there is a direct relationship between input and productivity.

The Company recognised incentive from government in respect of Service Exports from India Scheme based on claim lodged by the Company.

## *j)* Taxation:

Income tax expense comprises current tax expense and the net change in the deferred tax asset or liability during the year. Current and deferred tax are recognized in statement of profit or loss, except when they relate to items that are recognized in other comprehensive income or directly in equity, in which case, the current and deferred tax are also recognized in other comprehensive income or directly in equity, respectively.

Current income tax expense comprises taxes on income from operations in India and in foreign jurisdictions. Income tax payable in India is determined in accordance with the provisions of the Income Tax Act, 1961. Tax expense relating to foreign operations is determined in accordance with tax laws applicable in countries where such operations are domiciled. Minimum Alternative Tax (MAT) paid in accordance with the tax laws in India, which gives rise to future economic benefits in the form of adjustment of future income tax liability, is considered as an asset if there is convincing evidence that the Company will pay normal income tax in future years. Accordingly, MAT is recognised as an asset in the balance sheet when the asset can be measured reliably and it is probable that the future economic benefit associated with the assets will fructify.

Deferred income tax is recognized on temporary differences at the balance sheet date between the tax bases of assets and liabilities and their carrying amounts for financial reporting purposes, except when the deferred income tax arises from the initial recognition of goodwill or an asset or liability in a transaction that is not a business combination and affects neither accounting nor taxable profit or loss at the time of the transaction.

Deferred income tax assets are recognized for all deductible temporary differences, carry forward of unused tax credits and unused tax losses, to the extent that it is probable that taxable profit will be available against which the deductible temporary differences, and the carry forward of unused tax credits and unused tax losses can be utilized.

The carrying amount of deferred income tax assets is reviewed at each balance sheet date and reduced to the extent that it is no longer probable that sufficient taxable profit will be available to allow all or part of the deferred income tax asset to be utilized.

Deferred income tax assets and liabilities are measured at the tax rates that are expected to apply in the period when the asset is realized or the liability is settled, based on tax rates (and tax laws) that have been enacted or substantively enacted at the balance sheet date.

#### k) Inventories:

Inventories are valued at cost determined on weighted average basis or net realizable values whichever is lower.

## l) Foreign Currency Transactions:

Functional Currency:

The functional currency of the Company is the Indian rupee.

Transactions and translations:

Foreign currency transactions are recorded at exchange rates prevailing on the date of the transaction. Foreign currency denominated monetary assets and liabilities are restated into the functional currency using exchange rates prevailing on the balance sheet date. Gains and losses arising on settlement and restatement of foreign currency denominated monetary assets and liabilities are included in the statement of profit and loss.

## m) Provisions, Contingent liabilities and Contingent assets:

A provision is recognized when an enterprise has a present obligation (legal or constructive) as result of past event and it is probable that an outflow of embodying economic benefits of resources will be required to settle a reliably assessable obligation. Provisions are determined based on best estimate required to settle each obligation at each balance sheet date. If the effect of the time value of money is material, provisions are discounted using a current pretax rate that reflects, when appropriate, the risks specific to the liability. When discounting is used, the increase in the provision due to the passage of time is recognised as a finance cost.

Provisions for onerous contracts, i.e. contracts where the expected unavoidable costs of meeting obligations under a contract exceed the economic benefits expected to be received, are recognized when it is probable that an outflow of resources embodying economic benefits will be required to settle a present obligation as a result of an obligating event, based on a reliable estimate of such obligation.

A contingent liability is a possible obligation that arises from past events whose existence will be confirmed by the occurrence or non-occurrence of one or more uncertain future events beyond the control of the Company or a present obligation that is not recognized because it is not probable that an outflow of resources will be required to settle the obligation. A contingent liability also arises in extremely rare cases where there is a liability that cannot be recognized because it cannot be measured reliably. The Company does not recognize a contingent liability but discloses its existence in the financial statements. A contingent asset is never recognised but only disclosed in the financial statements.

## n) Segment reporting policies:

Identification of segments:

Operating Segments are identified on the basis of internal reports about components of the group that are regularly reviewed by the chief operating decision maker (CODM) in order to allocate resources to the segments and to assess their performance in accordance with Ind AS 108, Operating Segments. Since CODM evaluates Company's performance at a geographic segment level, operating segment information is accordingly given at geographic level.

#### o) Financial Instruments:

Financial assets and liabilities are recognized when the Company becomes a party to the contractual provisions of the instrument. Financial assets and liabilities are initially measured at fair value. Transaction costs that are directly attributable to the acquisition or issue of financial assets and financial liabilities (other than financial assets and financial liabilities at

fair value through profit or loss) are added to or deducted from the fair value measured on initial recognition of financial asset or financial liability.

## i) Cash & Cash equivalents:

The Company considers all highly liquid financial instruments, which are readily convertible into known amounts of cash that are subject to an insignificant risk of change in value and having original maturities of three months or less from the date of purchase, to be cash equivalents. Cash and cash equivalents consist of balances with banks which are unrestricted for withdrawal and usage.

## ii) Financial assets at amortized cost:

Financial assets are subsequently measured at amortized cost if these financial assets are held within a business whose objective is to hold these assets in order to collect contractual cash flows and the contractual terms of the financial asset give rise on specified dates to cash flows that are solely payments of principal and interest on the principal amount outstanding.

## iii) Financial assets at fair value through other comprehensive income:

Financial assets are measured at fair value through other comprehensive income if these financial assets are held within a business whose objective is achieved by both collecting contractual cash flows and selling financial assets and the contractual terms of the financial asset give rise on specified dates to cash flows that are solely payments of principal and interest on the principal amount outstanding.

## iv) Financial assets at fair value through profit or loss:

Financial assets are measured at fair value through profit or loss unless it is measured at amortized cost or at fair value through other comprehensive income on initial recognition. The transaction costs directly attributable to the acquisition of financial assets and liabilities at fair value through profit or loss are immediately recognized in statement of profit and loss.

## v) Financial liabilities:

Financial liabilities are subsequently carried at amortized cost using the effective interest method, except for contingent consideration recognized in a business combination which is subsequently measured at fair value through profit or loss. For trade and other payables maturing within one year from the balance sheet date, the carrying amounts approximate fair value due to the short maturity of these instruments.

## vi) De-recognition of financial instruments:

The Company derecognizes a financial asset when the contractual rights to the cash flows from the financial asset expire or it transfers the financial asset and the transfer qualifies for de-recognition under Ind AS 109. A financial liability (or a part of a financial liability) is derecognized when the obligation specified in the contract is discharged or cancelled or expires.

#### vii) Fair value of financial instruments:

Indetermining the fair value of its financial instruments, the Company uses following hierarchy and assumptions that are based on market conditions and risks existing at each reporting date. Fair value hierarchy:

All assets and liabilities for which fair value is measured or disclosed in the financial statements are categorized within the fair value hierarchy, described as follows, based on

the lowest level input that is significant to the fair value measurement as a whole:

- → Level 1 Quoted (unadjusted) market prices in active markets for identical assets or liabilities
- → Level 2 Valuation techniques for which the lowest level input that is significant to the fair value measurement is directly or indirectly observable
- → Level 3 Valuation techniques for which the lowest level input that is significant to the fair value measurement is unobservable

For assets and liabilities that are recognized in the financial statements on a recurring basis, the Company determines whether transfers have occurred between levels in the hierarchy by re-assessing categorization (based on the lowest level input that is significant to the fair value measurement as a whole) at the end of each reporting period.

#### viii) Investments in subsidiary:

Investments in subsidiary is carried at cost.

## p) Impairment:

#### i) Financial assets:

The Company assesses at each date of balance sheet whether a financial asset or a group of financial assets is impaired. Ind AS 109 requires expected credit losses to be measured through a loss allowance. The Company recognises lifetime expected losses for all contract assets and / or all trade receivables that do not constitute a financing transaction. For all other financial assets, expected credit losses are measured at an amount equal to the 12-month expected credit losses or at an amount equal to the life time expected credit losses if the credit risk on the financial asset has increased significantly since initial recognition.

## ii) Non-financial assets:

Tangible and Intangible assets: PPE, intangible assets and investment property with finite life are evaluated for recoverability whenever there is any indication that their carrying amounts may not be recoverable. If any such indication exists, the recoverable amount (i.e. higher of the fair value less cost to sell and the value-in-use) is determined on an individual asset basis unless the asset does not generate cash flows that are largely independent of those from other assets. In such cases, the recoverable amount is determined for the cash generating unit (CGU) to which the asset belongs. If the recoverable amount of an asset (or CGU) is estimated to be less than its carrying amount, the carrying amount of the asset (or CGU) is reduced to its recoverable amount. An impairment loss is recognised in the statement of profit and loss.

## *q)* Cashflow Statement:

Cash flows are reported using the indirect method, whereby profit for the period is adjusted for the effects of transactions of a non-cash nature, any deferrals or accruals of past or future operating cash receipts or payments and item of income or expenses associated with investing or financing cash flows. The cash flows from operating, investing and financing activities of the Company are segregated. The Company considers all highly liquid investments that are readily convertible to known amounts of cash to be cash equivalents.

#### 2.3 Significant accounting judgements, estimates and assumptions:

The preparation of the Company's financial statements requires management to make judgements, estimates and assumptions that affect the reported amounts of revenues, expenses, assets and

liabilities, and the accompanying disclosures, and the disclosure of contingent liabilities. Uncertainty about these assumptions and estimates could result in outcomes that require a material adjustment to the carrying amount of assets or liabilities affected in future periods.

## a) Judgements:

In the process of applying the Company's accounting policies, management has made the following judgements, which have the most significant effect on the amounts recognized in the financial statements:

#### (b) Estimates and assumptions:

The key assumptions concerning the future and other key sources of estimation uncertainty at the reporting date, that have a significant risk of causing a material adjustment to the carrying amounts of assets and liabilities within the next financial year, are described below. The Company based its assumptions and estimates on parameters available when the financial statements were prepared. Existing circumstances and assumptions about future developments, however, may change due to market changes or circumstances arising that are beyond the control of the Company. Such changes are reflected in the assumptions when they occur.

#### Defined benefit plans - Gratuity

The cost of the defined benefit gratuity plan and other post-employment medical benefits and the present value of the gratuity obligation are determined using actuarial valuations. An actuarial valuation involves making various assumptions that may differ from actual developments in the future. These include the determination of the discount rate, future salary increases and mortality rates. Due to the complexities involved in the valuation and its long-term nature, a defined benefit obligation is highly sensitive to changes in these assumptions. All assumptions are reviewed at each reporting date.

The parameter most subject to change is the discount rate. In determining the appropriate discount rate for plans operated in India, the management considers the interest rates of government bonds

The mortality rate is based on publicly available mortality tables. Those mortality tables tend to change only at interval in response to demographic changes. Future salary increases are based on expected future inflation rates and expected salary increase thereon.

Notes to financial statements for the year ended March 31, 2023 (All amounts in Indian Rupees millions, except as otherwise stated)

3. PROPERTY, PLANT AND EQUIPMENT:

S. FROFERIT, FLANTAND EQUIPMENT:	LQUILIME			Flootning	D	9#g			Dight to	
	(freehold)	Building	Computers	fittings	& fixtures	Equipment	Vehicles	Generator	esi nese	Total
Cost										
As at April 1, 2021	20.51	11.76	22.13	2.85	9.94	6.01	7.06	0.56	19.29	100.11
Additions	1	1	7.31	ı	0.10	0.10	1	ı	30.65	38.16
Disposals	1		1	1	ı	,	1	ı	1	ı
Other Adjustments					1		1		1	1
As at March 31, 2022	20.51	11.76	29.44	2.85	10.04	6.11	7.06	0.56	49.94	138.27
Additions	1		89.8	ı	0.29	0.38	2.57	ı	18.60	30.52
Disposals	1		ı	ı	ı		(1.57)	ı	ı	(1.57)
Other Adjustments	•			ı				,	,	ı
As at March 31, 2023	20.51	11.76	38.12	2.85	10.33	6.49	8.06	0.56	68.54	167.22
Depreciation/Amortisation										
As at April 1, 2021	•	1.19	18.13	2.23	6.02	3.89	4.29	0.56	18.34	54.65
Charge for the year	ı	0.27	3.30	0.37	1.35	69.0	0.63	ı	11.19	17.80
Disposals	ı	ı	ı	ı	ı	ı	ı	ı	ı	ı
Other Adjustment	٠		ı	ı		ı		,		1
At March 31, 2022		1.46	21.43	2.60	7.37	4.58	4.92	0.56	29.53	72.45
Charge for the year	•	0.27	5.78	0.20	0.81	0.64	0.75		13.24	21.69
Disposals	1		ı	ı	,	ı	(1.57)	ı	ı	(1.57)
Other Adjustment	-									•
At March 31, 2023	•	1.73	27.21	2.80	8.18	5.22	4.10	0.56	42.77	92.57
Net Block										
At March 31, 2022	20.51	10.30	8.01	0.25	2.67	1.53	2.14	•	20.41	65.82
At March 31, 2023	20.51	10.03	10.91	0.05	2.15	1.27	3.96	1	25.77	74.65

**Notes:** 1. The Company has not revalued its PPE during the year or previous years.

<sup>2.</sup> The Company has title deeds of all its immovable properties.

## **INTANGIBLES:**

Particulars	Computer Software	Total
Cost		
As at April 1, 2021	14.09	14.09
Additions	-	-
Disposals	-	-
As at March 31, 2022	14.09	14.09
Additions	25.00	25.00
Disposals	-	-
Other Adjustments	-	-
As at March 31, 2023	39.09	39.09
Depreciation/Amortisation		
At April 1, 2021	13.58	13.58
Charge for the year	0.28	0.28
Disposals	-	-
Other Adjustment	-	-
At March 31, 2022	13.86	13.86
Charge for the year	1.27	1.27
Disposals		-
Other Adjustment		-
At March 31, 2023	15.13	15.13
Net Block		
At March 31, 2022	0.23	0.23
At March 31, 2023	23.96	23.96

## **5. NON CURRENT FINANCIAL ASSETS:**

## **Details of Investments**

	Name of the Company		As at March 31, 2023		As at March 31, 2022	
			No of Shares	Amount	No of Shares	Amount
(i)	No	n Current Investments:				
	1)	Investments In Equity Instruments				
	A)	Investments in equity instruments of Subsidiaries and Joint ventures: - Unquoted carried at cost				
		In Subsidiaries				
	i)	ASM Digital Technologies Pte Ltd (previously known as Advanced Synergic Pte Ltd.,) Singapore of SGD 1 each	10,00,000	34.52	10,00,000	34.52
	ii)	ASM Digital Technologies Inc (Previously known as Pinnacle Talent Inc.), USA of USD 0.01 each	1,60,00,000	9.94	1,60,00,000	9.94
	iii)	ASM Technologies Kabushiki Kaisha, Japan of JPY 100 each	10,000	0.64	10,000	0.64
	iv)	<ul> <li>- in a limited liability partnership firm:</li> <li>R V Forms &amp; Gears LLP (Refer Note below)</li> <li>- in Capital account</li> <li>- in Current account</li> </ul>		21.50 (86.47)		21.50 (30.12)
	v)	ASM Digital Engineering Private Limited, Bangalore of Rs.10/- each	39,99,971	127.75	39,99,971	127.75
		In Joint Ventures:				
		ASM HHV Engineering Pvt Ltd equity share of Rs.10/- each	3,50,001	3.50	2,50,001	2.50
	B)	Investments in fair value through Other Comprehensive Income - In Venture Capital Fund				
	i)	Ideaspring Capital Future Now		52.71		48.02
	ii)	Ideaspring Capital Future Now II		13.57		4.23
	C)	Investments in equity instruments in others: (Fairvalue through OCI)				
		Baro Vehicles Limited, UK (GBP 0.0001) each	7,376	5.26	7,376	5.26
	D)	Investments in fair value through profit & loss Investments in compulsory convertible preference shares (Unquoted)				
		Lavelle Networks Private Limited of Rs.10 each <i>Investment in LLC</i>	6,873	71.98	6,873	65.52
		Interoperable Security LLC, USA (Previously known as Poly Logyx LLC)		12.65		12.65
		Total		267.55		302.41
		Less: Provision for dimunition in value of investments		15.20		15.20
				252.35		287.21

Add	ditional Information:		
i)	Aggregate amount of unquoted investments	267.55	302.41
ii)	Categorywise Non current investment:		
	Financial assets carried at amortised cost	96.18	151.53
	Financial assets measured at fair value through Profit & Loss	84.63	78.17
	Financial assets measured at fair value through Other Comprehensive Income	71.54	57.51
	Total non current investment	252.35	287.21

## Additional information:

## Details of investments made in the capital of partnership firm:

a)			As at March	31, 2023	As at March	1 31, 2022
	Name of the firm	Name of the Partner	Partner's Capital	Profit Sharing Ratio (%)	Partner's Capital	Profit Sharing Ratio (%)
	RV Forms & Gears LLP	ASM Technologies Limited (the Company)	21.50	70.00%	21.50	70.00%
		Regi Varghese	1.57	29.99%	1.57	29.99%
		Susan Varghese	0.03	0.01%	0.03	0.01%
b)			As at March	31, 2023	As at Marcl	1 31, 2022
	Name of the firm		Partner's	Profit	Partner's	Profit
		Name of the Partner	Capital	Sharing	Capital	Sharing
				Ratio (%)		Ratio (%)
	Interoperable Security LLC (Previously known as	ASM Technologies Limited (the Company)	1,12,841.00	5.03%	1,12,841.00	5.03%
	PolyLogyx LLC)	Sridhar Jayanthi	53,855.00	58.69%	53,855.00	58.69%
		Atul Kabra	-	33.07%	-	33.07%
		Bhagyajyothi P Makam	21,119	0.91%	21,119	0.91%
		Rajesh Ambareesh Rajah	26,397	1.15%	26,397	1.15%
		Kailashnath Dornadula	26,397	1.15%	26,397	1.15%
(ii)	Loans & Advanced (Unsec	cured and considered good	l)			
	Particulars		As at March	31, 2023	As at Marcl	1 31, 2022
	Security Deposits		8.78	3	1.1	7
	Total		8.78	3	1.1	7

(All amounts in Indian Rupees millions, except as otherwise stated)

## 6 DEFERRED TAX

	Particulars	As at March 31, 2023	As at March 31, 2022
i)	Deferred tax liability:		
a)	On account of depreciation on PPE	1.99	-
b)	On account of timing differences in recognition of expenditure	6.85	5.38
(c)	On account of timing differences in recognition of value of		
	investments	5.86	10.90
	Total (a)	14.70	16.28
ii) l	Deferred tax asset:		
a) (	On account of depreciation on PPE	-	0.58
b) (	On account of timing differences in recognition of expenditure	41.66	49.15
	Total (b)	41.66	49.73
Net	Deferred tax (liability)/asset (a)-(b)	26.96	33.45

## 7 OTHER NON CURRENT ASSETS

Particulars	As at March 31, 2023	As at March 31, 2022
i) Advance payment of tax (net of provision for tax)	-	-
ii) Export incentive receivable	11.11	11.11
iii) Disputed taxes paid	6.96	6.96
Total	18.07	18.07

## 8 INVENTORIES (AT COST)

Particulars	As at March 31, 2023	As at March 31, 2022
Work in progress	-	1.11
Total	-	1.11

## 9 FINANCIAL ASSETS:

		As at March 31, 2023		As at Ma	rch 31, 2022	
		No of Units	Rs.	No of Units	Rs.	
i)	Investment - fair value through statement of Profit & Loss Investments in Mutual Funds:			2 17		
i)	SBI Short Term Debt Fund*	18,73,747	50.84	18,73,747	48.80	
ii)	SBI Corporate Bond Fund*	50,19,196	65.57	17,31,321	62.60	
iii)	ICICI Prudential Value Discovery Fund	8,533	0.09	8,706	0.09	
	Total		116.50		111.49	
	Aggregate Carrying value of quoted Investments		116.50		111.49	
	Aggregate Market value of quoted Investments		116.50		111.49	

<sup>\*</sup> Above investment is held as margin for loans taken by the Company.

## 10 FINANCIAL ASSETS

Particulars	As at March 31, 2023	As at Marcl 31, 2022
Trade Receivables		
-Receivable from related parties	281.76	148.7
- Others	333.97	302.1
	615.73	450.9
Less: Allowance for bad & doubtful trade receivables	(3.60)	(3.60
	612.13	447.3
-Trade Receivables Ageing Schedule:		
a) Outstanding for the following periods from due date of payment		
Less than 6 Months	187.62	211.8
6 Months - 1 Year	35.26	18.4
1 - 2 Years	0.11	0.7
2 - 3 Years	_	2.4
More than 3 Years	7.65	1.7
	230.64	235.2
b) Receivables from related parties		
Less than 6 Months	93.95	65.3
6 Months - 1 Year	123.61	16.6
1 - 2 Years	31.48	22.2
2 - 3 Years	20.76	11.9
More than 3 Years	11.97	7.6
	281.77	123.8
c) Unbilled Revenue Ageing Schedule:		
i) Unbilled for the following periods		
Less than 6 Months	92.75	66.8
6 Months - 1 Year	_	
1 - 2 Years	_	
2 - 3 Years	_	
More than 3 Years	_	
	92.75	66.8
ii) Unbilled pertaining to related parties		
Less than 6 Months	10.57	24.9
6 Months - 1 Year	_	
1 - 2 Years	_	
2 - 3 Years	_	
More than 3 Years	_	
The state of the s	10.57	24.9
Total (i+ii)	103.32	91.8
Total (a+b+c)	615.73	450.9

	Particulars	As at March 31, 2023	As at March 31, 2022
ii)	Cash and Bank Balance		
	a) Cash and cash equivalents:-		
	i) Balance with Banks#		
	- In current accounts	2.15	2.67
	ii) Cash on hand	_	0.01
	iii) Cheques on hand	0.90	
		3.05	2.68
	b) Bank Balances other than cash & cash equivalents		
	- In unpaid dividends accounts	9.79	7.64
	-in fixed deposit*	78.90	65.49
		88.69	73.13
	Total	91.74	75.81
	Bank balance includes: Held as margin money/security against borrowings/guarantees/other com * Deposit of Rs. 15 million has been given security for the overdraft factors and Gears LLP.  # The above balances are subject to confirmation of balances.		bsidiary RV
iii)	Loans (Unsecured, considered good)		
	Security Deposit	0.30	6.38
	Loans to subsidiaries	185.79	132.92
	Total	186.09	139.30
iv)	Other Financial Assets		
	Interest receivable on deposits	4.28	5.46
	Interest receivable on advances to related related parties	11.67	16.91
	Total	15.95	22.37

## 11. OTHER CURRENT ASSETS

Particulars	As at March 31, 2023	As at March 31, 2022
(i) Advances other than capital advances		
(a) Security deposits	_	-
(b) Advance to supplier	141.48	178.24
Less: Allowance for doubtful advances	(121.87)	(161.46)
Total (i)	19.61	16.78
(c) Advance to Employees	1.95	3.46
(ii) Others		
Prepaid expenses	21.68	10.91
Total	43.24	31.15

(All amounts in Indian Rupees millions, except as otherwise stated)

## 12. EQUITY SHARE CAPITAL (REFER STATEMENT OF CHANGES IN EQUITY)

Particulars	As at March	As at March
	31, 2023	31, 2022
Authorised		
1,50,00,000 Equity shares of Rs 10 each	150.00	150.00
Issued and Subscribed:		
1,10,00,000 (As at March 31, 2022: 100,00,000) equity shares of Rs 10 each)	110.00	100.00
Paid up Capital:		
1,00,00,000 (As at March 31, 2022: 100,00,000) equity shares of Rs 10 each	100.00	100.00
fully paid up)		
10,00,000(As at March 31, 2022: Nil) equity shares of Rs 10 each partly paid of	3.00	-
Rs.3 each)		
Total issued, subscribed and fully paid-up share capital	103.00	100.00

Particulars	Amount in millions
No. of shares as at April 1, 2021	100
Add :Bonus Shares issued during the year	-
No. of shares as at March 31, 2022	100
Add: partly paid shares issued during the year	3
No. of shares as at March 31, 2023	103

## (a) Rights, preferences and restrictions attached to shares

The company has only one class of equity shares having par value of Rs.10 per share. Each holder of equity is entitled to one vote per share.

## (b) Reconciliation of the shares outstanding at the beginning and at the end of the year

Equity shares	As at Ma	rch 31, 2023	As at March 31, 2022	
Equity shares	Nos.	Rs. In million	Nos.	Rs. In million
At the beginning of the year	1,00,00,000	100.00	1,00,00,000	100.00
Add:-Issued during the year *	10,00,000	3.00	-	-
Outstanding at the end of the year	1,10,00,000	103.00	1,00,00,000	100.00

<sup>\*</sup> partly paid equity of Rs.3 paid up

## (c) Details of shareholders holding more than 5% shares in the Company\*

Dout's all and	As at M	Iarch 31, 2023	As at March 31, 2022		
Particulars	Nos.	% holding in class	olding in class Nos. % holding		
S Rabindra	46,99,570	42.72%	42,07,354	42.07%	
Kannan Sundar	10,06,609	9.15%	9,07,000	9.07%	
R Preeti	8,50,082	7.73%	7,61,048	7.61%	
IDS System LLP	7,56,206	6.87%	6,77,004	6.77%	

<sup>\*</sup> includes partly paid up shares

## (d) Shareholding of Promoters:

The details of the shares held by promoters as at March 31, 2023 are as under:

Promoter Name	No of fully paid up shares	No of partly paid up Shares	% of share holding	% of change during the year
S Rabindra	42,07,354	4,92,216	42.72%	
R Preeti	7,61,048	89,034	7.73%	
Akhil R	2,69,200		2.45%	11%
Nikhil R	2,69,200	31,493	2.73%	
IDS Systems LLP	6,77,004	79,202	6.87%	

Promoter Name	No of fully paid up shares	No of partly paid up Shares	% of share holding	% of change during the year
S Rabindra	42,07,354	-	42.07%	
R Preeti	7,61,048	-	7.61%	]
Akhil R	2,69,200	-	2.69%	Nil
Nikhil R	2,69,200	-	2.69%	]
IDS Systems LLP	6,77,004	-	6.77%	
at 1:10 ratio on March 2	8, 2022 and closed on a application Rs.35 per	opened a Rights issue of April 6, 2022 at a premius share and First & Final ca s to its shareholders	m of Rs.105/- p	er share on a cal

## 13. OTHER EQUITY

	Particulars	As at March 31, 2023	As at March 31, 2022
i)	Capital reserve		
	Opening balance	0.33	0.33
	Add:- Addition during year	-	-
	Less;- Utilised during year	-	-
	Closing at end of year	0.33	0.33
ii)	Security Premium reserve		
	Opening Balance	-	-
	Add:- Addition during year	32.00	-
	Less;- Utilised during year for issue of bonus shares	3.15	-
	Closing at the end of the year	28.85	-
iii)	General Reserve		
	Opening balance	93.00	93.00
	Add:- Addition during year	-	-
	Less;- Utilised during year for issue of bonus shares	-	-
	Closing at end of year	93.00	93.00
iv)	Other Comprehensive Income		
	Opening balance	18.39	(3.11)
	Add:- Addition during year	5.05	21.50
	Closing at end of year	23.44	18.39
v)	Retained Earning		
	Opening balance	502.30	460.53
	Add:- Addition during year	155.08	131.77
		657.38	592.32
	Less:- Appropriations		
	Interim dividend on equity shares	30.90	60.00
	Final dividend on equity shares	25.75	30.00
Tota	al	600.73	502.30
Clo	sing at end of year	746.35	614.02

## 14. FINANCIAL LIABILITIES

Particulars	As at March 31, 2023	As at March 31, 2022
i) Borrowings:-		
Secured		
From Banks	159.14	77.93
Less: Current Maturities		
From Banks	(39.04)	(18.98)
Total	120.10	58.95
Additional Information:-  1) Details of Security for secured loan:- From Bank:-  Term Loan from ICICI Bank is secured against charge created on the Land and Building situated at No 80/2, Lusanne Court, Wellington street, Bangalore,560025 and the facility is guaranteed by Mr. Rabindra Srikantan (Managing Director) of the Company. [As at March 31, 2022 : Term Loan from HSBC bank was secured against charge created on the Land and Building situated at No 80/2, Lusanne Court, Wellington street, Bangalore,560025 and facility was guaranteed by Mr. Rabindra Srikantan (Managing Director) of the Company.]  Term Loans carries an interest rate of Repo rate + 2.85% and principal is repayable in 36 equal installments  The Company has used the loan for the purpose for which it was borrowed.	159.14	77.93

## 15. LEASE LIABILITIES

Particulars	As at March 31, 2023	As at March 31, 2022
Lease liability	17.88	9.15
Total	17.88	9.15

(All amounts in Indian Rupees millions, except as otherwise stated)

## 16 FINANCIAL LIABILITIES

Particulars	As at March 31, 2023	As at March 31, 2022
i) Borrowings		
Secured loans:		
Loans repayable on demand		
- from banks	307.55	250.80
Current maturities of long term borrowings	39.04	18.98
Total	346.59	269.78

## a Details of security for secured loans from banks:

 Hypothication charge on Receivables and other current assets of the company, further lien on SBI mutual Fund scheme "SBI Corporate bond fund -regular plan growth " and SBI mutual fund scheme "SBI short term debt fund regular plan growth and secured by personal guarantee of Managing Director.

**307.55** 250.80

- ii) Lien on fixed deposits of the Company and charge on SBI mutual Fund scheme "SBI Corporate bond fund -regular plan growth " and on SBI mutual fund scheme "SBI short term debt fund regular plan growth and secured by personal guarantee of Managing Director.
- **b** Interest rate:-
- I Secured loans from banks:

Cash credit facility from State Bank of India  $\,$  repayable on demand and carries an interest rate of MCLR +2%

- **c** Working capital facilities has been used for the operations for the Company
- d Differences in stock statement furnished to bank and books of accounts

Name of the Bank	Month	Particulars of security offered	Amount as per books	Amount reported as per monthly statement	Difference	Reason for material discrepancies
	Jun-22		268.99	398.74	(129.75)	The difference is due to
State Bank of India	Sep-22	Current assets -	221.47	322.46	(100.99)	subsequent unbilled
State bank of india	Dec-22	Book Debts	306.37	368.34	(61.97)	revenue reversals
	Mar-23		319.06	374.22	(55.16)	revenue reversais

## ii) Trade Payables ( Refer note 31)

	As at March 31, 2023	As at March 31, 2022
Trade payables	-	-
- Total outstanding dues of micro and small enterprises (refer note-31)	2.13	0.92
- Total outstanding dues of creditors other than micro and small enterprises	30.68	57.83
Payable to related parties (refer note 28)	-	13.26
Total	32.81	72.01

## TRADE PAYABLES AGEING SCHEDULE:

	March 31, 2023		March 31, 2022	
	MSME	Others	MSME	Others
(a) O/s for the following periods from due date of payment				
Less than 1 year	2.13	15.28	0.92	12.87
1 - 2 Years	-	-	-	31.94
2 - 3 Years	-	-	-	-
More than 3 Years	_	-	-	-
Total (a)	2.13	15.28	0.92	44.81
(b) Payables to related parties				
Less than 1 year	-	0.94	13.02	0.96
1 - 2 Years	-	1.52	-	0.32
2 - 3 Years	-	0.04	-	0.90
More than 3 Years	-	12.90	-	11.08
Total (b)	_	15.40	13.02	13.26
Total (a+b)	2.13	30.68	13.94	58.07

## (c) All the dues payable to MSME creditors are outstanding for less than 45 days

## (d) There are no disputed Trade Payables

## iii) Other Financial Liability

Particulars	As at March 31, 2023	As at March 31, 2022
	-	-
Interest Accrued but not due	-	0.15
Unclaimed dividend	8.57	7.64
Total	8.57	7.79

## 16(iv) Other Current liabilities

Particulars	As at March 31, 2023	As at March 31, 2022
Statutory dues	28.24	43.48
Employee Benefit Expenses	1.61	3.96
Accrued expense and other liabilities	16.28	19.72
Total	46.13	67.16

## 16(v) Provisions:

Particulars	As at March 31, 2023	As at March 31, 2022
For Gratuity	14.28	9.78
For Tax	25.37	13.62
Total	39.65	23.40

(All amounts in Indian Rupees millions, except as otherwise stated)

## 17. REVENUE FROM OPERATIONS

Particulars	Current Year	Previous Year
a) Sale of services	1,391.50	1,410.71
Total	1,391.50	1,410.71

## 17.1 Disaggregated Revenue Information:

Set out below is the disaggregation of the Company's revenue from contracts with customers by timing of transfer of services:

Revenue from contracts with customers	Current Year	Previous Year
Geographical location		
- In India	573.70	317.67
- Outside India	817.80	1,093.04
	1,391.50	1,410.71

## 17.2 Contract balances:

Contract assets:	Current Year	Previous Year
Trade Receivables	508.81	355.50
Unbilled Revenue	103.32	91.82
	612.13	447.32
Contract liabilities	Nil	Nil

Trade receivables are generally on credit terms as agreed with respective customers.

Unbilled revenue is recognised on completion of performance obligation pending generation of Invoice.

## **18. OTHER INCOME**

Particulars	Current Year	Previous Year
a) Interest on bank deposits	22.13	29.58
b) Share of profit from LLP/LLC	-	0.35
c) Dividend income	-	-
d) Gain or loss on mutual fund/unquoted securities	11.47	4.81
e) Miscellenous income	8.16	26.68
f) Profit on sale of assets	0.40	-
g) Management Fees- Investments	-	-
h) Exchange fluctuation gain	23.00	-
i) Excess Provision Written back	39.69	
Total	104.85	61.42

(All amounts in Indian Rupees millions, except as otherwise stated)

## 19. EMPLOYEE BENEFIT EXPENSES

Particulars	Current Year	Previous Year
a) Salaries and wages	811.05	879.43
b) Staff welfare expenses	7.83	5.75
c) Contribution to:		
Provident fund	39.29	43.09
ESI fund	0.04	0.03
d) Gratuity (refer note 25)	7.76	8.48
Total	865.97	936.78

## **20. FINANCE COST**

Particulars	Current Year	Previous Year
a) Interest on bank borrowing	35.99	27.63
b) Other borrowing cost	2.59	3.72
Total	38.58	31.35

## 21. DEPRECIATION AND AMORTIZATION EXPENSE

Particulars	Current Year	Previous Year
Depreciation on property, plant & equipment	8.45	6.61
Amortisation of ROU	13.24	11.19
Amortisation of Intangible assets	1.27	0.28
Total	22.96	18.08

## 22. OTHER EXPENSES

Particulars	Current Year	<b>Previous Year</b>
a) Travelling and conveyance expenses	32.06	9.94
b) Services rendered by business associates and others	68.45	62.08
c) Software, hardware and material costs	29.53	49.36
d) Communication expenses	8.06	10.78
e) Payment to Auditor (refer note below)	1.80	1.55
f) Legal and Professional fees	62.24	46.99
g) Sitting fees paid to directors	0.34	0.55
h) Directors Commission	3.71	3.59
i) Rent	9.78	5.15
j) Repair and Maintenance	5.82	5.01
k) Exchange fluctuation Gain/loss	_	19.10
l) Loss on sale of Scrips	_	3.99
m) Electricity Expenses	3.25	2.51
n) Advertisement and Business Promotions	22.62	14.92
o) Insurance charges	3.70	11.12
p) Membership & subscription	8.77	8.11
q) Office Maintenance	16.16	13.49
r) Printing & stationary	0.32	0.28
s) Rates & Taxes	1.20	1.54
t) Share of loss in LLP	56.19	16.51
u) Miscellenous Expenses	7.59	4.76
v) CSR Expenses	1.59	4.02
w) Provision for dimunition in value of Investment	-	5.26
x) Provision for doubtful advances	0.10	-
y)Bad Debts	6.06	
Total	349.34	300.61

## Payments to Statutory Auditor

Audit fee	1.57	1.15
Tax audit fee other than statutory auditor	0.40	0.40
Reimbursement of Expenses	0.09	-

## 23 EARNING PER SHARE

Particulars	Current Year	Previous Year
Profit for the year	155.13	131.77
Weighted average number of Equity shares	1,03,00,000	1,00,00,000
Earning per share basic and diluted (in Rs.)	15.06	13.18
Face value per equity share (in Rs.)	10.00	10.00



(All amounts in Indian Rupees millions, except as otherwise stated)

## 24 ADDITIONAL INFORMATION:

i)	Earnings in foreign currency		
	FOB value of sales	817.80	1,093.04
	Share of profit repatriated	-	0.35
ii)	Expediture in foreign currency:		
	Purchase of Investments	-	-
	Others (including branch expenses)	101.32	102.97
iii)	Details of non-resident shareholdings		
	Number of non-resident share holders	277	230
	Number of shares held by non-resident shareholders	69,91,808	9,06,278
	Dividend Paid	0.63	0.97

#### 25. GRATUITY AND OTHER POST-EMPLOYMENT BENEFITS

The Company has a defined benefit gratuity plan. The gratuity plan is governed by the Payment of Gratuity Act, 1972. Every employee who has completed five years or more of service is entitled to gratuity of 15 days salary (last drawn salary) for each completed year of service. The scheme is funded with LIC.

The following tables summarize the components of net benefit expense recognized in the statement of profit and loss and amounts recognized in the balance sheet for the gratuity plan:

## **Statement of Profit and Loss**

Net employee benefit expenses recognised in the employee cost:

Particulars	Current Year	Previous Year
Current service cost	7.44	7.28
Interest cost	0.55	0.26
Net benefit expense	7.99	7.54

## Expenses recognised in the Other Comprehensive Income (OCI) for the period:

Particulars	Current Year	Previous Year
Actuarial (Gains)/Losses on Obligation For the Period	(2.19)	(2.63)
Return on Plan Assets, Excluding Interest Income	0.38	0.29
Net benefit expense	(1.81)	(2.34)

## **Balance sheet**

## Benefit asset/liability:

Particulars	Current Year	Previous Year
Present value of defined benefit obligation	(34.35)	(35.29)
Fair value of plan assets	20.07	25.52
Plan asset/(liability)	(14.28)	(9.77)

## Changes in the fair value of defined benefit obligation are as follows:

Particulars	As at March 31, 2023	As at March 31, 2022
Opening defined benefit obligation	35.29	36.18
Current service cost	7.44	7.28
Interest cost	2.00	1.87
Benefits paid directly from fund	(8.19)	(7.42)
Remeasurements	-	-
Actuarial loss/(gain) from changes in financial assumptions	(1.89)	(0.59)
Actuarial loss/(gain) from experience over the past period	(0.30)	(2.03)
Closing defined benefit obligation	34.35	35.29

## Changes in the fair value of assets are as follows:

Particulars	As at March 31, 2023	As at March 31, 2022
Fair value as at the beginning of the year	25.52	31.11
Interest Income	1.44	1.61
Expected return on plan assets	(0.38)	(0.29)
Actuarial gains	-	-
Contributions	1.68	0.50
Benefits paid	(8.19)	(7.42)
Closing fair value of asset	20.07	25.51

## The amounts recognized in the Balance Sheet are as follows:

Particulars	As at March 31, 2023	As at March 31, 2022
Present value of the obligation as at the end of the year	34.35	35.29
Fair value of plan assets as at the end of the year	20.07	25.51
Net liability/ (asset) recognized in the Balance Sheet	14.28	9.78

## The principal assumptions used in determining gratuity obligations for the Company's plan are shown below:

Particulars	As at March 31, 2023	As at March 31, 2022
Expected Return on Plan Assets	7.29%	5.66%
Rate of Discounting	7.29%	5.66%
Rate of Salary Increase	8.50%	8.50%
Rate of Employee Turnover	25.00%	25.00%
Mortality Rate During Employment	Indian Assured Lives Mortality 2012-14 (Urban)	Indian Assured Lives Mortality 2012-14 (Urban)

The estimates of future salary increases, considered in actuarial valuation, take account of inflation, seniority, promotion and other relevant factors, such as supply and demand in the employment market.

Sensitivity Analysis of significant actuarial assumptions



Particulars	Change in DBO by	
rarticulars	As at March 31, 2023	As at March 31, 2022
Delta Effect of +1% Change in Rate of Discounting	(1.05)	(1.16)
Delta Effect of -1% Change in Rate of Discounting	1.13	1.26
Delta Effect of +1% Change in Rate of Salary Increase	1.03	1.13
Delta Effect of -1% Change in Rate of Salary Increase	(0.99)	(1.08)
Delta Effect of +1% Change in Rate of Employee Turnover	(0.37)	(0.44)
Delta Effect of -1% Change in Rate of Employee Turnover	0.38	0.46

## Description of funding arrangements and funding policy that affect future contributions

The plan is unfunded and the status is unlikely to change over the next few years.

## Maturity profile

## Projected Benefits Payable in Future Years From the Date of Reporting

	As at March 31, 2023	As at March 31, 2022
1st following year	7.77	7.49
2nd following year	5.04	5.26
3rd following year	5.76	4.86
4th following year	4.81	5.20
5th following year	4.24	4.13
Sum of years 6 to 10	11.81	11.40
Sum of Years 11 and above	5.84	5.79

## Other Information

	As at March 31, 2023	As at March 31, 2022
Weighted average duration of the projected benefit obligation	4.00	5.00
Average expected future service	3.00	3.00

## Defined contribution plan

The Company also has defined contribution plans. Contributions are made to provident fund in India for employees at the rate of 12% of basic salary as per regulations. The contributions are made to registered provident fund administered by the government. The obligation of the Company is limited to the amount contributed and it has no further contractual nor any constructive obligation. The expense recognised during the period towards defined contribution plan is Rs.39.29 million (Previous Year: Rs.43.09 million)



(All amounts in Indian Rupees millions, except as otherwise stated)

## **26. DISCLOSURE ON LEASES:**

#### Transition:

(i) The following is the movement of lease liabilities during the year ended March 31, 2023

Particulars	March 31, 2023	March 31, 2022
Balance at the beginning of the year	21.39	1.11
On account of new leases	18.60	30.60
Finance cost accrued during the year	2.57	2.77
Payment of lease liabilities	15.34	13.08
Lease modifications	-	0.02
Balance at the end of the year	27.22	21.39

The Company does not face a liquidity risk with regard to its lease liabilities as the current assets are sufficient to meet the obligations related to lease liabilities as and when they fall due.

(ii) Details regarding the contractural maturities of lease liabilities as at March 31, 2023 on undiscounted basis:

Particulars	March 31, 2023	March 31, 2022
Less than one year	12.13	14.14
One to five years	22.20	9.88
More than five years	-	-
Total	34.33	24.02

#### 27. CORPORATE SOCIAL RESPONSIBILITY:

As per Section 135 of the Act, a company, meeting the applicability threshold, needs to spend at least 2% of its average net profit for the immediately preceding three financial years on corporate social responsibility (CSR) activities. The areas for CSR activities are eradication of hunger and malnutrition, promoting education, art and culture, promote rural and nationally recognised sports, healthcare, destitute care and rehabilitation, environment sustainability, disaster relief and rural development projects. A CSR committee has been formed by the Company as per the Act. The funds were primarily allocated to a corpus and utilized through the year on these activities which are specified in Schedule VII of the Act.

Particulars	As at March 31, 2023	As at March 31, 2022
(a) Gross amount required to be spent by the Company during the year	2.57	1.94
(b) Excess/ (short) spent in previous year	1.13	(0.95)
(c) Amount required to be spent during the year	1.44	2.89
(d) Amount spent during the year	1.59	4.02
(e) (Excess)/lower amount spent (c) - (d)	(0.15)	(1.13)

(All amounts in Indian Rupees millions, except as otherwise stated)

## 28. RELATED PARTY DISCLOSURES

## i) Names of related parties and related party relationship

Name of entity	Relationship
ASM Digital Technologies Inc (formerly known as Pinnacle Talent Inc), USA	Wholly owned subsidiary
ASM Digital Technologies Pte Ltd (formerly known as Advanced Synergic Pte Ltd), Singapore	Wholly owned subsidiary
ASM Technologies KK, Japan	Wholly owned subsidiary
ASM Digital Engineering Pvt Ltd	Wholly owned subsidiary
ESR Associates Inc, USA	Step-down subsdiary
RV Forms & Gears LLP	Subsdiary
ASM HHV Engineering Private Limited	Jointly Controlled Entity
IDS Systems LLP	Company in which directors are interested
RPM Financial Services	Entity in which KMP are interested
Rabindra Srikantan	
M R Vikram	
Ramesh Radhakrishnan	Directors
Shekar Viswanathan	Directors
Preeti Rabindra	
M Lakshminarayan	
N Krishnan	
Narsingh Rathod	
Pramod G Rao	Key Managerial Personnel ("KMP")
Vanishree Kulkarni	
Srinivasa Murthy Seshadri	
Akhil Rabindra	Relatives of Director
Nikhil Rabindra	Relatives of Director
Nirmala N Rathod	Relative of KMP

## ii) Related party transactions

The following table provides the total amount of transactions that have been entered into with related parties for the relevant financial year:

Particulars	Current Year	Previous Year
Sale of services		
- RV Forms & Services LLP	52.92	22.75
- ASM Digital Technologies Inc (Formerly known as Pinnacle Talent India)	109.53	22.44
- ASM Digital Engineering Private Limited	70.64	51.73
- ASM Technologies KK	2.48	2.86
- ASM Digital Technologies Pte Ltd (Formerly known as Advanced Synergic Pte Ltd)	14.82	-
Purchase of services	-	
- ASM Digital Technologies Inc (Formerly known as Pinnacle Talent India) (services provided to ASM branch at USA)	27.05	26.74
- R V Forms and Gears LLP	3.26	0.95
- ASM Digital Engineering Private Limited	35.47	8.93
-IDS Systems LLP	-	2.50
- RPM Financial Services	-	0.60
Other services received/rendered	-	
-interest paid during the year to ASM Digital Engineering Pvt Ltd	_	(0.88)
-interest received during the year from ASM Japan, KK	0.86	0.72
-interest received during the year from R V Forms and Gears LLP	13.28	8.41
Investments made the year-	_	0
- ASM Digital Engineering Pvt Ltd	_	
- ASM HHV Engineering Pvt Ltd	1.00	2.50
I care moraid during the coor	-	
Loans repaid during the year-	-	22.50
- ASM Digital Engineering Pvt Ltd	_	22.50
Loans availed during the year-	_	
- ASM Digital Engineering Pvt Ltd	-	
	-	
Reimbursement of expenses incurred received	-	
- ASM HHV Engineering Pvt Ltd	-	0.61
- ASM Digital Engineering Pvt Ltd	-	1.58
	-	
Corporate Guarantee given during the year-	-	
- R V Forms & Gears LLP	38.32	50.00
- ASM Digital Engineering Pvt Ltd		20.00

The following table provides the closing balances of related parties as at the relevant financial year-end:

Particulars	As at March 31, 2023	As at March 31, 2022
Amount receivable/(payable) by the company as at the financial year-		
end ASM Digital Technologies Inc, USA (formerly known as Pinnacle Talent India)	204.26	163.94
ASM Digital Technologies Pte Ltd(Formerly known as Advanced Synergic Pte Ltd), Singapore	14.61	71.87
IDS Systems LLP	7.65	7.65
RV Forms & Gears LLP (Professional charges receivable)	123.94	56.78
RV Forms & Gears LLP (Interest receivable)	-	11.21
RV Forms & Gears LLP (Loan outstanding at the end of the year)	175.01	122.92
ASM Digital Engineering Pvt Ltd (net of receivables)	54.91	(21.96)
ASM Japan (Professional charges and interets on loan receivable)	8.82	3.82
ASM Japan (Loan receivable)	12.32	11.33
Investments outstanding the year-		
- RV Forms & Gears LLP		
- Capital Account	21.50	21.50
- Current Account	(79.03)	(11.44)
- ASM Technologies KK, Japan	0.64	0.64
- ASM Digital Engineering Pvt Ltd	127.75	127.75
- ASM HHV Engineering Pvt Ltd	3.50	2.50
- ASM Digital Technologies Inc	9.94	9.94
- ASM Digital Technologies Pte Ltd	34.52	34.52
Guarantees outstanding at the end of the year:		
- RV Forms & Gears LLP	141.88	100.00
- ASM Digital Engineering Pvt Ltd	15.08	20.00
Amount due from Company		
ASM HHV Engineering Pvt Ltd	-	0.61
Advanced Synergic Pte Ltd, Singapore	<u>-</u>	

Key Managerial Personnel:	Relationship	Nature of transaction	Current Year	Previous Year
M R Vikram	Chairman	Sitting fees & reimbursement of expenses	2.32	2.28
Rabindra Srikantan	Managing Director	Remuneration	33.29	24.50
Ramesh Radhakrishnan	Director	Sitting fees & Comission	0.78	0.79
Shekar Viswanathan	Director	Sitting fees & Comission	0.84	0.84
M Lakshminarayan	Director	Sitting fees & Comission	1.35	0.82
Preeti R	Director	Sitting fees & Comission	0.80	0.83
Nikhil Rabindra	Relative of Director	Remuneration	10.25	9.02
Akhil Rabindra	Relative of Director	Remuneration	5.63	4.96
Narsingh Rathod	Chief Financial Officer	Remuneration	0.25	0.25
Vanishree Kulkarni	Company Secretary	Remuneration	2.14	1.32
N Krishnan	KMP	Remuneration	11.90	16.63
Srinivasa Murthy Seshadri	KMP	Remuneration	6.81	5.94
Pramod G Rao	KMP	Remuneration	12.41	13.87
Nirmala N Rathod	Relative of KMP	Professional Charges	0.60	0.60
Amount due to Company:				
N Rathod	KMP			0.03
Vanishree Kulkarni	KMP	Salary Advance	0.20	-
Rabindra Srikantan	Managing Director			0.30

Particulars	Current Year	Previous Year
Short-term employee benefits	58.50	24.32
Post employment benefit*	1.24	0.43

<sup>\*</sup> The remuneration to the key managerial personnel does not include the provisions made the gratuity and leave benefits, as they are determined on an actuarial basis for the Company as a whole.

## Terms and conditions of transactions with related parties

The sales of services to and purchases from related parties are made on terms equivalent to those that prevail in arm's length transactions.

(All amounts in Indian Rupees millions, except as otherwise stated)

## 29 CAPITAL AND OTHER COMMITMENTS

Company has committed to contribute Rs.80 Million to a venture capital fund out of which Rs.42 Million has been paid so far. Amount of such capital commitment outstanding as at March 31, 2023 is Rs.38 million (As at March 31, 2022: Rs. 47 million)

## 30 CONTINGENT LIABILITIES

Particulars	As at March 31, 2023	As at March 31, 2022
Service tax claim(company filed appeal against the order)	41.85	41.85
Showcause notice received from service tax authorities	182.28	182.28
Income tax under appeal of which the Company has paid an amount of Rs.0.60 million (as at March 31, 2022 Rs.0.60 million)under protest	2.99	8.02
Income tax deducted at source demand under the traces software for short and non remittances of tax deduction at source – matter under examination.	1.32	0.10
Corporate Guarantee given in favour of R V Forms & Gears LLP and ASM Digital Engineering Private Limited for availing credit facilities.	119.18	120.00

## 31 MSME DISCLOSURE

a) Disclosure required under clause 22 of Micro, Small and Medium Enterprise Development Act, 2006

Particulars	As at March 31, 2023	As at March 31, 2022
The principal amount and the interest due thereon remaining unpaid to any supplier as at the end of each accounting year	2.13	13.94
- Principal amount due to micro and small enterprises	2.13	13.94
- Interest due on above	Nil	Nil
The amount of interest paid by the buyer in terms of section 16 of the MSMED Act, 2006 along with the amounts of the payment made to the supplier beyond the appointed day during each accounting year.	Nil	Nil
The amount of interest due and payable for the period of delay in making payment (which have been paid but beyond the appointed day during the year) but without adding the interest specified under the MSMED Act, 2006.	Nil	Nil
Interest due and payable for the period of delay in making payment during the year.	Nil	Nil
The amount of interest accrued and remaining unpaid at the end of each accounting year.	Nil	Nil
The amount of further interest remaining due and payable even in the succeeding years, until such date when the interest dues as above are actually paid to the small enterprise for the purpose of disallowance as a deductible expenditure under section 23 of the MSMED Act, 2006.	Nil	Nil



(All amounts in Indian Rupees millions, except as otherwise stated)

## 32 SEGMENT REPORTING

The Company believes that assets and liabilities used in the business are not identified to any of the reportable segments, as these are used interchangeably between segments. Accordingly the same has not been provided.

Particulars	For the year ended March 31, 2023			ear ended 31, 2022
	Exports Domestic		Exports	Domestic
Segment Revenue	813.87	577.63	803.87	606.84
Segment Expenses	495.53	389.73	495.68	420.81
Segment Results	318.34	187.90	308.19	186.03

## **Significant Clients**

The Company's 45% of revenue is derived from one customers (Previous year: 58.18% of revenue from one customers).

## **Product-wise Information**

Company provides single service and hence no product-wise information is necessary to be given.

(All amounts in Indian Rupees millions, except as otherwise stated)

## 33. INCOME TAXES

The major components of income tax expense for the years ended March 31, 2023 and March 31, 2022 are: **Statement of profit and loss:** 

## **Profit or loss section**

Particulars	Current Year	Previous Year
Current income tax:		
Current income tax in Inida	59.53	54.65
Current income tax outside Inida	0.10	0.28
Deferred tax:		
Relating to origination and reversal of temporary differences	4.78	(8.42)
Prior year tax	-	7.03
Income tax expense reported in the statement of profit or loss	64.41	53.54
OCI section	Current Year	Previous Year
Deferred tax related to items recognised in OCI during the year:	1.70	7.23
Income tax charged to OCI	1.70	7.23

# Reconciliation of tax expense and the accounting profit multiplied by India's domestic tax rate for March 31, 2023 and March 31, 2022:

Particulars	Current Year	Previous Year
Accounting profit before income tax	219.50	185.31
Enacted income tax rate in India	25.17%	25.17%
Tax at the applicable tax rate of 25.17% (March 31, 2022: 25.17%)	55.14	46.64
Non-deductible expenses for tax purposes:		
Inadmissable expenses	0.40	1.03
Temporary differences not considered for current tax calculation (net of amounts recognised in other comprehensive income)	4.13	4.53
Difference in profit on account of Ind AS adjustments	(3.40)	(1.72)
Provision for tax relating to prior years	_	7.03
Tax payable on Long Term capital gain @ 20%	0.14	
Tax payable by representative office	0.10	0.28
Additional Provision	5.04	
At the effective income tax rate of 25.17% (March 31, 2022: 25.17%) -	61.56	57.79
Income tax expense recorded in the books		

# Reconciliation of deferred tax expense /(income) recognised in Statement of profit and loss and Other comprehensive income:

Particulars	Current Year	Previous Year
Property, Plant and Equipment and Intangible assets	2.57	(0.40)
Fair valuation adjustments of financial instruments	-	_
Provision for impariment of financial assets	9.96	(6.79)
Provision for employee benefits allowable under Income Tax on payment basis	(1.13)	(1.18)
Ind AS adjustments	0.12	0.21
Ind AS adjustment on Mark to Market of Investment	(5.04)	7.03
Total	6.48	(1.14)

The tax rates under Indian Income Tax Act, for the year ended March 31, 2022 and March 31, 2021 is 25.17% and 25.17% respectively

# Deferred tax assets/(liabilities) as at March 31, 2023 is in relation to:

Particulars	As at April 1, 2022	Recognised in profit and loss	Recognised in other comprehensive income	Recognised directly in equity	As at March 31, 2023
Property, Plant and Equipment and Intangible assets	0.58	(2.57)	-	-	(1.99)
Fair valuation adjustments of financial instruments	-	-	-	-	-
Provision for impariment of financial assets	41.55	(9.96)	-	-	31.59
Provision for employee benefits allowable under Income Tax on payment basis	2.46	1.59	(0.46)	-	3.59
Ind AS adjustment for leases	(0.25)	(0.12)	-	_	(0.36)
Ind AS adjustment on Mark to Market of Investment	(10.91)	6.28	(1.24)	-	(5.86)
Total	33.45	(4.78)	(1.70)	-	26.96

# Deferred tax assets/(liabilities) as at March 31, 2022 is in relation to:

Particulars	As at April 1, 2021	Recognised in profit and loss	Recognised in other comprehensive income	Recognised directly in equity	As at March 31, 2022
Property, Plant and Equipment and Intangible assets	0.18	0.40	-	-	0.58
Fair valuation adjustments of financial instruments	-	-	-	-	-
Provision for impariment of financial assets	34.76	6.79	-	-	41.55
Provision for employee benefits allowable under Income Tax on payment basis	1.28	1.77	(0.59)	-	2.46
Ind AS adjustment for leases	(0.04)	(0.21)	-	-	(0.25)
Ind AS adjustment on Mark to Market of Investment	(3.87)	(0.39)	(6.64)	-	(10.91)
Total	32.31	8.37	(7.23)	-	33.45

Pursuant to Taxation Loss (Amendment) Ordinance, 2019 dated September 20, 2019, the Company intends to exercise the option permitted under Section 115BAA of the Income Tax Act, 1961 to compute income tax at the rate of 22% plus applicable surcharge and cess.

(All amounts in Indian Rupees millions, except as otherwise stated)

## **34 FINANCIAL RATIOS**

a. Ratio Current Ratio
 Numerator Current Assets
 Denominator Current Liabilities

Potics/Massages	A	As at		
Ratios/ Measures	31-Mar-23	31-Mar-22		
Current Assets (A)	1,065.65	828.55		
Current Liabilities (B)	483.09	452.38		
Current Ratio (C) $=$ (A) $/$ (B)	220.59%	183.15%		
%Change from previous year	20.44%			

**b. Ratio** Debt Equity Ratio

Numerator Total Debt [represents current and non-current borrowings]

**Denominator** Shareholders' equity [represents total equity]

Datical Massures	As	As at	
Ratios/ Measures	31-Mar-23 31-Mar-22		
Total debt (A)	493.91	350.12	
Shareholder's equity (B)	849.35	714.02	
Debt equity ratio (C) = (A) $/$ (B)	58.15	49.04	
%Change from previous year	18.59%		

c. Ratio Debt service coverage ratio
 Numerator Earnings available for debt service

**Denominator** Debt service

Ratios/ Measures	Α	As at		
Katios/ Measures	31-Mar-23	31-Mar-22		
Profit after tax for the year (A)	155.09	131.77		
Add: Non cash operating expenses				
and finance cost				
Depreciation and Amortisation	22.96	18.08		
expense (B)				
Finance costs (C)	38.58	31.35		
Earnings available for debt	216.63	181.20		
services (D) = (A)+(B)+(C)				
Finance costs (E)	38.58	31.35		
Repayment of non-current	29.90	25.80		
borrowings (F)				
Payment of principal portion of	_	13.08		
lease liabilities (G)				
Debt service $(H) = (E) + (F) + (G)$	64.38	70.23		
Debt service coverage ratio (I) =	3.16	2.58		
(D)/(H)				
%Change from previous year	22.60%			

<sup>\*</sup>cost of operations has increased substantially during the year

d. Ratio Return on equity [%]
 Numerator Restated loss after tax
 Denominator Average Shareholder's Equity

Datics/Massaures	As at		
Ratios/ Measures	31-Mar-23	31-Mar-22	
Profit after tax for the year (A)	160.13	153.27	
Closing shareholder's equity (B)	849.35	714.02	
Average shareholder's equity	781.69	682.39	
[(opening + closing) /2] (C)			
Return on equity $[\%]$ (D) = (A)/	20.49%	22.46%	
(C)*100			
%Change from previous year	-8.80%		

Ratio Trade receivables turnover ratio
 Numerator Revenue from operations
 Denominator Average trade receivables

Ratios/ Measures	A	As at	
Ratios/ Measures	31-Mar-23	31-Mar-22	
Revenue from operations (A)	1,392	1411	
Closing Trade Receivables	612.13	447.32	
Average Trade Receivables	529.73	406.67	
[(opening + closing) /2] B)			
Trade receivables turnover ratio	2.63	3.47	
(C) = (A) / (B)			
%Change from previous year	-24.28		

f. Ratio Net capital turnover ratio
 Numerator Revenue from operations
 Denominator Working capital

D .* /M	As at	
Ratios/ Measures	31-Mar-23	31-Mar-22
Revenue from operations (A)	1,391.50	1410.71
Working Capital (Current Assets - Current Liabilities) (B)	582.56	376.17
Net capital turnover ratio (C) = (A)/(B)	2.39	3.75
%Change from previous year	-36.31%	

Ratio Net profit ratio [%]Numerator Profit after tax

**Denominator** Revenue from operations

D.C./M.		As at	
Ratios/ Measures	31-Mar-23	31-Mar-22	
Profit after tax for the year (A)	155.09	131.77	
Revenue from operations (B)	1,391.50	1410.71	
Net profit [%] (C ) = (A) / (B) *100	11.15%	9.34%	
%Change from previous year	19.32%		

Return on capital employed [%]
 Numerator
 Denominator
 Earning before interest and taxes
 Capital Employed (Total equity, Total borrowings and Total lease liabilities)

D.C. /M.	As at	
Ratios/ Measures	31-Mar-23	31-Mar-22
Profit after tax for the year (A)	155.09	131.77
Adjustments		
Add: Total tax expense (B)	64.41	53.54
Add: Finance costs (C)	38.58	31.35
Earnings before interest and tax $(P_1) = (A_1 + (P_2) + (P_3)$	258.08	216.66
(D) = (A) + (B) + (C) Total equity (E)	746.35	614.02
Current and Non-current borrowing (F)	466.69	328.73
Current and Non-current lease liability (G)	27.22	21.39
Capital Employed (H) = (E) + $(F) + (G)$	1240.26	964.14
Return on capital employed [%] (I) = (D) / (H) *100	0.21	0.22
%Change from previous year	-7.40%	

i. Ratio Return on capital employed [%]

Numerator Interest income on fixed deposits

+ Profit on sale of investments + Income of investments -Impairment on value of investment

**Denominator** Current investment + Non current investments + Fixed deposits with

bank

D / M	A	As at		
Ratios/ Measures	31-Mar-23	31-Mar-22		
Interest income on fixed deposits	22.13	29.58		
(A)				
Income of investments (B)	(56.19)	(16.16)		
Profit on sale of investments (C)	11.37	4.81		
Impairment on value of invesment	_	5.26		
(D)				
Net return on investments (E) =	(22.69)	23.49		
(A)+(B)+(C)+(D)				
Current investment (F)	116.50	111.49		
Non current investments (G)	252.35	287.21		
Fixed deposits with bank (H)	78.90	65.49		
Capital Employed $(I) = (F) + (G)$	448	464		
+ (H)				
Return on investment [%] (J ) =	-5.07%	5.06%		
(E) / (I) *100				
%Change from previous year	-200.14%			

<sup>\*</sup> Subsidaries loss has increased substantially during the year.

## Following ratios are not applicable

- Trade payables turnover ratio
- Inventory Turnover Ratio

## Notes to Standalone Financial Statements for the year ended March 31, 2023

(All amounts in Indian Rupees millions, except as otherwise stated)

#### 35 FINANCIAL RISK MANAGEMENT OBJECTIVES AND POLICIES

The Company's principal financial liabilities comprise of trade and other payables. The main purpose of these financial liabilities is to finance the Company's operations to support its operations. The Company's principal financial assets include trade and other receivables, rental and bank deposits and cash and cash equivalents, that derive directly from its operations. The Company is exposed to credit and liquidity risk. The Company's senior management oversees the management of these risks and the Board of Director's reviews these activities.

#### i. Market Risk

Market risk is the risk that the fair value of future cash flows of a financial instrument would fluctuate due to changes in market prices. Market risk comprises three types of risks: interest rate risk, currency risk and other price risk, such as equity price risk and commodity risk. Financial instruments affected by market risk include trade payables. The Company is not exposed to price risk on the financial date.

The sensitivity analysis in the following sections relate to the positions as at March 31, 2023 and March 31, 2022.

The analysis exclude the impact of movements in market variables on: the carrying values of gratuity and other post-retirement obligations and provisions.

The following assumption has been made in calculating sensitivity analyses:

The sensitivity of the relevant profit or loss item is the effect of the assumed changes in respective market risks. This is based on the financial assets and financial liabilities held at March 31, 2023 and March 31, 2022.

#### Foreign currency risk

Foreign currency risk is the risk that the fair value or future cash flows of an exposure will fluctuate because of changes in foreign exchange rates. The operations of the Company are both in India and overseas. Company has been providing services to overseas customers. Hence, the Company is currently exposed to the currency risk arising from fluctuation of these foreign currencies and Indian rupee exchange rates.

The following table presents foreign currency risk for the below financial liabilities:

As at March 31, 2023	Transaction currency	
Particulars	Amount Total	
Assets:		
Trade receivables	229.58	229.58
Total	229.58	229.58

As at March 31, 2022	Transactio	Transaction currency	
Particulars	Amount Total		
Assets:			
Trade receivables	189.61	189.61	
Total	189.61	189.61	

## Foreign currency sensitivity

Particulars	Change in USD rates	Effect on profit before tax (Decrease)/Increase	Effect on pre-tax equity (Decrease)/Increase
March 31, 2023	1%	2.30	2.30
	-1%	(2.30)	(2.30)
March 31, 2022	1%	1.90	1.90
	-1%	(1.90)	(1.90)

#### ii. Credit risk

Credit risk is the risk that counterparty will not meet its obligations under a financial instrument or customer contract, leading to a financial loss. The Company is exposed to credit risk from its operating activities (primarily trade receivables). At the end of every financial year, the Company makes an assessment whether any loss allowance has to be provided for using the lifetime Expected Credit Loss (ECL) method.

## iii. Liquidity Risk

Liquidity risk is the risk that the Company will not be able to meet its financial obligations as they become due. The Company manages its liquidity risk by ensuring, as far as possible, that it will always have sufficient liquidity to meet its liabilities when due.

The Company's board of directors are responsible for liquidity, funding as well as settlement management.

## The table below provides details regarding the contractual maturities of significant financial liabilities

Particulars	As at March 31, 2023	As at March 31, 2022
	Less than 1 year	Less than 1 year
Borrowings	346.59	269.78
Trade payables	30.68	71.09
Other financial liabilities	8.57	7.79
Total	385.84	348.66

#### **36 FINANCIAL INSTRUMENTS**

The carrying value of financial instruments by categories as at March 31, 2023 and March 31, 2022 is as follows:

#### **Financial Assets**

	Carrying	Carrying value as at		Fair value as at	
Particulars	March 31, 2023	March 31, 2022	March 31, 2023	March 31, 2022	
Cost					
Investments in subsidiaries	90.92	146.27	90.92	146.27	
Amortised Cost					
Loans	194.87	140.47	194.87	140.47	
Trade receivables	612.13	447.32	612.13	447.32	
Cash and cash equivalents	91.74	75.81	91.74	75.81	
Other assets	15.95	22.37	15.95	22.37	
Fair value through Profit and Loss					
Investments	201.13	189.66	201.13	189.66	
Fair value through Other Comprehensive Income			_	_	
Investments	76.80	62.77	76.80	62.77	
Total Assets	1,283.54	1,084.67	1,283.54	1,084.67	

## **Financial Liabilities**

	Carrying value as at		Fair value as at	
Particulars	March 31,	March 31, March 31,		March 31,
	2023	2022	2023	2022
Amortised Cost				
Loans and borrowings	466.69	328.73	466.69	328.73
Lease liability	9.34	12.24	9.34	12.24
Trade payables	30.68	71.09	30.68	71.09
Other liabilities	8.57	7.79	8.57	7.79
Total Liabilities	515.28	419.85	515.28	419.85

## Fair Value Hierarchy

Level 1 - Quoted prices (unadjusted) in active markets for identical assets or liabilities.

Level 2 – Inputs other than quoted prices included within Level 1 that are observable for the asset or liability, either directly (i.e. as prices) or indirectly (i.e. derived from prices).

Level 3 - Inputs for the assets or liabilities that are not based on observable market data (unobservable inputs).

## The following table presents fair value hierarchy of assets and liabilities as at March 31, 2023

Particulars	As at March 31,	Fair value measurement at end of reporting year		
	2023	Level 1	Level 2	Level 3
Loans: Security deposits (at amortised cost)	194.87			194.87
Investments (at fair value)	368.85	201.13	-	167.72

The following table presents fair value hierarchy of assets and liabilities as at March 31, 2022

Particulars	As at March 31,	Fair value measurement at end or reporting year		
	2022	Level 1	Level 2	Level 3
Loans: Security deposits (at amortised cost)	140.47			140.47
Investments (at fair value)	398.70	189.66	-	209.04

## **37 CAPITAL MANAGEMENT**

For the purpose of the Company's capital management, capital includes issued equity capital and all other equity reserves attributable to the equity holders and long-term and short-term borrowings. The primary objective of the Company's capital management is to maximise the shareholder's value.

## The capital structure is as follows:

	As at Mare	As at March 31, 2023		As at March 31, 2022	
Particulars	Amount	Percentage of total capital	Amount	Percentage of total capital	
Total equity attributable to the equity share holders of the Company	849.35	81.45%	714.02	68.47%	
Non-current Borrowings	120.10	11.52%	58.95	5.65%	
Short-term borrowings	346.59	33.24%	269.78	25.87%	
Total	1316.04	126.21%	1042.75	100%	

The Company is predominantly equity financed which is evident from the capital structure table. Further, the Company has always been a net cash Company with cash and bank balances along with current financial assets which is predominantly receivables.

- 38 No funds have been advanced or loaned or invested (either from borrowed funds or share premium or any other sources or kind of funds) by the Company to or in any other person(s) or entity(ies), including foreign entities ("Intermediaries") with the understanding, whether recorded in writing or otherwise, that the Intermediary shall lend or invest in party identified by or on behalf of the Company (Ultimate Beneficiaries). The Company has not received any fund from any party(s) (Funding Party) with the understanding that the Company shall whether, directly or indirectly lend or invest in other persons or entities identified by or on behalf of the Company ("Ultimate Beneficiaries") or provide any guarantee, security or the like on behalf of the Ultimate Beneficiaries.
- 39 The Code on Social Security 2020 ("the Code") relating employee benefits, during the employment and post employment, has received presidential assent on September 28, 2020. The Code has been published in the Gazette of India. Further, the Ministry of Labour and Employment has released draft rules for the Code on November 13, 2020. However, the effective date from which the changes are applicable is yet to be notified and rules for quantifying the financial impact are yet to be issued. The Company will assess the impact of the Code and will give appropriate impact in the financial statements in the period in which the Code becomes effective and the related rules to determine the financial impact are published.

## 40 Dividends:

- i) The Board of directors of the Company have declared an interim dividend of Rs. 3/- (previous year: Rs.6/-) per equity share of Rs.10/- fully paid up share during the year ended March 31, 2023.
- ii) The Board of directors of the Company have proposed final dividend of Rs.4/- (Previous Year: Rs.2.50/-) per equity share of Rs.10/- fully paid up for the year ended March 31, 2023 which is subject to approval of the members.

#### 41 Additional Disclosures:

- (i) Transactions and balances with companies which have been removed from register of Companies [struck off companies] as at the above reporting periods is Nil.
- (ii) The Company has not traded / invested in Crypto currency.
- (iii) The Company has no such transaction which is not recorded in the books of accounts that has been surrendered or disclosed as income during the year in the tax assessments under the Income Tax Act, 1961 (such as, search or survey or any other relevant provisions of the Income Tax Act, 1961).
- (iv) The Company is not a declared wilful defaulter by any bank or financial Institution or other lender.
- (v) The Company does not have any Benami property, where any proceeding has been initiated or pending against the Company for holding any Benami property.
- (vi) The company has granted loans to related parties as follows:

Type of Borrower	Amount of loan or advance in the nature of loan outstanding	Percentage to the total Loans and Advances in the nature of loans
Subsidiaries	185.79	100%

- (vii) Satisfaction of charges registered with HSBC Bank is pending as on March 31, 2023 for the period exceeding 90 days.
- 42 The Board of Directors of the company has approved the merger of ASM Digital Engineering Private Limited with the company (w.e.f. 01.04.2023). The company has filed necessary documents with the National Company Law Tribunal(NCLT) and required accounting treatment will be given with effect from the date approved by NCLT.

#### 43 RECENT AMENDMENTS TO STANDARDS:

Ministry of Corporate Affairs ("MCA") notifies newstandards or amendments to the existing standards under Companies (Indian Accounting Standards) Rules as issued from time to time. On March 31, 2023, MCA amended the Companies (Indian Accounting Standards) Amendment Rules, 2023, as below:

#### Ind AS 1 - Presentation of financial Statements:

This amendment requires the entities to disclose their material accounting policies rather than their significant accounting policies.

## Ind AS 8 - Accounting Policies, Changes in Accounting Estimates and Errors:

This amendment has introduced a definition of 'accounting estimates' and included amendments to Ind AS 8 to help entities distinguish changes in accounting policies from changes in accounting estimates.

#### Ind AS 12 - Income Taxes:

This amendment has narrowed the scope of the initial recognition exemption so that it doesnot apply to transactions that giverise to equal and off setting temporary differences.

The effective date for adoption of this amendment is annual periods beginning on or after April 1, 2023. The amendments are not expected to have a material impact on the Company.

44 Previous year figures have been regrouped/ recasted wherever necessary to conform with current year figures.

For and on behalf of Board of Directors **ASM Technologies Limited** 

In Accordance with our Report Attached for **BK Ramadhyani & Co. LLP** 

Chartered Accountants

Firm Registration No.: 0028785/S200021

M R Vikram Rabindra Srikantan M Lakshminarayan Shekar Viswanathan CA. C R Deepak

Chairman Managing Director Director Director Partner Membership No.: 215398

Ramesh RadhakrishnanPreeti RabindraNarsingh RathodVanishree KulkarniDirectorDirectorChief Financial OfficerCompany Secretary

Place: Bangalore Date: May 30, 2023

## INDEPENDENT AUDITOR'S REPORT

## To the Members of ASM Technologies Limited

## Report on Audit of the Consolidated Ind AS Financial Statements

## **Opinion:**

We have audited the Consolidated Ind AS financial statements of ASM Technologies Limited ("the Company") and its subsidiaries and joint venture (collectively referred as "the Group") which comprise of balance sheet as at March 31, 2023, the statement of profit & loss, statement of changes in equity, the cashflow statement for the year then ended, and notes to Consolidated Ind AS financial statements including a summary of significant accounting policies and other explanatory information.

In our opinion and to the best of our information and according to the explanations given to us, the aforesaid consolidated Ind AS financial statements give the information required by the Companies Act, 2013 ("the Act") in the manner so required and give a true and fair view in conformity with the Indian Accounting Standards prescribed under section 133 of the Act read with the Companies (Indian Accounting Standards) Rules, 2015 as amended ("Ind AS") and other accounting principles generally accepted in India, of the state of affairs of the Company as at March 31, 2023, profits, changes in equity and its cash flows for the year ended on that date.

## **Basis of Opinion:**

We conducted our audit in accordance with the Standards on Auditing ("SAs") specified under section 143(10) of the Companies Act, 2013 ("the Act"). Our responsibilities under those Standards are further described in the Auditor's Responsibilities for the Audit of the Financial Statements section of our report. We are independent of the Company in accordance with the Code of Ethics issued by the Institute of Chartered Accountants of India together with the ethical requirements that are relevant to our audit of the Ind AS financial statements under the provisions of the Act and the Rules thereunder, and we have fulfilled our other ethical responsibilities in accordance with these requirements and the Code of Ethics. We believe that the audit evidence we have obtained is sufficient and appropriate to provide a basis for our opinion.

#### **Key Audit Matters:**

Key audit matters are those matters that, in our professional judgment, were of most significance in our audit of the Consolidated Ind AS financial statements for the financial year ended March 31, 2023. These matters were addressed in the context of our audit of the consolidated Ind AS financial statements as a whole, and in forming our opinion thereon, and we do not provide a separate opinion on these matters. For each matter below, our description of how our audit addressed the matter is provided in that context.

## **Key audit matters**

## How our audit addressed the key audit matter

# Adoption of Ind AS 115 - Revenue from Contract with Customers as described in note 2.2 (i). and note 16 of the Consolidated Ind AS financial statements:

The Company has accounted revenue as per Ind AS 115 - Revenue from Contracts with Customers.

Application of Ind AS 115, including selection of transition method involves significant judgment in determining when 'control' of the goods or services underlying the performance obligation is transferred to the customer and the transition method to be applied.

As the revenue recognition, due to the significance of the balance to the financial statements as a whole, we regard this as a key audit matter.

As part of our audit procedures, our procedures included the following:

- We have read the accounting policy for revenue recognition and assessed compliance of the policy in terms of principles enunciated under Ind AS 115.
- We obtained and understood the revenue recognition process including determination of point of transfer of control and completion of performance obligation.
- We performed test of details, on a sample basis, and examined the underlying customer contracts.
- We examined the disclosures made by management in compliance with the requirements of Ind AS 115.

#### **Conclusion:**

Our procedures did not identify any material exceptions.

#### Other Matters:

- i) We did not audit ASM Digital Technologies Pte Ltd (Formerly known as Advanced Synergic Pte Limited) Singapore, subsidiary included in this Ind AS consolidated financial statements, whose financial statements reflect total assets of Rs.21.56 million as at March 31, 2023, total revenues of Rs. 46.06 million, total net loss after tax Rs. 0.60 million as considered in these consolidated financial statements. The standalone financial statements have been audited by the other auditor whose report has been furnished to us by the management and our opinion on the consolidated financial statements, in so far as it relates to the amounts and disclosures included in respect of the subsidiary, is solely based on the report of the other auditor.
- ii) Consolidated financial statements include unaudited financial statements of ESR Associates Inc., USA, whose financial statements reflect total assets of Rs. nil million as at March 31, 2023, total revenues of Rs. Nil million, total net loss after tax Rs. 0.05 million as considered in this consolidated financial statement. These financial statements are unaudited and have been furnished to us by the Management and our opinion on the Statement, in so far as it relates to the amounts and disclosures included in respect of this subsidiary based solely on such unaudited financial statements. In our opinion and according to the information and explanations given to us by the Company, these financial statements are not material to the Group.

#### Other Information ["Information Other than the Financial Statements and Auditor's Report Thereon"]

The Company's Board of Directors are responsible for the other information. The other information comprises the information included in the board report but does not include the financial statements and our auditor's report thereon.

Our opinion on the financial statements does not cover the other information and we do not express any form of assurance conclusion thereon.

In connection with our audit of the financial statements, our responsibility is to read the other information and, in doing so, consider whether the other information is materially inconsistent with the financial statements or our knowledge obtained in the audit or otherwise appears to be materially misstated. If, based on the work we have performed, we conclude that there is a material misstatement of this other information, we are required to report that fact. We have nothing to report in this regard.

In connection with our audit of the financial statements, our responsibility is to read the other information identified above when it becomes available and, in doing so, consider whether the other information is materially inconsistent with the Ind AS financial statements or our knowledge obtained in the audit, or otherwise appears to be materially misstated.

## Management's Responsibility for Consolidated Ind AS Financial Statements:

The Company's Board of Directors is responsible for the matters stated in section 134(5) of the Act, with respect to the preparation of these Consolidated Ind AS financial statements that give a true and fair view of the financial position, financial performance, changes in equity and cash flows of the Company in accordance with6 the accounting principles generally accepted in India, including the accounting standards specified under section 133 of the Act. This responsibility also includes maintenance of adequate accounting records in accordance with the provisions of the Act for safeguarding of the assets of the Company and for preventing and detecting frauds and other irregularities; selection and application of appropriate implementation and maintenance of accounting policies; making judgments and estimates that are reasonable and prudent; and design, implementation and maintenance of adequate internal financial controls, that were operating effectively for ensuring the accuracy and completeness of the accounting records, relevant to the preparation and presentation of the Ind AS financial statement that give a true and fair view and are free from material misstatement, whether due to fraud or error.

In preparing the financial statements, management is responsible for assessing the Company's ability to continue as a going concern, disclosing, as applicable, matters related to going concern and using the going concern basis of accounting unless management either intends to liquidate the Company or to cease operations, or has no realistic alternative but to do so.

Those Board of Directors are also responsible for overseeing the Company's financial reporting process.

## Auditor's Responsibilities for the Audit of the Consolidated Ind AS Financial Statements:

Our objectives are to obtain reasonable assurance about whether the financial statements as a whole are free from material misstatement, whether due to fraud or error and to issue an auditor's report that includes our opinion. Reasonable assurance is a high level of assurance but is not a guarantee that an audit conducted in accordance with SAs will always detect a material misstatement when it exists. Misstatements can arise from fraud or error and are considered material if, individually or in the aggregate, they could reasonably be expected to influence the economic decisions of users taken on the basis of these financial statements.

As part of an audit in accordance with SAs, we exercise professional judgement and maintain professional scepticism through the audit. We also:

- Identify and assess the risks of material misstatement of the Consolidated Ind AS financial statements, whether due to fraud or error, design and perform audit procedures responsive to those risks and obtain audit evidence that is sufficient and appropriate to provide a basis for our opinion. The risk of not detecting a material misstatement resulting from fraud is higher than for one resulting from error, as fraud may involve collusion, forgery, intentional omissions, misrepresentations, or the override of internal control.
- Obtain an understanding of internal control relevant to the audit in order to design audit procedures that are appropriate in the circumstances. Under section 143(3)(i) of the Act, we are also responsible for expressing our opinion on whether the company has adequate internal financial controls system in place and the operating effectiveness of such controls.
- Evaluate the appropriateness of accounting policies used and the reasonableness of accounting estimates and related disclosures made by management.
- Conclude on the appropriateness of management's use of the going concern basis of accounting and, based on the audit evidence obtained, whether a material uncertainty exists related to events or conditions that may cast significant doubt on the ability of the Company to continue as a going concern. If we conclude that a material uncertainty exists, we are required to draw attention in our auditor's report to the related disclosures in the Consolidated financial statements or, if such disclosures are inadequate, to modify our opinion. Our conclusions are based on the audit evidence obtained up to the date of our auditor's report. However, future events or conditions may cause the Company to cease to continue as a going concern.
- Evaluate the overall presentation, structure and content of the consolidated financial statements, including the disclosures, and whether the consolidated financial statements represent the underlying transactions and events in a manner that achieves fair presentation.

We communicate with those charged with governance regarding, among other matters, the planned scope and timing of the audit and significant audit findings, including any significant deficiencies in internal control that we identify during our audit.

We also provide those charged with governance with a statement that we have complied with relevant ethical requirements regarding independence, and to communicate with them all relationships and other matters that may reasonably be thought to bear on our independence, and where applicable, related safeguards.

## Report on Other Legal and Regulatory Requirements:

As required by Section 143(3) of the Act, we report that:

- a) We have sought and obtained all the information and explanations which to the best of our knowledge and belief were necessary for the purposes of our audit.
- b) In our opinion, proper books of account as required by law have been kept by the Company so far as it appears from our examination of those books

- c) The Balance Sheet, the Statement of Profit and Loss, statement of changes in equity and the Cash Flow Statement dealt with by this Report are in agreement with the books of account.
- d) In our opinion, the aforesaid Consolidated financial statements comply with the Accounting Standards specified under Section 133 of the Act.
- e) On the basis of the written representations received from the directors as on March 31, 2023 taken on record by the Board of Directors, none of the directors is disqualified as on March 31, 2023 from being appointed as a director in terms of Section 164 (2) of the Act.
- f) With respect to the adequacy of the internal financial controls over financial reporting of the Company and the operating effectiveness of such controls, refer to our separate Report in "Annexure A".
- g) With respect to the other matters to be included in the Auditor's Report in accordance with requirement of Section 197 (16) of the Act, as amended:
  - In our opinion and according to the information and explanation given to us, the remuneration paid during the current year by the Company is in accordance with the provisions of Section 197 of the Act. The remuneration paid to any director/ manager by the Company, is not in excess of the limit laid down under Section 197 of the Act. The Ministry of Corporate Affairs has not prescribed other details under Section 197(16) which are required to be commented upon by us.
- h) With respect to the other matters to be included in the Auditor's Report in accordance with Rule 11 of the Companies (Audit and Auditors) Rules, 2014, in our opinion and to the best of our information and according to the explanations given to us:
  - i) The Company has disclosed its pending litigations which would impact its financial position in Note 30 of the Consolidated Ind AS financial statements.
  - ii) The Company did not have any long-term contracts as required under the applicable law or accounting standards, and also not entered into any derivative contracts, accordingly no provision is required to be made in respect of material foreseeable losses.
  - iii) There were no amounts which were required to be transferred to the Investor Education and Protection Fund by the Company.
  - iv) a. The Management has represented that, to the best of its knowledge and belief, no funds (which are material either individually or in the aggregate) have been advanced or loaned or invested (either from borrowed funds or share premium or any other sources or kind of funds) by the Company to or in any other person or entity, including foreign entity ("Intermediaries"), with the understanding, whether recorded in writing or otherwise, that the Intermediary shall, whether, directly or indirectly lend or invest in other persons or entities identified in any manner whatsoever by or on behalf of the Company ("Ultimate Beneficiaries") or provide any guarantee, security or the like on behalf of the Ultimate Beneficiaries
    - b. The Management has represented, that, to the best of its knowledge and belief, no funds (which are material either individually or in the aggregate) have been received by the Company from any person or entity, including foreign entity ("Funding Parties"), with the understanding, whether recorded in writing or otherwise, that the Company shall, whether, directly or indirectly, lend or invest in other persons or entities identified in any manner whatsoever by or on behalf of the Funding Party ("Ultimate Beneficiaries") or provide any guarantee, security or the like on behalf of the Ultimate Beneficiaries
    - c. Based on the audit procedures that have been considered reasonable and appropriate in the circumstances, nothing has come to our notice that has caused us to believe that the representations under sub-clause (i) and (ii) of Rule 11(e), as provided under (a) and (b) above, contain any material misstatement

- v. As stated in the Note 41 of the financial statements:
  - a) The Final dividend proposed in the previous year, declared and paid by the Company during the year is in accordance with section 123 of the Act, as applicable
  - b) The interim dividend declared and paid by the Company during the year and until the date of this report is in compliance with section 123 of the Act
  - c) The Board of directors of the Company have proposed final dividend for the year which is subject to approval of the members at the ensuing annual general meeting. The amount of dividend proposed is in accordance with the section 123 of the Act as applicable.
- vi. As per proviso to Rule 3(1) of the Companies (Accounts) Rules, 2014 for maintaining books of account using accounting software which has a feature of recording audit trail (edit log) facility is applicable to the Company with effect from April 1, 2023, and accordingly, reporting under Rule 11(g) of Companies (Audit and Auditors) Rules, 2014 is not applicable for the financial year ended March 31, 2023
- vii. With respect to the matters specified in paragraphs 3(xxi) and 4 of the Companies (Auditor's Report) Order, 2020 (the "Order"/ "CARO") issued by the Central Government in terms of Section 143(11) of the Act, to be included in the Auditor's report, according to the information and explanations given to us, and based on the CARO reports issued by us for the Company and its subsidiaries included in the consolidated financial statements of the Company, to which reporting under CARO is applicable, has been qualified as under:

SI No	Name	CIN	Holding Company/ Subsidiary	Para reference
1	ASM Technologies Limited	L85110KA1992PLC013421	Holding Company	2(b)
2	ASM Technologies Limited	L85110KA1992PLC013421	Holding Company	3(c)
3	ASM Digital Engineering Private Limited	U72900KA2006PTC049744	Subsidiary	7(a)

## For B.K.RAMADHYANI & CO LLP

Chartered Accountants
Firm Registration No. 002878S/S200021

(CA C R Deepak)

Partner
Membership No. 215398
UDIN: 23215398BGYCKR8302

Place: Bangalore Date: May 30, 2023

## ANNEXURE – A

REFERRED TO IN PARAGRAPH I UNDER THE HEADING "REPORT ON OTHER LEGAL AND REGULATORY REQUIREMENTS" OF OUR REPORT TO THE MEMBERS OF ASM TECHNOLOGIES LIMITED.

Report on the Internal Financial Controls under Clause (i) of Sub-section 3 of Section 143 of the Companies Act, 2013 ("the Act"):

In conjunction with our audit of Ind AS consolidated financial statements of the Company as of and for the year ended March 31, 2023, we have audited the internal controls over financial reporting of ASM Technologies Limited ("the Holding Company") and its subsidiary companies which are incorporated in India, as of that date.

## Management's Responsibility for Internal Financial Controls:

The respective Board of Directors of the Holding Company and its subsidiaries, which are companies incorporated in India, are responsible for establishing and maintaining internal financial controls based on "the internal control over financial reporting criteria established by the Company considering the essential components of internal control stated in the Guidance Note on Audit of Internal Financial Controls Over Financial Reporting ("the Guidance Note") issued by the Institute of Chartered Accountants of India ("ICAI"). These responsibilities include the design, implementation and maintenance of adequate internal financial controls that were operating effectively for ensuring the orderly and efficient conduct of its business, including adherence to company's policies, the safeguarding of its assets, the prevention and detection of frauds and errors, the accuracy and completeness of the accounting records, and the timely preparation of reliable financial information, as required under the Companies Act, 2013 ("the Act").

## Auditors' Responsibility:

Our responsibility is to express an opinion on the Company's internal financial controls over financial reporting based on our audit. We conducted our audit in accordance with the Guidance Note on Audit of Internal Financial Controls Over Financial Reporting (the "Guidance Note") and the Standards on Auditing, issued by ICAI and deemed to be prescribed under section 143(10) of the Act, to the extent applicable to an audit of internal financial controls, both applicable to an audit of Internal Financial Controls and, both issued by the Institute of Chartered Accountants of India. Those Standards and the Guidance Note require that we comply with ethical requirements and plan and perform the audit to obtain reasonable assurance about whether adequate internal financial controls over financial reporting was established and maintained and if such controls operated effectively in all material respects.

Our audit involves performing procedures to obtain audit evidence about the adequacy of the internal financial controls system over financial reporting and their operating effectiveness. Our audit of internal financial controls over financial reporting included obtaining an understanding of internal financial controls over financial reporting, assessing the risk that a material weakness exists, and testing and evaluating the design and operating effectiveness of internal control based on the assessed risk. The procedures selected depend on the auditor's judgement, including the assessment of the risks of material misstatement of the financial statements, whether due to fraud or error.

We believe that the audit evidence we have obtained is sufficient and appropriate to provide a basis for our audit opinion on the Company's internal financial controls system over financial reporting.

## Meaning of Internal Financial Controls Over Financial Reporting:

A company's internal financial control over financial reporting is a process designed to provide reasonable assurance regarding the reliability of financial reporting and the preparation of financial statements for external purposes in accordance with generally accepted accounting principles. A company's internal financial control over financial reporting includes those policies and procedures that (1) pertain to the maintenance of records that, in reasonable detail, accurately and fairly reflect the transactions and dispositions of the assets of the company; (2) provide reasonable assurance that transactions are recorded as necessary to permit preparation of financial statements in

accordance with generally accepted accounting principles, and that receipts and expenditures of the company are being made only in accordance with authorizations of management and directors of the company; and (3) provide reasonable assurance regarding prevention or timely detection of unauthorized acquisition, use, or disposition of the company's assets that could have a material effect on the financial statements.

## **Inherent Limitations of Internal Financial Controls Over Financial Reporting:**

Because of the inherent limitations of internal financial controls over financial reporting, including the possibility of collusion or improper management override of controls, material misstatements due to error or fraud may occur and not be detected. Also, projections of any evaluation of the internal financial controls over financial reporting to future periods are subject to the risk that the internal financial control over financial reporting may become inadequate because of changes in conditions, or that the degree of compliance with the policies or procedures may deteriorate.

#### **Opinion:**

In our opinion, the Holding Company and its subsidiary companies which are incorporated in India have, in all material respects, an adequate internal financial controls system over financial reporting and such internal financial controls over financial reporting were operating effectively as at March 31, 2023, based on "the internal control over financial reporting criteria established by the Company considering the essential components of internal control stated in the Guidance Note on Audit of Internal Financial Controls Over Financial Reporting issued by the Institute of Chartered Accountants of India".

#### For B.K.RAMADHYANI & CO LLP

Chartered Accountants
Firm Registration No. 002878S/S200021

(CA C R Deepak)

Partner Membership No. 215398 UDIN: 23215398BGYCKR8302

Place: Bangalore Date: May 30, 2023

#### Consolidated Balance Sheet As At March 31, 2023

(All amounts in Indian Rupees millions, except as otherwise stated)

ASSETS	Particulars	Note	As at March 31, 2023	As at March 31, 2022
(1) Non-current assets (a) (a) Property Plant and Equipment (b) Intangible Assets (c) Capital work in progress (d) Goodwill on consolidation (e) Financial Assets (i) Investments (i) Loans (ii) Loans (ii) Loans (iii) Loans	ACCETO		2025	2022
(a) Property, Plant and Equipment (b) Intageible Assets (c) Capital work in progress (d) Goodwill on consolidation (c) Financial Assets (i) Investments (i) Investments (ii) Loans (d) Color (d) Col				
(b) Intangible Assets (c) Capital work in progress (d)Goodwill on consolidation (e) Financial Assets (i) Investments (i) Investments (ii) Loans (f) Deferred tax assets (net) (g) Other non-current liabilities (i) Investments (iii) Loans (f) Deferred tax assets (net) (g) Other non-current liabilities (ii) Investments (iii) Loans (f) Deferred tax assets (net) (g) Other non-current liabilities (ii) Investments (iii) Investment (iii) Investments (iii) Investments (iii) Investment (iiii) Investment (iii) Investment (		2.1	212.72	106.47
Color   Colo				
display   disp				82.72
(e) Financial Assets (i) Investments (ii) Loans (i) Deferred tax assets (net) (g) Other non-current assets (a) Investments (b) Financial Assets (i) Investments (i) Investments (i) Investments (ii) Irade receivables (iii) Cash and cash equivalents (iv) Loans (vi) Others	(c) Capital work in progress	3.3		
(i) Investments (ii) Loans (ii) Loans (i) Deferred tax assets (net) (g) Other non-current assets (g) Other non-current assets (g) Other non-current assets (a) Inventories (b) Financial Assets (i) Investments (ii) Trade receivables (iii) Trade receivables (iii) Trade and each equivalents (iii) Trade and each equivalents (iii) Gash and cash equivalents (iii) Gash and cash equivalents (iii) Gash and cash equivalents (iv) Others (v) Loans (vi) Others (v) Loans Total  Total  EQUITY AND LIABILITIES EQUITY (a) Equity Share capital (b) Other Equity Non Controlling Interest  Total  LIABILITIES (i) Borrowings (ii) Lease Liabilities (i) Borrowings (ii) Lease Liabilities (i) Borrowings (ii) Lease Liabilities (ii) Borrowings (ii) Lease Liabilities (iii)			0.73	0.73
(ii) Loans (1) Deferred tax assets (net) (2) Other non-current assets (2) Other non-current assets (3) Inventories (4) Financial Assets (1) Investments (1) In		4.00	1=1 10	100.50
(f) Deferred tax assets (net) (g) Other non-current assets (g) Other non-current assets (a) Inventories (b) Financial Assets (i) Investments (ii) Trade receivables (iii) Cash and cash equivalents (iii) Cash and cash equivalents (iii) Gash and cash equivalents (iv) Dans (vi) Dans (vi) Others (c) Other current assets  Total  Total  EQUITY AND LIABILITIES EQUITY (a) Equity Share capital (b) Other Equity Attributable to Equity holders of the parent Non Controlling Interest  Total  LIABILITIES (i) Deferred tax liabilities (i) Browwings (ii) Lease Liabilities (i) Browwings (ii) Lease Liabilities (ii) Equity Control assets (iii) Cash and cash equivalents (iii) Assets  Total  10 103.00 100.00 11 614.33 10.00 100.00 11 614.33 10.00 100.00 11 614.33 10.00 100.00 11 614.33 10.00 100.00 11 614.33 10.00 100.00 11 614.33 10.00 100.00 11 614.33 10.00 100.00 11 614.30 10 100.00 100.00 11 614.30 10 100.00 100.00 11 614.30 10 100.00 11 614.30 10 100.00 11 614.30 1				
Company				
C2 Current assets				
(a) Inventories (a) Inventories (b) Financial Assets (i) Investments (ii) Irrade receivables (iii) Cash and cash equivalents (iv) Bank balances other than (iii) above (iv) Bank balances other than (iii) above (v) Uoans (vi) Others (c) Other current assets  Total  Total Assets  Fourity AND LIABILITIES EQUITY (a) Equity Share capital (b) Other Equity Attributable to Equity holders of the parent Non Controlling Interest (i) Borrowings (ii) Lasse Liabilities (i) Borrowings (ii) Lease Liabilities (i) Borrowings (ii) Lease Liabilities (i) Borrowings (ii) Lease Liabilities (ii) Borrowings (ii) Lease Liabilities (iii) Current liabilities (i) Borrowings (ii) Lease Liabilities (iii) Trade payables (A) total outstanding dues of micro and small enterprises (iv) Other financial Liabilities (iv)		6		
(a) Inventories (b) Financial Assets (i) Investments (ii) Trade receivables (ii) Trade receivables (iii) Trade receivables (iii) Tade receivables (iii) Description of the parent (v) Dans (v) Dans (v) Others (v) Others (v) Other S (v) Other current assets  Total  Total Assets  EQUITY (a) Equity Nan Liabilities (b) Other Equity (a) Equity Share capital (b) Other Equity (a) Equity Share capital (b) Other Equity (c) Equity Controlling Interest Total  LIABILITIES (i) Non-current liabilities (i) Borrowings (ii) Lease Liabilities (i) Borrowings (ii) Lease Liabilities (i) Borrowings (ii) Lease Liabilities (ii) Lease Liabilities (ii) Lease Liabilities (iii) Lease Liabilities (iii) Lease Liabilities (iii) Trade payables (iv) Other financial liabilities (iv) O			834.17	541.79
(b) Financial Assets (i) Investments (ii) Irade receivables (iii) Cash and cash equivalents (iv) Bank balances other than (iii) above (v) Loans (vi) Others (c) Other current assets  Total  Total Assets  EQUITY AND LIABILITIES EQUITY (a) Equity Share capital (b) Other Equity Attributable to Equity holders of the parent Non Controlling Interest (1) Non-current liabilities (a) Financial Liabilities (ii) Borrowings (ii) Lease Liabilities (ii) Borrowings (ii) Lease Liabilities (A) total outstanding dues of micro and small enterprises (iii) Cher surent liabilities (iii) Cher current liabilities (iii) Lease Liabilities (iii) Chere current liabilities (iii) Lease Liabilities (iv) Cher current liabilities (iv) Other current liabilities (iv) Other financial liabilities (iv) Other current liabilities (iv) Characteria Static Static Static Static Static St				
(i) Investments (ii) Trade receivables (iii) Trade receivables (iii) Trade receivables (iii) Cash and cash equivalents (iv) Bank balances other than (iii) above (iv) Bank balances other than (iii) above (iv) Others (v) Loans (vi) Others (vi) Others (c) Other current assets  Total  Total  Total Assets  EQUITY AND LIABILITIES EQUITY (a) Equity Share capital (b) Other Equity (a) Equity Share capital (b) Other Equity (c) Other other than (iii) above (a) Financial Liabilities (a) Financial Liabilities (i) Borrowings (ii) Lease Liabilities (i) Borrowings (ii) Lease Liabilities (ii) Borrowings (ii) Lease Liabilities (iii) Trade payables (A) total outstanding dues of micro and small enterprises (iii) Trade payables (A) total outstanding dues of recitors other than micro and small enterprises (iv) Other financial liabilities (iv) Other financial liabiliti		7	32.20	93.39
(ii) Trade receivables (iii) Cash and cash equivalents (iv) Bank balances other than (iii) above (iv) Loans (vi) Others (vi) Other current assets (vi) Other capital (vii) Other Equity (vii) Other Equity (vii) Other Equity (viii) Other Equity holders of the parent (viii) Other Equity (viii) Other Equity holders of the parent (viii) Other Capital (viii) Others (viii) Others (viii) Others (viii) Case Liabilities (viii) Lease Liabilities (viii) Lease Liabilities (viii) Lease Liabilities (viii) Case Liabilities (viii) Lease Liabilities (viii) Capitalies (viiii) Rade payables (viii) Capitalies (viiii) Rade valies (viiiii) Rade valies (viiii) Rade valies (viiiii) Rade valies (viiii) Rade valies (viiii) Rade valies (viiiii) Rade valies (viiiii) Rade valies (viiiiii) Rade valies (viiiii) Rade valies (vii	(b) Financial Assets			
(ii) Trade receivables (iii) Cash and cash equivalents (iv) Bank balances other than (iii) above (iv) Bank balances other than (iii) above (v) Loans (vi) Others (v) Other current assets (v) 13.74 (v) 1	(i) Investments	8 (i)	116.50	111.49
(iii) Cash and cash equivalents (iv) Bank balances other than (iii) above (iv) Bank balances other than (iii) above (iv) Choans (v) Loans (v) Others (c) Others (c) Other current assets  Total  Total  Total Assets  FOUITY  (a) Equity Share capital (b) Other Equity (b) Other Equity (c) Total  Total  Total  Total  Total  EQUITY (a) Equity Share capital (b) Other Equity (c) Total  Total  Total  Total  Total  Total  EQUITY (a) Equity holders of the parent Non Controlling Interest  Total  Total  Total  Total  10  103.00  100.0	(ii) Trade receivables	8 (ii)	545.75	569.03
(iv) Bank balances other than (iii) above (v) Loans (vi) Others (e) Other current assets  Total  Total  Total Assets  FOUITY AND LIABILITIES EQUITY (a) Equity Share capital (b) Other Equity Attributable to Equity holders of the parent Non Controlling Interest (a) Financial Liabilities (a) Financial Liabilities (i) Borrowings (ii) Lease Liabilities (iii) Brinowings (iii) Lease Liabilities (iii) Trade payables (iii) Cand Cand Cand Cand Cand Cand Cand Cand	(iii) Cash and cash equivalents	8 (iii)	10.23	19.50
(v) Loans (vi) Others (e) Other current assets  Total  Total Assets  Total Assets  FOUTTY AND LIABILITIES EQUITY (a) Equity Share capital (b) Other Equity (b) Other Equity (c) Total Controlling Interest Total  Total  Total  Total  Total  EQUITY AND LIABILITIES EQUITY (a) Equity Share capital (b) Other Equity (c) Total  Total  Total  Total  10  103.00  100.00  100.00  11  614.33  557.30  Attributable to Equity holders of the parent Non Controlling Interest Total  Tota	(iv) Bank balances other than (iii) above	8 (iii)	88.71	73.15
(vi) Others (c) Other current assets  Total  Total Assets  Total Total Assets  Total Total Assets  Total Tot		8 (iv)		
Co Other current assets				
Total Assets   1,686.42   1,461.10		9		
1,686.42   1,461.10				919.31
EQUITY AND LIABILITIES   EQUITY			33-1-1	, ,
EQUITY	Total Assets		1,686.42	1,461.10
(a) Equity Share capital (b) Other Equity Attributable to Equity holders of the parent Non Controlling Interest Non Controlling Interest Total  LIABILITIES (1) Non-current liabilities (a) Financial Liabilities (i) Borrowings (ii) Lease Liabilities (b) Provisions (c) Deferred tax liabilities (a) Financial Liabilities (i) Borrowings (ii) Lease Liabilities (i) Borrowings (ii) Lease Liabilities (ii) Borrowings (iii) Lease Liabilities (iii) Trade payables (iii) Trade payables (iii) Trade payables (iii) Trade payables (iv) Other financial liabilities (iv) Other current liabilities				
11	EQUITY			
Attributable to Equity holders of the parent Non Controlling Interest  Total  T	(a) Equity Share capital	10	103.00	100.00
Attributable to Equity holders of the parent Non Controlling Interest  Total  T	(b) Other Equity	11	614.33	557.30
Non Controlling Interest	Attributable to Equity holders of the parent			657.30
LIABILITIES         (1) Non-current liabilities       (a) Financial Liabilities         (i) Borrowings       12       197.83       96.91         (ii) Lease Liabilities       91.70       29.85         (b) Provisions       13       19.06       16.28         (c) Deferred tax liabilities (Net)       308.59       143.04         (2) Current liabilities       (a) Financial Liabilities       308.59       143.04         (i) Borrowings       14 (i)       411.70       354.51         (ii) Lease Liabilities       39.43       24.56         (iii) Trade payables       14 (ii)       39.43       24.56         (iii) Trade payables       14 (ii)       3.40       0.93         (B) total outstanding dues of micro and small enterprises       3.40       0.93         (b) Other financial liabilities       14 (iii)       8.5.65       151.41         (iv) Other financial liabilities       15 (i)       87.11       91.02         (c) Provisions       15 (ii)       51.37       33.19         Total       687.22       663.40	Non Controlling Interest		(26.72)	(2.64)
(1) Non-current liabilities       (a) Financial Liabilities         (i) Borrowings       12       197.83       96.91         (ii) Lease Liabilities       91.70       29.85         (b) Provisions       13       19.06       16.28         (c) Deferred tax liabilities (Net)       308.59       143.04         Total       308.59       143.04         (2) Current liabilities         (a) Financial Liabilities       14 (i)       411.70       354.51         (ii) Borrowings       14 (i)       411.70       354.51         (iii) Trade payables       14 (ii)       39.43       24.56         (iii) Trade payables       14 (ii)       3.40       0.93         (B) total outstanding dues of micro and small enterprises       85.65       151.41         (iv) Other financial liabilities       14 (iii)       8.56       7.78         (b) Other current liabilities       15 (i)       87.11       91.02         (c) Provisions       15 (ii)       51.37       33.19         Total       687.22       663.40	Total		690.61	654.66
(1) Non-current liabilities       (a) Financial Liabilities         (i) Borrowings       12       197.83       96.91         (ii) Lease Liabilities       91.70       29.85         (b) Provisions       13       19.06       16.28         (c) Deferred tax liabilities (Net)       308.59       143.04         Total       308.59       143.04         (2) Current liabilities         (a) Financial Liabilities       14 (i)       411.70       354.51         (ii) Borrowings       14 (i)       411.70       354.51         (iii) Trade payables       14 (ii)       39.43       24.56         (iii) Trade payables       14 (ii)       3.40       0.93         (B) total outstanding dues of micro and small enterprises       85.65       151.41         (iv) Other financial liabilities       14 (iii)       8.56       7.78         (b) Other current liabilities       15 (i)       87.11       91.02         (c) Provisions       15 (ii)       51.37       33.19         Total       687.22       663.40				
(a) Financial Liabilities       12       197.83       96.91         (ii) Lease Liabilities       91.70       29.85         (b) Provisions       13       19.06       16.28         (c) Deferred tax liabilities (Net)       308.59       143.04         (2) Current liabilities       411.70       354.51         (a) Financial Liabilities       39.43       24.56         (ii) Lease Liabilities       14 (ii)       39.43       24.56         (iii) Trade payables       14 (ii)       3.40       0.93         (B) total outstanding dues of micro and small enterprises (P) total outstanding dues of creditors other than micro       85.65       151.41         (iv) Other financial liabilities       14 (iii)       8.56       7.78         (b) Other current liabilities       15 (i)       87.11       91.02         (c) Provisions       15 (ii)       51.37       33.19         Total       687.22       663.40				
(i) Borrowings       12       197.83       96.91         (ii) Lease Liabilities       91.70       29.85         (b) Provisions       13       19.06       16.28         (c) Deferred tax liabilities (Net)       308.59       143.04         (2) Current liabilities       411.70       354.51         (a) Financial Liabilities       39.43       24.56         (ii) Lease Liabilities       14 (ii)       3.40       0.93         (iii) Trade payables       14 (ii)       3.40       0.93         (B) total outstanding dues of micro and small enterprises (B) total outstanding dues of creditors other than micro       85.65       151.41         (iv) Other financial liabilities       14 (iii)       8.56       7.78         (b) Other current liabilities       15 (i)       87.11       91.02         (c) Provisions       15 (ii)       51.37       33.19         Total       687.22       663.40				
(ii) Lease Liabilities       91.70       29.85         (b) Provisions       13       19.06       16.28         (c) Deferred tax liabilities (Net)       308.59       143.04         (2) Current liabilities       411.70       354.51         (a) Financial Liabilities       39.43       24.56         (ii) Lease Liabilities       14 (ii)       39.43       24.56         (iii) Trade payables       14 (ii)       3.40       0.93         (B) total outstanding dues of micro and small enterprises       85.65       151.41         (iv) Other financial liabilities       14 (iii)       8.56       7.78         (b) Other current liabilities       15 (i)       87.11       91.02         (c) Provisions       15 (ii)       51.37       33.19         Total       687.22       663.40	(a) Financial Liabilities			
(b) Provisions (c) Deferred tax liabilities (Net)  Total  (2) Current liabilities (a) Financial Liabilities (i) Borrowings (ii) Lease Liabilities (iii) Trade payables (A) total outstanding dues of micro and small enterprises (B) total outstanding dues of creditors other than micro and small enterprises (iv) Other financial liabilities (b) Other current liabilities (c) Provisions  Total  13  19.06  14.02  411.70  354.51  39.43  24.56  14 (ii)  3.40  0.93  85.65  151.41  91.02  15 (ii) 87.11  91.02  663.40	(i) Borrowings	12	197.83	96.91
(c) Deferred tax liabilities (Net)         Total       308.59       143.04         (2) Current liabilities       (a) Financial Liabilities       (ii) Borrowings       14 (i) 411.70 354.51         (ii) Lease Liabilities       39.43 24.56         (iii) Trade payables       14 (ii) (ii) 3.40 0.93         (B) total outstanding dues of micro and small enterprises (B) total outstanding dues of creditors other than micro and small enterprises (iv) Other financial liabilities       85.65 151.41         (iv) Other financial liabilities       14 (iii) 8.56 7.78         (b) Other current liabilities       15 (i) 87.11 91.02         (c) Provisions       15 (ii) 51.37 33.19         Total       687.22 663.40	(ii) Lease Liabilities		91.70	29.85
(c) Deferred tax liabilities (Net)         Total       308.59       143.04         (2) Current liabilities       (a) Financial Liabilities       (ii) Borrowings       14 (i) 411.70 354.51         (ii) Lease Liabilities       39.43 24.56         (iii) Trade payables       14 (ii) (ii) 3.40 0.93         (B) total outstanding dues of micro and small enterprises (B) total outstanding dues of creditors other than micro and small enterprises (iv) Other financial liabilities       85.65 151.41         (iv) Other financial liabilities       14 (iii) 8.56 7.78         (b) Other current liabilities       15 (i) 87.11 91.02         (c) Provisions       15 (ii) 51.37 33.19         Total       687.22 663.40		13		
Total   308.59   143.04	(c) Deferred tax liabilities (Net)	_		
(a) Financial Liabilities       14 (i)       411.70       354.51         (ii) Lease Liabilities       39.43       24.56         (iii) Trade payables       14 (ii)       3.40       0.93         (B) total outstanding dues of micro and small enterprises       85.65       151.41         (iv) Other financial liabilities       14 (iii)       8.56       7.78         (b) Other current liabilities       15 (i)       87.11       91.02         (c) Provisions       15 (ii)       51.37       33.19         Total       687.22       663.40			308.59	143.04
(a) Financial Liabilities       14 (i)       411.70       354.51         (ii) Lease Liabilities       39.43       24.56         (iii) Trade payables       14 (ii)       3.40       0.93         (B) total outstanding dues of micro and small enterprises       85.65       151.41         (iv) Other financial liabilities       14 (iii)       8.56       7.78         (b) Other current liabilities       15 (i)       87.11       91.02         (c) Provisions       15 (ii)       51.37       33.19         Total       687.22       663.40	(2) Current liabilities			
(i) Borrowings       14 (i)       411.70       354.51         (ii) Lease Liabilities       39.43       24.56         (iii) Trade payables       14 (ii)       3.40       0.93         (B) total outstanding dues of micro and small enterprises (B) total outstanding dues of creditors other than micro       85.65       151.41         (iv) Other financial liabilities       14 (iii)       8.56       7.78         (b) Other current liabilities       15 (i)       87.11       91.02         (c) Provisions       15 (ii)       51.37       33.19         Total       687.22       663.40				
(ii) Lease Liabilities       39.43       24.56         (iii) Trade payables       14 (ii)       3.40       0.93         (B) total outstanding dues of creditors other than micro       85.65       151.41         (iv) Other financial liabilities       14 (iii)       8.56       7.78         (b) Other current liabilities       15 (i)       87.11       91.02         (c) Provisions       15 (ii)       51.37       33.19         Total       687.22       663.40		14 (i)	411.70	354.51
(iii) Trade payables       14 (ii)         (A) total outstanding dues of micro and small enterprises       3.40       0.93         (B) total outstanding dues of creditors other than micro       85.65       151.41         (iv) Other financial liabilities       14 (iii)       8.56       7.78         (b) Other current liabilities       15 (i)       87.11       91.02         (c) Provisions       15 (ii)       51.37       33.19         Total       687.22       663.40	(ii) Lease Liabilities		39.43	24.56
(A) total outstanding dues of micro and small enterprises       3.40       0.93         (B) total outstanding dues of creditors other than micro       85.65       151.41         and small enterprises       14 (iii)       8.56       7.78         (b) Other current liabilities       15 (i)       87.11       91.02         (c) Provisions       15 (ii)       51.37       33.19         Total       687.22       663.40		14 (ii)		
(B) total outstanding dues of creditors other than micro       85.65       151.41         and small enterprises       14 (iii)       8.56       7.78         (b) Other current liabilities       15 (i)       87.11       91.02         (c) Provisions       15 (ii)       51.37       33.19         Total       687.22       663.40		()	3.40	0.93
and small enterprises       85.65       151.41         (iv) Other financial liabilities       14 (iii)       8.56       7.78         (b) Other current liabilities       15 (i)       87.11       91.02         (c) Provisions       15 (ii)       51.37       33.19         Total       687.22       663.40			****	****
(iv) Other financial liabilities       14 (iii)       8.56       7.78         (b) Other current liabilities       15 (i)       87.11       91.02         (c) Provisions       15 (ii)       51.37       33.19         Total       687.22       663.40			85,65	151.41
(b) Other current liabilities       15 (i)       87.11       91.02         (c) Provisions       15 (ii)       51.37       33.19         Total       687.22       663.40		14 (iii)		
(c) Provisions         15 (ii)         51.37         33.19           Total         687.22         663.40				
Total 687.22 663.40				
		15 (11)		
101ALEOU111 AND LIADILI11   1.000.42   1.401.10	TOTAL EQUITY AND LIABILITY		1,686.42	1,461.10

For and on behalf of Board of Directors

**ASM Technologies Limited** 

In Accordance with our Report Attached for **BK Ramadhyani & Co. LLP** Chartered Accountants

Firm Registration No.: 0028785/ S200021

MR Vikram Rabindra Srikantan M Lakshminarayan Shekar Viswanathan CA. C R Deepak
Chairman Managing Director Director Director Partner

Partner Membership No.: 215398

Ramesh Radhakrishnan Preeti Rabindra Narsingh Rathod Vanishree Kulkarni

Place: Bangalore Date: May 30, 2023

Director Director Chief Financial Officer Company Secretary

Place: Bangalore

# Consolidated Statement of Profit & Loss for the Year Ended March 31, 2023

(All amounts in Indian Rupees millions, except as otherwise stated)

Particulars	Notes	Current Year	Previous Year
Revenue from operations	16	2,204.08	1,916.73
Other income	17	63.11	69.31
Total Income (i)		2,267.19	1,986.04
Expenses		,	,
Cost of goods sold	18	200.34	129.26
(Increase)/ Decrease in Inventories	19	60.07	(32.68)
Employee benefits expense	20	1,388.92	1,271.37
Finance costs	21	71.76	55.84
Depreciation and amortization expense	22	85.14	44.42
Other expenses	23	344.49	338.50
Total expenses (ii)		2,150.72	1,806.71
Profit before tax and share of profits/(loss) of joint venture accounted for using the equity method		116.47	179.33
Share of net profit/(loss) of joint venture accounted for using the equity method (net of income tax)		(2.82)	(0.41)
Profit before tax		113.65	178.92
Tax expenses			
(i) Current tax		74.92	63.85
(ii) Deferred tax		(32.72)	(23.94)
Total tax expense		42.20	39.91
Profit/(Loss) for the year		71.45	139.01
Other Comprehensive Income			
A (i) Items that will not be reclassified to profit or loss			
Remeasurement of defined benefit plans		1.02	2.34
(ii) Income tax relating to items that will not be reclassified to profit or loss		(0.26)	(0.59)
Deferred tax on remeasurement of defined benefit plans		_	_
B (i) Items that will be reclassified to profit or loss			
Changes in fair value of investments in equity instruments		4.93	26.39
(ii) Income tax relating to items that will not be reclassified to profit or loss		1,00	
Deferred tax on remeasurement of defined benefit plans		(1.24)	(6.64)
(iii) Foreign currency transilation Reserve		(1.24)	11.76
(iii) Poleigii currency transflation Reserve		(10.50)	33.26
Total Comprehensive Income for the year		60.95	172.27
Profit/(loss) for the year		00.73	1/2,2/
Attributable to:			
Equity holders of the parent		95.50	146.09
Non-controlling interests		(24.05)	(7.08)
Other comprehensive income for the year		(24.03)	(7.08)
Attributable to:			
Equity holders of the parent		(10.47)	33.26
Non-controlling interests		(0.03)	33.20
Total comprehensive income for the year		(0.03)	_
Attributable to:			
Equity holders of the parent		85.03	179.35
			1
Non-controlling interests  Forming a non-coviet shore [nominal value of shore Re 10 (Moreh 21, 2022, Re 10)]		(24.08)	(7.08)
Earnings per equity share [nominal value of share Rs.10 (March 31, 2022: Rs.10)]	24	6.94	13.90
Basic and Diluted (in INR)		ordance with our	

For and on behalf of Board of Directors

**ASM Technologies Limited** 

In Accordance with our Report Attached for **BK Ramadhyani & Co. LLP** 

Chartered Accountants

Firm Registration No.: 0028785/ S200021

M R Vikram Rabindra Srikantan M Lakshminarayan Shekar Viswanathan CA. C R Deepak

Chairman Managing Director Director Director Partner

Membership No.: 215398

Ramesh RadhakrishnanPreeti RabindraNarsingh RathodVanishree KulkarniDirectorChief Financial OfficerCompany Secretary

Place: Bangalore Date: May 30, 2023

# Consolidated Cash Flow Statement For The Year Ended March 31, 2023

(All amounts in Indian Rupees millions, except as otherwise stated)

Particulars Particulars	Current Year	Previous Year
Cash flows from operating activities		
Profit / (loss) before tax	116.47	179.33
Adjustment to reconcile profit before tax to net cash flows:		
Depreciation and amortization expense	85.14	44.42
Finance costs	71.76	55.84
Interest income	(12.36)	(29.36)
Dividend income		-
Fair valuation of mutual fund	(11.47)	(4.81)
Provision for impairment of investments		5.26
(Profit)/ loss on sale of Property, Plant & Equipment	(0.40)	
(Profit)/loss on sale of investments	-	-
Operating profit before working capital changes	249.14	250.68
Movements in working capital:		
Increase/ (decrease) in trade payables	(63.29)	41.59
Increase/ (decrease) in other liabilities	(3.91)	8.23
Decrease / (increase) in Inventories	61.19	(33.80)
Decrease / (increase) in trade receivables	19.39	(66.53)
Decrease / (increase) in other non current assets	(0.28)	0.27
Decrease / (increase) in other current assets	(2.22)	(11.71)
Decrease / (increase) in loans and advances	(14.37)	(1.21)
Increase / (decrease) in provisions	10.95	9.53
Cash generated from /(used in) operations	256.60	197.05
Direct taxes paid, net	54.40	57.84
Net cash flow from/ (used in) operating activities (A)	202.20	139.21
Cash flows from investing activities		
Purchase of Property, plant & equipment (including capital work in progress and	(195.21)	(74.67)
capital advances)	, ,	(/1.0/)
Proceeds from sale of PPE	0.34	-
Purchase of non current investments	(10.10)	(26.91)
Purchase of current investments	(24.00)	(15.51)
Increase in non controlling interest	(24.08)	(6.97)
Increase/(decrease) in foreign currency translition reserve	(14.95)	11.76
(Increase)/decrease in other bank balances	(15.56)	(1.46)
Interest received	8.43	25.70
Net cash flow from/ (used in) investing activities (B)	(251.13)	(88.06)
Cash flows from financing activities		
Proceeds from issuance of share capital (including securities premium)	31.85	
Proceeds from long-term borrowings	163.95	
Repayment of long-term borrowings	(30.13)	(18.97)
Increase/(decrease) of short-term borrowings, net	24.28	121.78
Lease liability	(22.66)	(19.66)
Interest paid	(71.91)	(55.73)
Dividends paid (including tax on dividend)	(55.72)	(89.36)
Net cash flow from/ (used in) in financing activities (C)	39.66	(61.94)
Nat increase/(decrease) in each and each equivalents $(A + D + C)$	(9.27)	(10.79)
Net increase/(decrease) in cash and cash equivalents (A + B + C) Cash and cash equivalents at the beginning of the year	19.50	30.29
Cash and cash equivalents at the beginning of the year  Cash and cash equivalents at the end of the year	10.23	19.50
The Company has followed indirect cashflow method	10.23	17.30

For and on behalf of Board of Directors **ASM Technologies Limited** 

In Accordance with our Report Attached for BK Ramadhyani & Co. LLP

Chartered Accountants

Firm Registration No.: 0028785/ S200021

M R VikramRabindra SrikantanM LakshminarayanShekar ViswanathanCA. C R DeepakChairmanManaging DirectorDirectorDirectorPartner

Membership No.: 215398

Ramesh RadhakrishnanPreeti RabindraNarsingh RathodVanishree KulkarniDirectorChief Financial OfficerCompany Secretary

Place: Bangalore Date: May 30, 2023

# Consolidated Statement of Changes in Equity for the Year Ended March 31, 2023

(All amounts in Indian Rupees millions, except as otherwise stated)

## a. Equity Share Capital

## **Current Reporting Period:**

Particulars	Rs. In millions
Balance at the beginning of the current reporting period	100.00
Changes in Equity Share Capital due to prior period errors	-
Restated balance at the beginning of the current reporting period	100.00
Changes in Equity Share Capital during the current year	3.00
Balance at the end of the current reporting period	103.00

## **Previous Reporting Period:**

Particulars	Rs. In millions
Balance at the beginning of the current reporting period	100.00
Changes in Equity Share Capital due to prior period errors	-
Restated balance at the beginning of the current reporting period	100.00
Changes in Equity Share Capital during the current year	
Balance at the end of the current reporting period	100.00

## b. Other Equity

## **Current Reporting Period:**

Particulars	Reserves & Surplus				Other Comprehensive Income			
	General Reserve	Securities Premium	Capital Reserve	Retained earnings	Foreign currency translation reserve	Others	Non- Controlling Interest	Total
As at March 31, 2022	93.00	-	2.87	477.17	(34.16)	18.42	(2.64)	554.66
Profit/(loss) for the year	-	-	-	95.50	-	-	(24.08)	71.42
Received during the year	-	32.00	-	-	-	-	-	32.00
Other Comprehensive income	-	-	-	-	(14.95)	4.48	-	(10.47)
Dividend declared during the year	-	-	-	(56.65)	-	-	-	(56.65)
Utilized during the year	-	(3.15)	(0.20)	-	-	-	-	(3.35)
Transfer to retained earnings	-	-	-	-	ı	-	-	-
As at March 31, 2023	93.00	28.85	2.67	516.02	(49.11)	22.90	(26.72)	587.61
Previous reporting period:								
As at March 31, 2021	93.00	-	3.07	421.09	(45.92)	(3.08)	4.44	472.60
Profit/(loss) for the year	-	-	-	146.08	-	-	(7.08)	139.00
Received during the year	-	-	-	-	-	-	-	-
Other Comprehensive income	-	-	-	-	11.76	21.50	-	33.26
Dividend declared during the year	-	-	-	(90.00)	-	-	-	(90.00)
Utilized during the year for Bonus Issue	-	-	(0.20)	-	-	-	-	(0.20)
Transfer to retained earnings	-	-	-	-	-	-	-	-
As at March 31, 2022	93.00	-	2.87	477.17	(34.16)	18.42	(2.64)	554.66

## c. Nature and purpose of reserves:

#### i) General Reserve:

The general reserve is a free reserve which is used from time to time to transfer profits from retained earnings for appropriation purposes. As the general reserve is created by a transfer from one component of equity to another and is not an item of other comprehensive income. An amount of Rs. 17 million has been utilised for issue of bonus shares during the year 2020-21.

## ii) Security Premium:

Securities premium is used to record the premium on issue of shares. The reserve is utilised in accordance with the provisions of section 52 of the Companies Act, 2013. The additional reserve of Rs. 28.50Mn. has been credited due to rights issue of shares.

#### iii) Capital Reserve:

Capital Reserve is created on forfeiture of equity shares issued by the Company.

#### iv) Retained Earnings:

It comprises of the accumulated profits/(loss) of the Company.

For and on behalf of Board of Directors **ASM Technologies Limited** 

In Accordance with our Report Attached for BK Ramadhyani & Co. LLP

Chartered Accountants Firm Registration No.: 0028785/ S200021

MR Vikram Rabindra Srikantan M Lakshminarayan Shekar Viswanathan CA. C R Deepak Director Director Partner

Director Partner Membership No.: 215398

Ramesh RadhakrishnanPreeti RabindraNarsingh RathodVanishree KulkarniDirectorChief Financial OfficerCompany Secretary

Place: Bangalore Date: May 30, 2023

# Notes to Consolidated Financial Statements for the period ended March 31, 2023

## 1 CORPORATE INFORMATION:

ASM Technologies Limited along with its wholly-owned and controlled subsidiaries Advanced Synergic Pte Ltd, Singapore and Pinancle Talent Inc, USA and ESR Association Inc, USA wholly-owned and controlled subsidiaries of Advanced Synergic Pte Ltd, Singapore (collectively referred to as "Group") is a pioneer in providing world class consulting services in areas of Engineering services and Product Engineering services with successful offshore development & support centres in India and overseas for its global clientele.

The consolidated financial statements have been approved by the board of directors of the holding company on May 30, 2023.

## 2 SIGNIFICANT ACCOUNTING POLICIES:

## 2.1 Basis of Preparation:

## a) Statement of Compliance:

In accordance with the notification issued by the Ministry of Corporate Affairs, the Company has adopted Indian Accounting Standards ('Ind AS') notified under the Companies (Indian Accounting Standards) Rules, 2015 with effect from April 1, 2017. The financial statements of the Company are prepared and presented in accordance with Ind AS.

The financial statements have been prepared on the historical cost basis, except for certain financial instruments which are measured at fair values at the end of each reporting period, as explained in the accounting policies below. Historical cost is generally based on the fair value of the consideration given in exchange for goods and services.

## 2.2 Summary of significant accounting policies:

## a) Use of Estimates:

The preparation of financial statements in conformity with Ind AS requires the management to make judgements, estimates and assumptions that affect the reported amounts of revenues, expenses, assets and liabilities and the disclosure of contingent liabilities, at the end of the reporting period. Although these estimates are based on the management's best knowledge of current events and actions, uncertainty about these assumptions and estimates could result in the outcomes requiring a material adjustment to the carrying amounts of assets or liabilities in future periods. Any revision to accounting estimates is recognized prospectively.

## b) Current versus non-current classification:

The Company presents assets and liabilities in the balance sheet based on current/non-current classification.

An asset is treated as current when it is:

- Expected to be realised or intended to be sold or consumed in normal operating cycle.
- Held primarily for the purpose of trading
- Expected to be realised within twelve months after the reporting period, or
- Cash or cash equivalent unless restricted from being exchanged or used to settle a liability for at least twelve months after the reporting period.

All other assets are classified as non-current.

A liability is treated as current when:

- It is expected to be settled in normal operating cycle
- It is held primarily for the purpose of trading
- It is due to be settled within twelve months after the reporting period, or
- There is no unconditional right to defer the settlement of the liability for at least twelve months after the reporting period

All other liabilities are classified as non-current.

Deferred tax assets/ liabilities are classified as non-current assets/ liabilities.

## c) Property, Plant & Equipment:

Property, plant and equipment ("PPE") are stated at the cost of acquisition less accumulated depreciation and write down for, impairment if any. Direct costs are capitalised until the assets are ready to be put to use. Subsequent costs are included in the asset's carrying amount or recognized as a separate asset, as appropriate, only when it is probable that future economic benefits associated with the item will flow to the entity and the cost of the item can be measured reliably. All other expenses on existing assets, including day-to-day repair and maintenance expenditure and cost of replacing parts, which do not meet the definition of PPE as per Ind AS 16 are charged to the statement of profit and loss for the period during which such expenses are incurred.

Gains or losses arising from de-recognition of PPE are measured as the difference between the net disposal proceeds and the carrying amount of PPE and are recognized in the statement of profit and loss when the PPE is derecognized.

## d) Depreciation:

Depreciation is provided on straight-line method as per the rates specified in schedule II of the Companies Act, 2013 ("the Act"). Depreciation for the assets purchased/sold during the year is proportionately charged. The assets' residual values and useful lives are reviewed at each financial year end or whenever there are indicators for revision, and adjusted prospectively.

## e) Investment Properties:

Investment property represents properties held for rental yields and/or for capital appreciation or both rather than for:

- (a) use in the production or supply of services or for administrative purposes; or
- (b) sale in the ordinary course of business.

Investment property is stated at the cost of acquisition less accumulated depreciation.

Subsequent costs are included in the asset's carrying amount or recognized as a separate asset, as appropriate, only when it is probable that future economic benefits associated with the item will flow to the entity and the cost of the item can be measured reliably. All other expenses on existing assets, including day-to-day repair and maintenance expenditure and cost of replacing parts, which do not meet the definition of Investment Property as per Ind AS 40 are charged to the statement of profit and loss for the period during which such expenses are incurred.

## f) Intangible Assets:

Intangible assets acquired separately are measured on intial cost. Subsequently, carried at cost less accumulated amortization and accumulated impariment losses, if any.

Intangible assets comprising of computer software is amortised on a over a period of three years as estimated by the management.

Gains or losses arising from de-recognition of an intangible asset are measured as a difference between the net disposal proceeds and the carrying amount of the asset and are recognised in the statement of profit or loss when asset is derecognised.

## g) Leases:

## Where Company is a Lessee:

"The Company's lease asset classes primarily consist of leases for buildings. The Company assesses whether a contract contains a lease, at inception of a contract. A contract is, or contains, a lease if the contract conveys the right to control the use of an identified asset for a period of time in exchange for consideration. To assess whether a contract conveys the right to control the use of an identified asset, the Company assesses whether:

- (i) the contact involves the use of an identified asset
- (ii) the Company has substantially all of the economic benefits from use of the asset through the period of lease
- (iii) the Company has the right to direct the use of the asset. "

At the date of commencement of the lease, the Company recognizes a right-of-use asset ("ROU") and a corresponding lease liability for all lease arrangements in which it is a lessee, except for leases with a term of twelve months or less (short-term leases) and low value leases. For these short-term and low value leases, the Company recognizes the lease payments as an operating expense on a straight-line basis over the term of the lease.

Certain lease arrangements includes the options to extend or terminate the lease before the end of the lease term. ROU assets and lease liabilities includes these options when it is reasonably certain that they will be exercised.

The lease liability is initially measured at amortized cost at the present value of the future lease payments. The lease payments are discounted using the interest rate implicit in the lease or, if not readily determinable, using the incremental borrowing rates in the country of domicile of these leases. Lease liabilities are remeasured with a corresponding adjustment to the related right of use asset if the Company changes its assessment if whether it will exercise an extension or a termination option.

Lease liability and ROU asset have been separately presented in the Balance Sheet and lease payments have been classified as financing cash flows.

The borrowing rate applied to lease liabilities for discounting is 12.55%

## **Operating Leases**

Leases, where the lessor effectively retains substantially all the risks and benefits of ownership of the leased item, are classified as operating leases. Operating lease payments are recognised as an expense in the statement of profit and loss on a straight-line basis over the lease term except where the increase in lease outgoings are in line with expected general inflation to compensate the lessor's expected inflationary cost increases.

## (h) Employee benefits:

## Short term employee benefits:

The employee benefits payable wholly within twelve months of rendering the service are classified as short term employee benefits. Benefits such as salaries, leave travel allowance, short term compensated absences etc. and the expected cost of bonus are recognised in the period in which the employee renders the related service.

## Long term employee benefits:

#### (i) Defined Contribution Plans:

The Firm has contributed to state governed provident fund scheme, employee's state insurance scheme and employee pension scheme which are defined contribution plans. The contribution paid/ payable under the schemes is recognised during the period in which employee renders the related service.

## (ii) Defined Benefit Plans:

Gratuity, which is a defined benefit plan, is accrued based on an independent actuarial valuation, which is done based on project unit credit method as at the balance sheet date. The Company recognizes the net obligation of a defined benefit plan in its balance sheet as an asset or liability. Gains and losses through re-measurements of the net defined benefit liability/ (asset) are recognized in other comprehensive income. In accordance with Ind AS, re-measurement gains and losses on defined benefit plans recognized in OCI are not to be subsequently reclassified to statement of profit and loss. As required under Ind AS compliant Schedule III, the Company recognizes re-measurement gains and losses on defined benefit plans (net of tax) to retained earnings.

Accumulated leave, which is expected to be utilized within the next twelve months, is treated as short-term employee benefit. The Company measures the expected cost of such absences as the additional amount that it expects to pay as a result of the unused entitlement that has accumulated at the reporting date.

The Company treats accumulated leave expected to be carried forward beyond twelve months, as long-term employee benefit for measurement purposes. Such long-term compensated absences are provided for based on the actuarial valuation using the projected unit credit method, made at the end of each financial year. Actuarial gains/losses are immediately taken to the statement of profit and loss. The Company presents the accumulated leave liability as a current liability in the balance sheet, since it does not have an unconditional right to defer its settlement for twelve months after the reporting date.

## (i) Retirement benefits

Retirement benefit in the form of provident fund is a defined contribution scheme. The Company has no obligation, other than the contribution payable to the provident fund authorities. The contributions to the provident fund are charged to the statement of profit and loss for the year when the contributions are due.

Gratuity, which is a defined benefit plan, is accrued based on an independent actuarial valuation, which is done based on projected unit credit method as at the balance sheet date. Gains and losses through re-measurements of the net defined benefit obligation are recognized in other comprehensive income and are not subsequently reclassified to profit or loss. The defined benefit scheme for gratuity is currently unfunded.

## (ii) Other employee benefits

The undiscounted amount of short-term employee benefits expected to be paid in exchange for the services rendered by employees is recognised during the period when the employee renders the service. These benefits include compensated absences such as paid annual leave, overseas social security contributions and performance incentives.

#### i) Revenue Recognition:

The Company derives revenues primarily from IT related services. Effective April 01,2018, the Company has adopted Ind AS 115, "Revenue from Contracts with Customers". Revenue is recognized upon transfer of control of promised services to customers in an amount that refelects the considereation we expect to receive in for those services.

Revenue on time-and-material contracts are recognized as the related services are performed and revenue from the end of the last invoicing to the reporting date is recognized as unbilled revenue. Revenue from fixed-price, fixed-timeframe contracts, where the performance obligations are satisfied over time and where there is no uncertainty as to measurement or collectability of consideration, is recognized as per the percentage-of-completion method. When there is uncertainty as to measurement or ultimate collectability, revenue recognition is postponed until such uncertainty is resolved. Efforts or costs expended have been used to measure progress towards completion as there is a direct relationship between input and productivity.

The Company recognised incentive from government in respect of Service Exports from India Scheme based on claim lodged by the Company.

#### **Interest Income:**

Interest is accounted as per effective interest method. Interest income is included under the head "other income" in the statement of profit and loss. Interest income on term deposits & others are recognised on accrual basis. Interest income on account of financial instruments measured at amortised cost if any, is recognised using effective interest rate method.

#### **Dividend Income:**

Dividend is recorded when the right to receive payment is established. Interest income is recognized on effective interest method taking into account the amount outstanding and the applicable interest rate. Interest income is included under the head "other income" in the statement of profit and loss.

## j) Taxation:

Income tax expense comprises current tax expense and the net change in the deferred tax asset or liability during the year. Current and deferred tax are recognized in statement of profit or loss, except when they relate to items that are recognized in other comprehensive income or directly in equity, in which case, the current and deferred tax are also recognized in other comprehensive income or directly in equity, respectively.

Current income tax expense comprises taxes on income from operations in India and in foreign jurisdictions. Income tax payable in India is determined in accordance with the provisions of the Income Tax Act, 1961. Tax expense relating to foreign operations is determined in accordance with tax laws applicable in countries where such operations are domiciled. Minimum Alternative Tax (MAT) paid in accordance with the tax laws in India, which gives rise to future economic benefits in the form of adjustment of future income tax liability, is considered as an asset if there is convincing evidence that the Company will pay normal income tax in future years. Accordingly, MAT is recognised as an asset in the balance sheet when the asset can be measured reliably and it is probable that the future economic benefit associated with the assets will fructify.

Deferred income tax is recognized on temporary differences at the balance sheet date between the tax bases of assets and liabilities and their carrying amounts for financial reporting purposes, except when the deferred income tax arises from the initial recognition of goodwill or an asset or liability in a transaction that is not a business combination and affects neither accounting nor taxable profit or loss at the time of the transaction. Deferred income tax assets are recognized for all deductible temporary differences, carry forward of unused tax credits and unused tax losses, to the extent that it is probable that taxable profit will be available against which the deductible temporary differences, and the carry forward of unused tax credits and unused tax losses can be utilized.

"The carrying amount of deferred income tax assets is reviewed at each balance sheet date and reduced to the extent that it is no longer probable that sufficient taxable profit will be available to allow all or part of the deferred income tax asset to be utilized.

Deferred income tax assets and liabilities are measured at the tax rates that are expected to apply in the period when the asset is realized or the liability is settled, based on tax rates (and tax laws) that have been enacted or substantively enacted at the balance sheet date."

## k) Foreign Currency Transactions:

#### Functional Currency:

The functional currency of the Company is the Indian rupee.

#### Transactions and translations:

Foreign currency transactions are recorded at exchange rates prevailing on the date of the transaction. Foreign currency denominated monetary assets and liabilities are restated into the functional currency using exchange rates prevailing on the balance sheet date. Gains and losses arising on settlement and restatement of foreign currency denominated monetary assets and liabilities are included in the statement of profit and loss.

## l) Provisions, Contingent liabilities and Contingent assets:

"A provision is recognized when an enterprise has a present obligation (legal or constructive) as result of past event and it is probable that an outflow of embodying economic benefits of resources will be required to settle a reliably assessable obligation. Provisions are determined based on best estimate required to settle each obligation at each balance sheet date. If the effect of the time value of money is material, provisions are discounted using a current pre-tax rate that reflects, when appropriate, the risks specific to the liability. When discounting is used, the increase in the provision due to the passage of time is recognised as a finance cost.

Provisions for onerous contracts, i.e. contracts where the expected unavoidable costs of meeting obligations under a contract exceed the economic benefits expected to be received, are recognized when it is probable that an outflow of resources embodying economic benefits will be required to settle a present obligation as a result of an obligating event, based on a reliable estimate of such obligation.

A contingent liability is a possible obligation that arises from past events whose existence will be confirmed by the occurrence or non-occurrence of one or more uncertain future events beyond the control of the Company or a present obligation that is not recognized because it is not probable that an outflow of resources will be required to settle the obligation. A contingent liability also arises in extremely rare cases where there is a liability that cannot be recognized because it cannot be measured reliably. The Company does not recognize a contingent liability but discloses its existence in the financial statements. A contingent asset is never recognised but only disclosed in the financial statements."

## m) Segment reporting policies:

## (i) Identification of segments:

Operating Segments are identified on the basis of internal reports about components of the group that are regularly reviewed by the chief operating decision maker (CODM) in order to allocate resources to the segments and to assess their performance in accordance with Ind AS 108, Operating Segments. Since CODM evaluates Company's performance at a geographic segment level, operating segment information is accordingly given at geographic level.

## (ii) Unallocated items

Unallocated items include general corporate asset, liability, income and expense items which are not allocated to any business segment.

#### (iii) Segment accounting policies

the Firm prepares its segment information in conformity with the accounting policies adopted for preparing and presenting the financial statements of the Firm as a whole.

## n) Financial Instruments:

Financial assets and liabilities are recognized when the Company becomes a party to the contractual provisions of the instrument. Financial assets and liabilities are initially measured at fair value. Transaction costs that are directly attributable to the acquisition or issue of financial assets and financial liabilities (other than financial assets and financial liabilities at fair value through profit or loss) are added to or deducted from the fair value measured on initial recognition of financial asset or financial liability.

## i) Cash & Cash equivalents:

The Company considers all highly liquid financial instruments, which are readily convertible into known amounts of cash that are subject to an insignificant risk of change in value and having original maturities of three months or less from the date of purchase, to be cash equivalents. Cash and cash equivalents consist of balances with banks which are unrestricted for withdrawal and usage.

#### ii) Financial assets at amortized cost:

Financial assets are subsequently measured at amortized cost if these financial assets are held within a business whose objective is to hold these assets in order to collect contractual cash flows and the contractual terms of the financial asset give rise on specified dates to cash flows that are solely payments of principal and interest on the principal amount outstanding.

### iii) Financial assets at fair value through other comprehensive income:

Financial assets are measured at fair value through other comprehensive income if these financial assets are held within a business whose objective is achieved by both collecting contractual cash flows and selling financial assets and the contractual terms of the financial asset give rise on specified dates to cash flows that are solely payments of principal and interest on the principal amount outstanding.

#### iv) Financial assets at fair value through profit or loss:

Financial assets are measured at fair value through profit or loss unless it is measured at amortized cost or at fair value through other comprehensive income on initial recognition. The transaction costs directly attributable to the acquisition of financial assets and liabilities at fair value through profit or loss are immediately recognized in statement of profit and loss.

## v) Financial liabilities:

Financial liabilities are subsequently carried at amortized cost using the effective interest method, except for contingent consideration recognized in a business combination which is subsequently measured at fair value through profit or loss. For trade and other payables maturing within one year from the balance sheet date, the carrying amounts approximate fair value due to the short maturity of these instruments.

## vi) De-recognition of financial instruments:

The Company derecognizes a financial asset when the contractual rights to the cash flows from the financial asset expire or it transfers the financial asset and the transfer qualifies for de-recognition under Ind AS 109. A financial liability (or a part of a financial liability) is derecognized when the obligation specified in the contract is discharged or cancelled or expires.

## vii) Fair value of financial instruments:

In determining the fair value of its financial instruments, the Company uses following hierarchy and assumptions that are based on market conditions and risks existing at each reporting date.

Fair value hierarchy:

All assets and liabilities for which fair value is measured or disclosed in the financial statements are categorized within the fair value hierarchy, described as follows, based on the lowest level input that is significant to the fair value measurement as a whole:

- Level 1 Quoted (unadjusted) market prices in active markets for identical assets or liabilities
- ► Level 2 Valuation techniques for which the lowest level input that is significant to the fair value measurement is directly or indirectly observable
- ► Level 3 Valuation techniques for which the lowest level input that is significant to the fair value measurement is unobservable

For assets and liabilities that are recognized in the financial statements on a recurring basis, the Company determines whether transfers have occurred between levels in the hierarchy by re-assessing categorization (based on the lowest level input that is significant to the fair value measurement as a whole) at the end of each reporting period.

## viii) Investments in subsidiary:

Investments in subsidiary is carried at cost.

## o) Impairment:

## i) Financial assets:

The Company assesses at each date of balance sheet whether a financial asset or a group of financial assets is impaired. Ind AS 109 requires expected credit losses to be measured through a loss allowance. The Company recognises lifetime expected losses for all contract assets and / or all trade receivables that do not constitute a financing transaction. For all other financial assets, expected credit losses are measured at an amount equal to the 12-month expected credit losses or at an amount equal to the life time expected credit losses if the credit risk on the financial asset has increased significantly since initial recognition.

#### ii) Non-financial assets:

Tangible and Intangible assets: PPE, intangible assets and investment property with finite life are evaluated for recoverability whenever there is any indication that their

carrying amounts may not be recoverable. If any such indication exists, the recoverable amount (i.e. higher of the fair value less cost to sell and the value-in-use) is determined on an individual asset basis unless the asset does not generate cash flows that are largely independent of those from other assets. In such cases, the recoverable amount is determined for the cash generating unit (CGU) to which the asset belongs. If the recoverable amount of an asset (or CGU) is estimated to be less than its carrying amount, the carrying amount of the asset (or CGU) is reduced to its recoverable amount. An impairment loss is recognised in the statement of profit and loss.

#### p) Cashflow Statement:

Cash flows are reported using the indirect method, whereby profit for the period is adjusted for the effects of transactions of a non-cash nature, any deferrals or accruals of past or future operating cash receipts or payments and item of income or expenses associated with investing or financing cash flows. The cash flows from operating, investing and financing activities of the Company are segregated. The Company considers all highly liquid investments that are readily convertible to known amounts of cash to be cash equivalents.

## *q)* Capital Work in Progress:

Costs of assets not ready for use at the balance sheet date are disclosed under capital work-inprogress. Capital work in progress comprises the cost of fixed assets under construction and not yet ready for their intended use. Capital work in progress is carried at cost, comprising direct cost, related incidental expenses.

Expenditure directly relating to construction activity is capitalized. Indirect expenditure incurred during construction period is capitalized to the extent to which the expenditure is indirectly related to construction or is incidental thereto. Other indirect expenditure (including borrowing costs) incurred during the construction period which is neither related to the construction activity nor is incidental thereto is charged to the Statement of Profit and Loss.

#### *r*) Inventories:

Cost is ascertained on a weighted average basis, is defined as being all expenditure, which has been incurred in bringing the product or service to its present location and condition or net realizable values whichever is lower. Net realizable value is the estimated selling price in the ordinary course of business, less estimated costs of completion and estimated costs necessary to make the sale.

## s) Expenditure:

Expenses are accounted on the accrual basis and provisions are made for all known losses and liabilities.

## t) Borrowing costs:

Borrowing costs consist of interest and other costs that an entity incurs in connection with the borrowing of funds.

Borrowing costs directly attributable to the acquisition, construction or production of an asset that necessarily takes a substantial period of time to get ready for its intended use or sale are capitalized/inventorised as part of the cost of the respective asset. All other borrowing costs are charged to Statement of Profit and Loss.

## *u)* Earnings per share:

Basic earnings per share are calculated by dividing the net profit or loss for the period attributable to equity shareholders by the weighted average number of equity shares outstanding during the period. Partly paid equity shares are treated as a fraction of an equity

share to the extent that they are entitled to participate in dividends relative to a fully paid equity share during the reporting period. The weighted average number of equity shares outstanding during the period is adjusted for events such as bonus issue that have changed the number of equity shares outstanding, without a corresponding change in resources.

For the purpose of calculating diluted earnings per share, the net profit or loss for the period attributable to equity shareholders and the weighted average number of shares outstanding during the period are adjusted for the effects of all dilutive potential equity shares..

#### 2.3 Significant accounting judgements, estimates and assumptions:

The preparation of the Company's financial statements requires management to make judgements, estimates and assumptions that affect the reported amounts of revenues, expenses, assets and liabilities, and the accompanying disclosures, and the disclosure of contingent liabilities. Uncertainty about these assumptions and estimates could result in outcomes that require a material adjustment to the carrying amount of assets or liabilities affected in future periods.

#### a) Judgements:

In the process of applying the Company's accounting policies, management has made the following judgements, which have the most significant effect on the amounts recognized in the financial statements:

#### (b) Estimates and assumptions:

The key assumptions concerning the future and other key sources of estimation uncertainty at the reporting date, that have a significant risk of causing a material adjustment to the carrying amounts of assets and liabilities within the next financial year, are described below. The Company based its assumptions and estimates on parameters available when the financial statements were prepared. Existing circumstances and assumptions about future developments, however, may change due to market changes or circumstances arising that are beyond the control of the Company. Such changes are reflected in the assumptions when they occur.

#### Defined benefit plans - Gratuity

The cost of the defined benefit gratuity plan and other post-employment medical benefits and the present value of the gratuity obligation are determined using actuarial valuations. An actuarial valuation involves making various assumptions that may differ from actual developments in the future. These include the determination of the discount rate, future salary increases and mortality rates. Due to the complexities involved in the valuation and its long-term nature, a defined benefit obligation is highly sensitive to changes in these assumptions. All assumptions are reviewed at each reporting date.

The parameter most subject to change is the discount rate. In determining the appropriate discount rate for plans operated in India, the management considers the interest rates of government bonds

The mortality rate is based on publicly available mortality tables. Those mortality tables tend to change only at interval in response to demographic changes. Future salary increases are based on expected future inflation rates and expected salary increase thereon.

Notes to consolidated financial statements for the year ended March 31, 2023 (All amounts in Indian Rupees millions, except as otherwise stated)

3.1 PROPERTY, PLANT AND EQUIPMENT

	Land	Duilding	Plant and	Electrical	Furniture	Office	Vobiolog	Conomoton	Right	Total
	(freehold)	Dunung	Equipment	fittings	& fixtures	Equipment	veilleres	Generator	of Use	Iotai
Cost										
As at April 1, 2021	20.51	16.98	36.27	3.72	11.34	7.77	2.06	0.56	65.38	169.59
Additions			09.96	0.03	1.75	0.39	0.26	ı	31.48	130.51
Disposals	ı	1	(0.05)	ı	1	1		ı	•	(0.05)
Other Adjustments	ı	1	-	1	-	1		-	(0.46)	(0.46)
At March 31, 2022	20.51	16.98	132.82	3.75	13.09	8.16	7.32	0.56	96.40	299.59
Additions	ı		77.24	2.57	5.79	1.82	2.73	ı	100.40	190.55
Disposals	1		(0.19)	(0.54)		(0.05)	(1.57)			(2.35)
Other Adjustments	1		(12.37)	(0.72)	(1.34)	(1.68)				(16.11)
At March 31, 2023	20.51	16.98	197.50	5.06	17.54	8.25	8.48	0.56	196.80	471.68
Depreciation/Amortisation										
As at April 1, 2022	•	2.72	36.92	2.38	6.43	4.62	4.29	0.56	27.04	84.96
Charge for the year	ı	0.27	13.79	0.63	2.76	1.04	0.64	1	22.14	41.27
Disposals	ı	1	(0.01)	ı	ı	ı	,	ı	ı	(0.01)
Other Adjustment	ı	1	(23.10)	ı	1	-		1	•	(23.10)
At March 31, 2022	1	2.99	27.60	3.01	9.19	99.5	4.93	0.56	49.18	103.12
Charge for the year	•	0.27	28.64	0.92	3.41	1.14	0.80		39.07	74.25
Disposals	ı		(0.13)	(0.54)		(0.05)	(1.57)			(2.29)
Other Adjustment	1		(12.37)	(0.88)	(1.34)	(1.53)				(16.12)
At March 31, 2023	-	3.26	43.74	2.51	11.26	5.22	4.16	0.56	88.25	158.96
Net Block										
At March 31, 2023	20.51	13.99	105.22	0.74	3.90	2.50	2.39		47.22	196.47
At March 31, 2023	20.51	13.72	153.76	2.55	6.28	3.03	4.32		108.55	312.72

# Additional Information:

<sup>1.</sup> The Company has not revalued any of its property, Plant and Equipment.

<sup>2.</sup> The Company is in the possession of all title deeds of immovable properties

3.2 INTANGIBLES:

						-
Particulars	Goodwill	Intellectual Property Rights	Software	Product Development	Total	
Cost						
As at April 1, 2021	34.66	25.34	39.50	ı	99.50	
Additions	ı	ı	0.09	31.06	31.15	
Disposals	ı	ı	ı		1	
Other Adjustments	ı		ı			
At March 31, 2022	34.66	25.34	39.59	31.06	130.65	
Additions		65.70	29.20		94.90	
Disposals						
Other Adjustments			(19.12)		(19.12)	
At March 31, 2023	34.66	91.04	49.67	31.06	206.43	
Depreciation/Amortisation						
At April 1, 2021	14.31	7.22	0.15	ı	21.68	
Charge for the year		2.49	0.65	0.01	3.15	
Disposals	ı	1			1	
Other Adjustments			23.10		23.10	
At March 31, 2022	14.31	9.71	23.90	0.01	47.93	
Charge for the year		5.39	1.99	3.71	11.09	
Disposals	ı				ı	
Other Adjustment			(19.12)		(19.12)	
At March 31, 2023	14.31	15.10	6.77	3.72	39.90	
Net Block						
At March 31, 2022	20.35	15.63	15.69	31.05	82.72	
At March 31, 2023	20.35	75.94	42.90	27.34	166.53	$\overline{}$
Note: The Company has not revalued any of its intangible assets	ned any of its in	tangible assets				

#### **3.3 CAPITAL WORK IN PROGRESS:**

Particulars	As at March 31, 2023	As at March 31, 2022
Machinery under Installation	10.16	
Total	10.16	-
Agewise Breakup of CWIP:		
Projects in progress:		
Less than 1 year	10.16	-
1 - 2 years	-	-
2 - 3 years	-	-
More than 3 Years	-	-
Total	10.16	-

There are no projects which has been temporarily suspended

(All amounts in Indian Rupees millions, except as otherwise stated)

4. NON CURRENT FINANCIAL ASSETS:

#### 4 (i) Details of Investments

			As at Mar	ch 31, 2023	As at Marc	h 31, 2022
		Name of the Company	No of	Rs. In	No of	Rs. In
			Shares	million	Shares	million
(i)		Current Investments:				
1)	Inv	estments In Equity Instruments				
	A)	<b>Investments in equity instruments:</b>				
		- Unquoted carried at cost				
		ASM HHV Limited	3,50,001	0.28	2,50,001	2.09
	B)	Investments in fair value through profit & loss				
		Investments in compulsory convertible preference				
		shares (Unquoted)	6,873	71.98	6,873	65.52
		Lavelle Networks Private Limited of Rs.10 each				
		Investments in Equity shares (Unquoted)	13,346		13,346	
		Baro Vehicles Limited, UK (GBP 0.0001) each	13,340	_	15,540	_
		Investments in a partnership firm				
		Interoperable Security LLC, USA (Previously		12.65		12.65
		known as Poly Logyx LLC)				
	C	Investments in fair value through Other				
	C)	Comprehensive Income				
		- In Venture Capital Fund				
		i) Ideaspring Capital Future Now		66.28		52.26
				151.19		132.52
	Ada	litional Information:				
		i) Aggregate amount of unquoted investments		151.19		132.52
		ii) Categorywise Non current investment:		0.20		2 00
		Financial assets carried at amortised cost		0.28		2.09
		Financial assets measured at fair value through		84.63		78.17
		Profit & Loss				
		Financial assets measured at fair value through		66.28		52.26
		Other Comprehensive Income				122.50
		Total non current investment		151.19		132.52

#### Additional Information:

Details of investment made in the capital of partnership firm:

Name of the Firm: Interopearble Security LLC (Previously known as PolyLogyx LLC)

Norman Calles Desafrance	<u> </u>	rch 31, 2023		rch 31, 2022
Name of the Partner	Partner's Capital in \$	Profit Sharing Ratio (%)	Partner's Capital in \$	Profit Sharing Ratio (%)
ASM Technologies Limited (the Company)	1,12,841.00	5.03%	1,12,841.00	5.03%
Sridhar Jayanthi	53,855.00	58.69%	53,855.00	58.69%
Atul Kabra	-	33.07%	-	33.07%
Bhagyajyothi P Makam	21,119	0.91%	21,119	0.91%
Rajesh Ambareesh Rajah	26,397	1.15%	26,397	1.15%
Kailashnath Dornadula	26,397	1.15%	26,397	1.15%

#### 4 (ii) Loans (Unsecured and considered good)

Particulars	As at March 31, 2023	As at March 31, 2022
Security Deposits	22.32	4.73
Total	22.32	4.73

#### 5. DEFERRED TAX

	Particulars	As at March 31, 2023	As at March 31, 2022
i)	Deferred tax liability:		
	a) On account of depreciation on fixed assets	36.71	9.69
	b) On account of timing differences in recognition of expenditure	6.85	5.38
	c) On account of timing diffferences in recognition of value of investment	5.86	10.91
	Total	49.42	15.07
ii)	Deferred tax asset:		
	a) On account of depreciation on fixed assets	-	0.58
	b) On account of timing differences in recognition of expenditure	72.78	81.62
	c) On account of timing differences on Impact on Unabsorbed depreciation & brought forward losses	66.55	2.45
	Total	139.33	84.65
	Net Deferred tax (liability)/asset	89.90	58.68

#### 6. OTHER NON CURRENT ASSETS

Particulars	As at March 31, 2023	As at March 31, 2022
Disputed taxes paid	6.96	6.96
Export Incentive Receivable	11.11	11.11
Advance payment of tax (net of provision)	61.71	47.31
Deferred Rent- Ind AS	0.84	0.56
Total	80.62	65.94

#### 7. INVENTORIES:

Particulars	As at March 31, 2023	As at March 31, 2022
Raw Materials	4.69	2.34
Work in progress	27.51	91.05
Total	32.20	93.39

#### 8. FINANCIAL ASSETS:

		As at Marc	th 31, 2023	As at Marc	ch 31, 2022
		No of Units	Rs. In million	No of Units	Rs. In million
i)	Investment - fair value through statement of Profit & Loss				
	Investments in Mutual Funds:				
	i) SBI Short Term Debt Fund	18,73,747	50.84	18,73,747	48.80
	ii) SBI Corporate Bond Fund	50,19,196	65.57	17,31,321	62.60
	iii) ICICI Prudential Value Discovery Fund	8,533	0.09	8,706	0.09
	Total	69,01,477	116.50	36,13,774	111.49
	Aggregate Carrying value of quoted Investments		116.50		111.49
	Aggregate Market value of quoted Investments		116.50		111.49

(All amounts in Indian Rupees millions, except as otherwise stated)

#### **Current Assets**

#### 8. FINANCIAL ASSETS

	Particulars	As at March 31, 2023	As at March 31, 2022
ii)	Trade Receivables		
	- Trade receivables	368.23	430.14
	-Unbilled Revenue	185.36	142.84
		553.59	572.98
	Less: Allowance for bad & doubtful trade receivables	7.84	3.95
		545.75	569.03
	-Trade Receivables Ageing Schedule:		
	a) Un disputed Outstanding for the following periods from due date of payment (undisputed)		
	Less than 6 Months	316.19	374.81
	6 Months - 1 Year	41.03	30.34
	1 - 2 Years	3.05	17.10
	2 - 3 Years	-	2.51
	More than 3 Years	7.65	5.07
	Total (a)	367.92	429.83
	b) Disputed Trade receivables outstanding for the following periods from due date of payment		
	Less than 6 Months	-	-
	6 Months - 1 Year	_	-
	1 - 2 Years	-	-
	2 - 3 Years	-	-
	More than 3 Years	0.31	0.31
	Total (b)	0.31	0.31
	c) Unbilled Revenue Ageing Schedule:		
	i) Unbilled for the following periods		
	Less than 6 Months	182.45	139.31
	6 Months - 1 Year	2.52	1.46
	1 - 2 Years	0.39	2.07
	2 - 3 Years	-	-
	More than 3 Years		
	Total (c)	185.36	142.84
	Total (a+b+c)	553.59	572.98

### 8. FINANCIAL ASSETS (CURRENT ASSETS)

	Particulars	As at March 31, 2023	As at March 31, 2022
iii)	Cash and Bank Balance		
	a) Cash and cash equivalents:-		
	i) Balance with Banks	-	-
	- On current accounts	9.33	19.49
	- Cash on hand	-	0.01
	- Cheque on hand	0.90	
		-	
		10.23	19.50
	ii) Other Bank Balances		
	- In Unpaid Dividends	9.79	7.64
	-in deposit whose maturity is more than 3 months	78.92	65.51
		88.71	73.15
	Total	98.94	92.65
	Bank balance includes:		
	Earmarked balances with banks for loan taken by the Company	30.00	30.00
iv)	Loans (Unsecured, considered good)		
	Security Deposit	3.92	7.14
	Total	3.92	7.14
v)	Other Financial Assets		
	Interest receivable on deposits	13.74	9.81
	Total	13.74	9.81

#### 9. OTHER CURRENT ASSETS

	Particulars	As at March 31, 2023	As at March 31, 2022
(i)	Advances other than capital advances		
	(a) Security deposits	0.46	0.25
	(b) Advance to supplier	3.93	4.49
	Less: Provision for doubtful advances	(0.11)	(3.29)
	- Advance to Employee	4.28 3.31	<b>1.44</b> 5.01
(ii)	Others		
	Prepaid expenses	32.11	29.34
	Other current Assets	1.50	-
	Total	41.20	35.80

Particulars	As at March 31, 2023	As at March 31, 2022
Authorised		
1,50,00,000 Equity shares of Rs 10 each	150.00	150.00
Issued and Subscribed:		
1,10,00,000(As at March 31, 2022: 100,00,000) equity shares of Rs 10 each	110.00	100.00
Paid up Capital:		
1,00,00,000(As at March 31, 2022: 100,00,000) equity shares of Rs 10 each fully paid up	100.00	100.00
10,00,000(As at March 31, 2022: Nil) equity shares of Rs 10 each partly paid of Rs.3 each	3.00	-
Total issued, subscribed and fully paid-up share capital	103.00	100.00
Particulars	Amount in millions	
No. of shares as at April 1, 2021	100	
Add :Bonus Shares issued during the year	-	
No. of shares as at March 31, 2022	100	
Add: partly paid shares issued during the year	3	
No. of shares as at March 31, 2023	103	

#### (a) Rights, preferences and restrictions attached to shares

The company has only one class of equity shares having par value of Rs.10 per share. Each holder of equity is entitled to one vote per share.

#### (b) Reconciliation of the shares outstanding at the beginning and at the end of the year

	As at March	31, 2023	As at March 31, 2022	
Equity shares	Nos.	Rs. In million	Nos.	Rs. In million
At the beginning of the year	1,00,00,000	100.00	1,00,00,000	100.00
Add:-Issued during the year	10,00,000	3.00	-	-
Outstanding at the end of the year	1,10,00,000	103.00	1,00,00,000	100.00

#### (c) Details of shareholders holding more than 5% shares in the Company

	As at Marcl	As at March 31, 2023		As at March 31, 2022	
Particulars	Nos.	% holding in class	Nos.	% holding in class	
S. Rabindra	46,99,570	42.72%	42,07,354	42.07%	
Kannan Sundar	10,06,609	9.15%	9,07,000	9.07%	
R Preeti	8,50,082	7.73%	7,61,048	7.61%	
IDS System LLP	7,56,206	6.87%	6,77,004	6.77%	

#### (d) Shareholding pattern of promoters

The details of the shares held by promoters as at March 31, 2023 are as under:

Promoter Name	No of fully paid up shares	No of partly paid up Shares	% of share holding	% of change during the year
S Rabindra	42,07,354	4,92,216	42.72%	
R Preeti	7,61,048	89,034	7.73%	
Akhil R	2,69,200		2.45%	11%
Nikhil R	2,69,200	31,493	2.73%	
IDS Systems LLP	6,77,004	79,202	6.87%	

The details of the shares held by promoters as at March 31, 2022 are as under:

Promoter Name	No of fully paid up shares	No of partly paid up Shares	% of share holding	% of change during the year		
S Rabindra	42,07,354	-	42.07%			
R Preeti	7,61,048	-	7.61%			
Akhil R	2,69,200	-	2.69%	Nil		
Nikhil R	2,69,200	-	2.69%			
IDS Systems LLP	6,77,004	-	6.77%			

<sup>(</sup>e) During th year the Company has opened a Rights issue of equity shares to its shareholders at 1:10 ratio on March 28, 2022 and proposed to close on April 6, 2022 at a premium of Rs.105/- per share on a call basis which is payable on application Rs.35 per share and First & Final call of Rs.80 per share.

f) Bonus shares issued in last five year 50,00,000 shares of Rs.10/- each

## 11. OTHER EQUITY

	Particulars	As at March 31, 2023	As at March 31, 2022
i)	Capital reserve		
	Opening balance	2.87	3.07
	Add:- Addition during year	-	-
	Less:- Utilized during year	(0.20)	(0.20)
	Closing at end of year	2.67	2.87
ii)	Security Premium reserve		
	Opening Balance	-	_
	Add:-addition during year	32.00	_
	Less:- Utilized during year	3.15	_
	Closing at the end of the year	28.85	-
iii)	General Reserve		
	Opening balance	93.00	93.00
	Add:- Addition during year	-	-
	Less:- Utilized during year	-	-
	Closing at end of year	93.00	93.00
iv)	Other Comprehensive Income		
	a) Foreign currency translation reserve		
	Opening balance	(34.16)	(45.92)
	Add:- Addition during year	(14.95)	11.76
	Closing at end of year	(49.11)	(34.16)
	b) Other Items		, ,
	Opening balance	18.42	(3.08)
	Add:- Addition during year	4.48	21.50
	Closing at end of year	22.90	18.42
v)	Retained Earning		
	Opening balance	477.17	421.09
	Add:- Addition during year	95.50	146.08
		572.67	567.17
	Less:- Appropriations		
	Interim dividend on equity shares	30.90	60.00
	Final dividend	25.75	30.00
	Tax on dividend		_
		56.65	90.00
	Total	516.02	477.17
	Closing at end of year	614.33	557.30

(All amounts in Indian Rupees millions, except as otherwise stated)

Non current liabilities and provisions:-

#### 12. FINANCIAL LIABILITIES:-

Particulars	As at March 31, 2023	As at March 2022
Bororrowings:-		
Secured		
From Banks	182.81	77.94
From Financial Institutions	78.06	49.11
Less: Current Maturities		
From Banks	(44.58)	(18.98)
From others	(18.46)	(11.16)
Total	197.83	96.91
Additional Information:-		
1)Details Of Security for secured loan:-		
From Bank:-		
Term Loan from ICICI Bank is secured against charge created on the Land and Building situated at No 80/2, Lusanne Court, Wellington street, Bangalore,560025 and the facility is guaranteed by Mr. Rabindra Srikantan (Managing Director) of the Company. [As at March 31, 2022: Term Loan from HSBC bank was secured against charge created on the Land and Building situated at No 80/2, Lusanne Court, Wellington street, Bangalore,560025 and facility was guaranteed by Mr. Rabindra Srikantan (Managing Director) of the Company.]  Term Loans carries an interest rate of Repo rate + 2.85% and	182.81	77.94
principal is repayable in 36 equal installments  From others:-		
Loan from financial institution carries is repayable in 52 monthly instalments excluding 8 months moratorium period and carries an interest of 12.50% p.a.	78.06	49.11

#### 13. PROVISIONS

Particulars	As at March 31, 2023	As at March 31, 2022
Provision for Gratuity	6.53	4.55
Provision Leave Encashment	12.53	11.73
Total	19.06	16.28

(All amounts in Indian Rupees millions, except as otherwise stated)

#### Current liabilities and provisions:-

#### 14. FINANCIAL LIABILITIES:-

Particulars	As at March 31, 2023	As at March 31, 2022
i) Borrowings		
Secured loans:		
Loans repayable on demand		
- from banks	348.66	324.38
Current maturities of the long term borrowings	63.04	30.13
Total	411.70	354.51

348.66

324.38

#### a Details of security for secured loans from banks:

- i) Hypothication charge on Receivables and other current assets of the company, further lien on SBI mutual Fund scheme "SBI Corporate bond fund -regular plan growth " and SBI mutual fund scheme "SBI short term debt fund regular plan growth and secured by personal guarantee of Managing Director.
- ii) Lien on fixed deposits of the Company and charge on SBI mutual Fund scheme "SBI Corporate bond fund -regular plan growth " and on SBI mutual fund scheme "SBI short term debt fund regular plan growth and secured by personal guarantee of Managing Director.
- **b** Interest rate:
  - i) Secured loans from banks:
  - ii) Cash credit facility from state Bank of India repayable on demand and carries an interest rate of MCLR + 2%

#### ii) Trade Payables:-

Particulars	As at March 31, 2023	As at March 31, 2022
Trade payables		
- Total outstanding dues of micro and small enterprises (refer note-31)	3.40	0.93
- Total outstanding dues of creditors other than micro and small enterprises	85.65	151.41
Total	89.05	152.34

**Trade Payables Ageing Schedule:** 

	March 31, 2023		March 31, 2022	
	MSME	Others	MSME	Others
(a) O/s for the following periods from due date of payment				
Less than 1 Year	3.40	85.55	0.93	101.50
1 - 2 Years	-	-	-	41.65
2 - 3 Years	-	-	-	4.32
More than 3 Years	-	-	-	0.10
Others	-	0.10	-	-
Total	3.40	85.65	0.93	151.41

## iii) Other Financial Liability

	Particulars	As at March 31, 2023	As at March 31, 2022
i)	Interest Accrued but not due	-	0.15
ii)	unclaimed dividend	8.56	7.63
	Total	8.56	7.78

#### 15. (i) OTHER CURRENT LIABILITIES

Particulars	As at March 31, 2023	As at March 31, 2022
i) Statutory dues	40.97	45.19
ii) Employee Benefit Expenses	12.94	16.31
iii) Advances from Customers	3.14	9.42
iv) Other liabilities	30.06	20.10
	-	-
Total	87.11	91.02

#### 15. (ii) PROVISION:

Particulars	As at March 31, 2023	As at March 31, 2022
i) Gratuity	26.01	19.57
ii) Tax	25.36	13.62
Total	51.37	33.19

#### 16. REVENUE FROM OPERATIONS

Particulars	Current Year	Previous Year
Sale of services	1,919.68	1,763.29
Sale of goods	284.40	153.44
Total	2,204.08	1,916.73

#### 16.1. DISAGGREGATED REVENUE INFORMATION:

Set out below is the disaggregation of the Company's revenue from contracts with customers by timing of transfer of services:

Revenue from contracts with customers	Current Year	Previous Year
Geographical location		
- Sale of services		
- In India	1,155.54	880.13
- Outside India	764.01	882.20
- Sale of goods		
- In India	277.05	139.60
- Outside India	7.48	14.80
	2,204.08	1,916.73

#### **16.2. CONTRACT BALANCES:**

Contract assets:	Current Year	Previous Year
Trade Receivables	402.91	426.19
Unbilled Revenue	142.84	142.84
	545.75	569.03

#### Contract liabilities

Advance from customers 3.14 9.42

Trade receivables are generally on credit terms as agreed with respective customers.

Unbilled revenue is recognised on completion of performance obligation pending generation of Invoice.

#### 17. OTHER INCOME

Particulars	Current Year	Previous Year
a) Interest on bank deposits	12.36	29.36
b) Dividend income	_	-
c) Gain or loss on mutual fund	11.47	4.81
d) Miscellenous income (includes export incentives)	10.21	29.91
e) Export Incentive	_	-
f) Share of Profit in LLP	_	0.35
g) Management Fees- Investments	-	-
h)Profit on Sale of Fixed Assets	0.40	
i) Exchange fluctuation gain	26.37	4.88
j) Excess Provision Written back	2.30	
Total	63.11	69.31

#### 18. COST OF RAW MATERIALS, COMPONENTS AND STORES CONSUMED

Particulars	Current Year	Previous Year
Consumption of raw materials	200.34	129.26
Total	200.34	129.26

## 19. (INCREASE)/ DECREASE IN INVENTORIES OF STOCK OF FLATS, LAND STOCK AND WORK-IN-PROGRESS

Particulars	Current Year	Previous Year
Inventories at the end of the year	32.20	92.27
Total	32.20	92.27
Inventories at the beginning of the year	92.27	59.59
Total	92.27	59.59
(Increase)/ Decrease during the year	60.07	(32.68)

#### 20. EMPLOYEE BENEFIT EXPENSES

	Particulars	<b>Current Year</b>	Previous Year
a)	Salaries and wages	1,284.66	1,180.68
b)	Contribution to:		
	-Provident fund	63.42	57.65
	-ESI	0.21	0.16
c)	Gratuity (refer note 26)	13.04	11.10
d)	Leave Encashment	3.57	4.11
e)	Staff welfare expenses	24.02	17.67
	Total	1,388.92	1,271.37

#### 21. FINANCE COST

	Particulars	<b>Current Year</b>	Previous Year
a)	Interest on bank borrowing	2.65	3.83
b)	Other interest	69.11	52.01
	Total	71.76	55.84

#### 22. DEPRECIATION AND AMORTIZATION EXPENSE

	Particulars	Current Year	Previous Year
a)	Depreciation on PPE	35.18	19.13
b)	Amortisation of ROU	39.07	22.14
c)	Amortisation of Intagible assets	11.09	3.15
d)	Depreciation withdrawn on government grant	(0.20)	(0.20)
	Total	85.14	44.42

(All amounts in Indian Rupees millions, except as otherwise stated)

#### 23. OTHER EXPENSES

Particulars	Current Year	Previous Year
a) Travelling and conveyance expenses	67.31	28.97
b) Services rendered by business associates and others	41.40	62.08
c) Software, hardware and material costs	73.57	55.84
d) Communication expenses	11.63	13.75
e) Payment to Auditor (refer note below)	2.53	2.24
f) Legal and Professional fees	14.45	65.73
g) Sitting fees & Commision paid to directors	4.04	4.14
h) Rent	13.06	8.29
i) Repair and Maintenance	9.96	7.78
j) Allowance for bad debt	0.31	-
k) Electricity Expenses	12.66	6.66
l) Advertisement and Business Promotions	28.15	17.86
m) Insurance charges	4.28	11.80
n) Membership & subscription	8.99	8.31
o) Office Maintenance	29.72	18.16
p) Printing & stationary	2.04	1.99
q) Rates & Taxes	4.19	1.71
r) CSR Expenses	1.59	4.02
s) Miscellenous Expenses	8.08	9.57
t) Diminution in value of investment	-	5.26
u) Allowance for doubtful advances	-	0.35
v) Loss on sale of Export scrips	-	3.99
w) Loss on sale of investments	-	-
x) Bad Debts	6.53	
Total	344.49	338.50
Payments to Statutory Auditors		
Audit fee	2.31	1.63
Tax audit fee (other than Statutory Auditors)	0.40	0.40

#### 24. EARNING PER SHARE

Particulars	Current Year	Previous Year
Profit/(Loss) for the year	71.45	139.01
Weighted average number of Equity shares	1,03,00,000	1,00,00,000
Earning per share basic and diluted (in INR)	6.94	13.90
Face value per equity share (in INR)	10.00	10.00

#### 25. (I) GRATUITY AND OTHER POST-EMPLOYMENT BENEFITS

The Company has a defined benefit gratuity plan. The gratuity plan is governed by the Payment of Gratuity Act, 1972. Every employee who has completed five years or more of service is entitled to gratuity of 15 days salary (last drawn salary) for each completed year of service. The scheme is not funded.

The following tables summarize the components of net benefit expense recognized in the statement of profit and loss and amounts recognized in the balance sheet for the gratuity plan:

#### **Statement of Profit and Loss**

#### Net employee benefit expenses recognised in the employee cost:

Particulars	As at March 31, 2023	As at March 31, 2022
Current service cost	11.59	10.12
Past service cost	-	-
Interest cost	1.45	1.06
Net benefit expense	13.04	11.18

#### Changes in the fair value of defined benefit obligation are as follows:

Particulars	As at March 31, 2023	As at March 31, 2022
Opening defined benefit obligation	53.62	53.86
Current service cost	11.59	8.34
Past service cost	-	-
Interest cost	3.18	2.91
Liability transferred out/divestments	-	-
Benefits paid directly by employer	(2.32)	(1.59)
Benefits paid directly from fund	(8.99)	(7.56)
Remeasurements	-	-
Actuarial loss/(gain) from changes in demographic assumptions	0.01	1.66
Actuarial loss/(gain) from changes in financial assumptions	(2.45)	(1.06)
Actuarial loss/(gain) from experience over the past period	1.42	(2.94)
Closing defined benefit obligation	56.05	53.62

#### Changes in the fair value of assets are as follows:

Particulars	As at March 31, 2023	As at March 31, 2022
Fair value as at the beginning of the year	29.50	34.69
Interest Income	1.73	1.86
Expected return on plan assets	(0.41)	(0.32)
Actuarial gains	-	-
Contributions	1.68	0.84
Benefits paid	(8.99)	(7.56)
Closing fair value of asset	23.51	29.50

#### The amounts recognized in the Balance Sheet are as follows:

Particulars	As at March 31, 2023	As at March 31, 2022
Present value of the obligation as at the end of the year	56.05	53.62
Fair value of plan assets as at the end of the year	(23.51)	(29.50)
Net liability/ (asset) recognized in the Balance Sheet	32.54	24.12

## The principal assumptions used in determining gratuity obligations for the Company's plan are shown below:

Particulars	As at March 31, 2023	As at March 31, 2022
Discount rate	7.29%	5.66%
Employee turnover	25.00%	25.00%
Salary escalation rate	8.50%	8.50%
Salary escalation rate	Indian Assured Lives Mortality (2006-08)	

The estimates of future salary increases, considered in actuarial valuation, take account of inflation, seniority, promotion and other relevant factors, such as supply and demand in the employment market is for the holding company.

#### Sensitivity Analysis of significant actuarial assumptions

#### Change in DBO by

Particulars		As at March 31, 2023	As at March 31, 2022
Discount rate	Increases 1%	(2.18)	(2.12)
	Decreases 1%	2.41	2.34
Employee turnover	Increases 1%	(0.53)	(0.60)
	Decreases 1%	0.54	0.63
Salary escalation rate	Increases 1%	2.29	2.19
	Decreases 1%	(2.12)	(2.03)

#### Description of funding arrangements and funding policy that affect future contributions

The plan is unfunded and the status is unlikely to change over the next few years.

#### Maturity profile

Projected Benefits Payable in Future Years From the Date of Reporting	As at March 31, 2023	As at March 31, 2022
1st following year	10.09	10.23
2nd following year	8.24	7.14
3rd following year	8.13	7.42
4th following year	6.93	7.12
5th following year	7.83	5.79
Sum of years 6 to 10	16.89	18.98
Sum of 11 years and above	20.97	7.59

#### Defined contribution plan

The Company also has defined contribution plans. Contributions are made to provident fund in India for employees at the rate of 12% of basic salary as per regulations. The contributions are made to registered provident fund administered by the government. The obligation of the Company is limited to the amount contributed and it has no further contractual nor any constructive obligation. The expense recognised during the period towards defined contribution plan is Rs.63.42 million (Previous Year: Rs.40.17 million)

Other Information	As at March 31, 2023	As at March 31, 2022
Weighted average duration of the projected benefit obligation	4.00	5.00
Average expected future service	3.00	3.00

#### (ii) Leave encashment:-

An actuarial valuation of leave benefits is carried out by an independent actuary. Based on that, the Company is carrying a liability of Rs.12.53 millions.

The principal assumptions used in determining post-employment benefit obligations for the company's plans are shown below:

Particulars	In the books of R V Forms & Gears LLP As at March 31, 2023	In the books of ASM Digital Engineering Pvt Ltd As at March 31, 2023
Salary Escalation rate	7.00%	8.50%
Discount rate	7.52%	7.29%
Attrition rate	5.00%	25.00%

#### 26. LEASES

(i) The following is the movement of lease liabilities during the year ended March 31, 2023

Particulars	As at March 31, 2023	As at March 31, 2022
Balance at the beginning of the year	54.41	41.96
On account of implementation of Ind AS 116	100.49	30.60
Finance cost accrued during the year	13.18	6.76
Payment of lease liabilities	36.95	25.92
Lease Modifications	-	1.00
Balance at the end of the year	131.13	54.41

The Company does not face a liquidity risk with regard to its lease liabilities as the current assets are sufficient to meet the obligations related to lease liabilities as and when they fall due.

(ii) Details regarding the contractural maturities of lease liabilities as at March 31, 2023 on undiscounted basis:

Particulars	As at March 31, 2023	As at March 31, 2022
Less than one year	51.61	16.77
One to five years	108.76	34.11
More than five years	-	-
Total	160.37	50.88

#### 27. CORPORATE SOCIAL RESPONSIBILITY:

As per Section 135 of the Act, a company, meeting the applicability threshold, needs to spend at least 2% of its average net profit for the immediately preceding three financial years on corporate social responsibility (CSR) activities. The areas for CSR activities are eradication of hunger and malnutrition, promoting education, art and culture, promote rural and nationally recognised sports, healthcare, destitute care and rehabilitation, environment sustainability, disaster relief and rural development projects. A CSR committee has been formed by the Company as per the Act. The funds were primarily allocated to a corpus and utilized through the year on these activities which are specified in Schedule VII of the Act.

	Current Year Rs. In millions	Previous Year Rs. In millions
(a) Gross amount required to be spent by the Company during the year	2.57	1.94
(b) Excess/ (short) spent in previous year	1.13	(0.95)
(c) Amount required to be spent during the year	1.44	2.89
(d) Amount spent during the year	1.59	4.02
(e) (Excess)/lower amount spent (c) - (d)	(0.15)	(1.13)

(All amounts in Indian Rupees millions, except as otherwise stated)

#### 28. RELATED PARTY DISCLOSURES

i) Names of related parties and related party	Names of related parties and related party relationship		
Name of entity	Relationship		
ASM HHV Engineering Private Limited	Jointly Controlled Entity		
IDS Systems LLP	Company in which directors are interested		
RPM Financial Services	Entity in which KMP are interested		
Rabindra Srikantan			
M R Vikram			
Ramesh Radhakrishnan	Directors		
Shekar Viswanathan	Directors		
Preeti Rabindra			
M Lakshminarayan			
N Krishnan			
Narsingh Rathod			
Pramod G Rao			
Vanishree Kulkarni			
Srinivasa Murthy Seshadri	Key Managerial Personnel ("KMP")		
Sundar Ramanathan			
Ravishankar Reddy			
Reji Varghese			
Susan Varghese			
Akhil Rabindra	Relatives of Director		
Nikhil Rabindra	Relatives of Director		
Nirmala N Rathod	D-1-tim -fVMD		
Annu Varghese	Relative of KMP		

#### ii) Related party transactions

The following table provides the closing balances of related parties as at the relevant financial year-end:

Particulars	As at March 31, 2023	As at March 31, 2022
ASM HHV Engineering Private Limited		
-capital invested during the year	1.00	2.50
-Reimbursement of Expenses received	-	0.61
IDS Systems LLP		
- Consultancy charges received during the year	-	2.50

#### Outstanding as at the end of the year:

Particulars	As at March 31, 2023	As at March 31, 2022
Investment in related parties		
ASM HHV Engineering Private Limited	0.28	2.09
Amount due to Company		
ASM HHV Engineering Private Limited	-	0.61
IDS Systems LLP	7.65	7.65

#### Related party transactions with KMP

iii)	Key Managerial Personnel:	Relationship	Nature of transaction	Current Year	Previous Year
	M R Vikram	Chairman	Sitting fees & reimbursement of expenses	2.32	2.28
	Rabindra Srikantan	Managing Director	Remuneration	38.60	24.50
	Ramesh Radhakrishnan	Director	Sitting fees & Commission	0.78	0.79
	Shekar Viswanathan	Director	Sitting fees & Commission	0.84	0.84
	M Lakshminarayan	Director	Sitting fees & Commission	1.35	0.82
	Preeti R	Director	Sitting fees & Commission	0.80	0.83
	Nikhil Rabindra	Relative of Director	Remuneration	10.25	9.02
	Akhil Rabindra	Relative of Director	Remuneration	5.63	4.96
	Narsingh Rathod	Chief Financial Officer	Remuneration	0.25	0.25
	Nirmala N Rathod	Relative of KMP	Professional Charges	0.60	0.60
	Vanishree Kulkarni	Company Secretary	Remuneration	2.14	1.32
	N Krishnan	KMP	Remuneration	11.90	16.63
	Srinivasa Murthy Seshadri	KMP	Remuneration	6.81	5.94
	Pramod G Rao	KMP	Remuneration	12.41	13.87
	Sundar Ramanathan	KMP	Remuneration	13.56	17.25
	Ravishankar Reddy	KMP	Remuneration	5.25	4.31
	Reji varghese	KMP	Professional charges	3.00	3.00
	Reji varghese	KMP	Rent received	3.46	3.34
	Annu varghese	KMP	Professional Charges	1.30	1.20
	Amount due to Company:				
	N Rathod	KMP		_	0.03
	Rabindra Srikantan	Managing Director	Salary Advance	0.58	0.30

#### Compensation of key managerial personnel

#### Terms and conditions of transactions with related parties

The sales of services to and purchases from related parties are made on terms equivalent to those that prevail in arm's length transactions.

<sup>\*</sup>The remuneration to the key managerial personnel does not include the provisions made the gratuity and leave benefits, as they are determined on an actuarial basis for the Company as a whole.

#### 29. CAPITAL AND OTHER COMMITMENTS

Company has committed to contribute Rs.80 million to a venture capital fund out of which Rs.33 million has been paid so far. Amount of such capital committment outstanding as at March 31, 2023 is Rs.38 millon (As at March 31, 2022: Rs. 47 million)

#### **30. CONTINGENT LIABILITIES**

Particulars	As at March 31, 2023	As at March 31, 2022
Service tax claim(company filed appeal against the order)	41.85	41.85
Showcause notice received from service tax authorities	182.28	182.28
Income tax under appeal of which the Company has paid an amount of Rs.22.73 million under protest	2.99	8.02
Income tax deducted at source demand under the traces software for short and non remittances of tax deduction at source – matter under examination.	1.32	0.10
Bills discounted with Receivables exchange of India Ltd	3.43	Not ascertained

#### 31 MSME DISCLOSURE

#### a) Disclosure required under clause 22 of Micro, Small and Medium Entreprise Development Act, 2006

Particulars	As at March 31, 2023	As at March 31, 2022
The principal amount and the interest due thereon remaining unpaid to any supplier as at the end of each accounting year	3.40	0.93
- Principal amount due to micro and small enterprises	3.40	0.93
- Interest due on above	Nil	Nil
The amount of interest paid by the buyer in terms of section 16 of the MSMED Act, 2006 along with the amounts of the payment made to the supplier beyond the appointed day during each accounting year.	Nil	Nil
The amount of interest due and payable for the period of delay in making payment (which have been paid but beyond the appointed day during the year) but without adding the interest specified under the MSMED Act, 2006.	Nil	Nil
Interest due and payable for the period of delay in making payment during the year.	Nil	Nil
The amount of interest accrued and remaining unpaid at the end of each accounting year.	Nil	Nil
The amount of further interest remaining due and payable even in the succeeding years, until such date when the interest dues as above are actually paid to the small enterprise for the purpose of disallowance as a deductible expenditure under section 23 of the MSMED Act, 2006.	Nil	Nil

#### 32 SEGMENT REPORTING

The Company belives that assets and liabilities used in the business are not identified to any of the reportable segments, as these are used interchangeably between segments. Accordingly the same has not been provided

For the period ended March 31, 2023 (Current year)					
Current Year					
<b>Particulars</b>	Manufacturing Other than I		Other than Manu	facturing	
	Exports	Domestic	Exports	Domestic	
Segment Revenue	7.48	277.05	764.01	1,155.54	
Segment Expenses	(1.42)	300.30	418.31	827.85	
Segment Results	8.90	(23.25)	345.70	327.69	

For the period ended March 31, 2022 (Previous year)					
Current Year					
Particulars	Manufacturing Other than Manufac		cturing		
	Exports	Domestic	Exports	Domestic	
Segment Revenue	14.80	139.60	882.20	880.13	
Segment Expenses	11.57	128.44	549.41	654.75	
Segment Results	3.23	11.16	332.79	225.38	

#### **Significant Clients**

The Company's 43.12% of revenue is derived from one customers (Previous year: 42.82% of revenue from nine customers).

#### **Product-wise Information**

Company provides single service and hence no product-wise information is necessary to be given.

(All amounts in Indian Rupees millions, except as otherwise stated)

#### 33 FINANCIAL RATIOS

Ratio Current Ratio
 Numerator Current Assets
 Denominator Current Liabilities

Ratios/ Measures	As	As at	
Ratios/ Measures	31-Mar-23	31-Mar-22	
Current Assets (A)	852.25	919.31	
Current Liabilities (B)	687.22	663.40	
Current Ratio (C) =(A) / (B)	1.24	1.39	
%Change from previous year	-10.51%		

b. Ratio Debt Equity Ratio

Numerator Total Debt [represents current and non-current borrowings]

**Denominator** Shareholders' equity [represents total equity]

Ratios/ Measures	A	As at	
Kauos/ Measures	31-Mar-23	31-Mar-22	
Total debt (A)	740.66	505.83	
Shareholder's equity (B)	690.61	654.66	
Debt equity ratio (C) = $(A)/(B)$	1.07	0.77	
%Change from previous year	38.80%		

<sup>\*</sup> Subsidiaries has availed new loans during the year

c. Ratio Debt service coverage ratioNumerator Earnings available for debt service

**Denominator** Debt service

Ratios/ Measures	As	As at	
Ratios/ Measures	31-Mar-23	31-Mar-22	
Profit after tax for the year (A)	71.45	139.01	
Add: Non cash operating expenses and			
finance cost			
Depreciation and Amortisation expense (B)	85.14	44.42	
Finance costs (C)	71.76	55.84	
Earnings available for debt services (D) =	228.35	239.2	
(A)+(B)+(C)			
Finance costs (E)	71.76	55.84	
Repayment of non-current borrowings (F)	285.33	186.80	
Payment of principal portion of lease	36.95	25.92	
liabilities (G)			
Debt service $(H) = (E) + (F) + (G)$	394.04	268.50	
Debt service coverage ratio (I) = (D) /(H)	0.58	0.89	
%Change from previous year	-34.96%		

<sup>\*</sup> Profit after tax has substantially increased during the year in the holding company

d. Ratio Return on equity [%]
 Numerator Restated loss after tax
 Denominator Average Shareholder's Equity

Ratios/ Measures	As	As at	
Ratios/ Measures	31-Mar-23	31-Mar-22	
Profit after tax for the year (A)	60.95	172.27	
Closing shareholder's equity (B)	690.61	654.66	
Average shareholder's equity [(opening +	672.63	613.58	
closing) /2] (C)			
Return on equity $[\%]$ (D) = (A)/(C) *100	9.06%	28.08%	
%Change from previous year	-67.73%		

<sup>\*</sup> Profit has substantially increased during the year in the holding company

e. Ratio Inventory turnover ratio
Numerator Cost of goods sold
Denominator Average inventory

Detical Manager	As	As at	
Ratios/ Measures	31-Mar-23	31-Mar-22	
Cost of goods sold (A)	260.41	129.26	
Closing Inventory (B)	32.20	93.39	
Average inventory [(opening + closing) /2] (C)	62.80	76.49	
Inventory turnover ratio (D) = $(A)/(C)$	4.15	1.69	
%Change from previous year	145.40%		

<sup>\*</sup> Purchases has increased in RV Frorms and Gears (Subsidiary) for the up coming projects.

Ratio Trade receivables turnover ratio
 Numerator Revenue from operations
 Denominator Average trade receivables

Detical Macanas	A	As at	
Ratios/ Measures	31-Mar-23	31-Mar-22	
Revenue from operations (A)	2204.08	1,916.73	
Closing Trade Receivables	545.75	569.03	
Average Trade Receivables [(opening +	557.39	535.56	
closing) /2] (B)			
Trade receivables turnover ratio (C) =	3.95	3.58	
(A)/(B)			
%Change from previous year	10.49%		

g. Ratio Trade payables turnover ratio

**Numerator** Total purchases

**Denominator** Average trade payables

Dation/Managemen	A	As at	
Ratios/ Measures		31-Mar-22	
Total purchases * (A)	200	107	
Closing Trade Payables	176	133	
Average Trade Payables [(opening +	154	99	
closing) /2] (B)			
Trade payables turnover ratio (C) = $(A) / (B)$	1.30	1.08	
%Change from previous year	20.34%		

<sup>\*</sup> Purchases has increased in RV Frorms and Gears (Subsidiary) for the up coming projects.

h. Ratio Net capital turnover ratio
Numerator Revenue from operations

**Denominator** Working capital

D.A / M	As	As at	
Ratios/ Measures	31-Mar-23	31-Mar-22	
Revenue from operations (A)	2204.08	1,916.73	
Working Capital (Current Assets - Current	165.03	255.91	
Liabilities) (B)			
Net capital turnover ratio (C) = $(A)/(B)$	13.36	7.49	
%Change from previous year	78.32%		

<sup>\*</sup> Revenue from operations has substantially increase during the year.

i. Ratio Net profit ratio [%]
Numerator Profit after tax

**Denominator** Revenue from operations

D.C./M.	As	As at	
Ratios/ Measures	31-Mar-23	31-Mar-22	
Profit after tax for the year (A)	71.45	139.01	
Revenue from operations (B)	2204.08	1,916.73	
Net profit $[\%]$ (C) = (A) / (B) *100	3.24%	7.25%	
%Change from previous year	-55.30%		

Return on capital employed [%]
Numerator
Earning before interest and taxes
Denominator
Capital Employed (Total equity, T

Capital Employed (Total equity, Total borrowings and Total

lease liabilities)

Dation/Magazza	As	As at	
Ratios/ Measures	31-Mar-23	31-Mar-22	
Profit after tax for the year (A)	71.45	139.01	
Adjustments			
Add: Total tax expense (B)	42.20	39.91	
Add: Finance costs (C)	71.76	55.84	
Earnings before interest and tax (D) =	185.41	234.76	
(A) + (B) + (C)			
Total equity (E)	587.61	554.66	
Current and Non-current borrowing (F)	609.53	451.42	
Current and Non-current lease liability (G)	131.13	54.41	
Capital Employed $(H) = (E) + (F) + (G)$	1328.27	1,060.49	
Return on capital employed [%] (I) = (D)	0.14	0.22	
/ (H) *100			
%Change from previous year	-36.94%		

<sup>\*</sup>Due to project progress,return of capital employed has increased.

k. Ratio Return on investment [%]

investments + Income of investments - Impairment on

value of invesment

**Denominator** Current investment + Non current investments + Fixed

deposits with bank

Ratios/ Measures	As	As at	
Ratios/ Measures	31-Mar-22	31-Mar-21	
Interest income on fixed deposits (A)	12.36	29.36	
Income of investments (B)	-	0.35	
Profit on sale of investments (C)	11.47	4.81	
Impairment on value of invesment (D)	-	5.26	
Net return on investments (E) =	23.83	39.78	
(A)+(B)+(C)+(D)			
Current investment (F)	116.50	111.49	
Non current investments (G)	151.19	132.52	
Fixed deposits with bank (H)	78.92	65.51	
Capital Employed (I) = $(F) + (G) + (H)$	347	310	
Return on investment $[\%](J) = (E)/(I)$	6.88%	12.85%	
*100			
%Change from previous year	-46.51%		

<sup>\*</sup> Return on investment has increased substantially during the year

#### 34. FINANCIAL RISK MANAGEMENT OBJECTIVES AND POLICIES

The Company's principal financial liabilities comprise of trade and other payables. The main pThe Company's principal financial liabilities comprise of trade and other payables. The main purpose of these financial liabilities is to finance the Company's operations to support its operations. The Company's principal financial assets include trade and other receivables, rental and bank deposits and cash and cash equivalents, that derive directly from its operations.

The Company is exposed to credit and liquidity risk. The Company's senior management oversees the management of these risks and the Board of Director's reviews these activities.

#### i. Market Risk

Market risk is the risk that the fair value of future cash flows of a financial instrument would fluctuate due to changes in market prices. Market risk comprises three types of risks: interest rate risk, currency risk and other price risk, such as equity price risk and commodity risk. Financial instruments affected by market risk include trade payables. The Company is not exposed to price risk on the financial date.

The sensitivity analysis in the following sections relate to the positions as at March 31, 2023 and March 31, 2022.

The analysis exclude the impact of movements in market variables on: the carrying values of gratuity and other post-retirement obligations and provisions.

The following assumption has been made in calculating sensitivity analyses:

The sensitivity of the relevant profit or loss item is the effect of the assumed changes in respective market risks. This is based on the financial assets and financial liabilities held at March 31, 2023 and March 31, 2022.

#### a. Foreign currency risk

Foreign currency risk is the risk that the fair value or future cash flows of an exposure will fluctuate because of changes in foreign exchange rates. The operations of the Company are both in India and overseas. Company has been providing services to overseas customers. Hence, the Company is currently exposed to the currency risk arising from fluctuation of these foreign currencies and Indian rupee exchange rates.

The following table presents foreign currency risk for the below financial liabilities:

As at March 31, 2023	Transaction currency	
Particulars	USD (\$)	Total
Assets:		
Trade receivables	229.58	229.58
Total	229.58	229.58
As at March 31, 2022	Transaction currency	
Particulars	USD (\$)	Total
Assets:		
Trade receivables	189.61	189.61
Total	189.61	189.61

Foreign currency sensitivi	ity		
Particulars	Change in USD rates	Effect on profit before tax (Decrease)/Increase	Effect on pre-tax equity (Decrease)/Increase
March 31, 2023	1%	2.30	2.30
	-1%	(2.30)	(2.30)
March 31, 2022	1%	1.90	1.90
	-1%	(1.90)	(1.90)

#### ii. Credit risk

Credit risk is the risk that counterparty will not meet its obligations under a financial instrument or customer contract, leading to a financial loss. The Company is exposed to credit risk from its operating activities (primarily trade receivables). At the end of every financial year, the Company makes an assessment whether any loss allowance has to be provided for using the lifetime Expected Credit Loss (ECL) method.

#### iii. Liquidity Risk

Liquidity risk is the risk that the Company will not be able to meet its financial obligations as they become due. The Company manages its liquidity risk by ensuring, as far as possible, that it will always have sufficient liquidity to meet its liabilities when due.

The Company's board of directors are responsible for liquidity, funding as well as settlement management.

The table below provides details regarding the contractual maturities of significant financial liabilities

Particulars	Current Year	Previous Year
	Less than 1 year	Less than 1 year
Borrowings	411.70	354.51
Trade payables	89.05	152.33
Other financial liabilities	8.57	7.78
Total	509.32	514.63

#### 35 FINANCIAL INSTRUMENTS

The carrying value of financial instruments by categories as at March 31, 2023 and March 31, 2022 is as follows:

#### **Financial Assets**

Particulars	Carrying	yalue as at	Fair va	lue as at
	Current Year	Previous Year	Current Year	Previous Year
Cost				
Investments in subsidiaries	-	-	_	-
Amortised Cost				
Loans	26.24	11.87	26.24	11.87
Trade receivables	545.75	569.03	545.75	569.03
Cash and cash equivalents	98.94	92.65	98.94	92.65
Other assets	13.74	9.81	13.74	9.81
Fair value through Profit and Loss				
Investments	116.50	111.49	116.50	111.49
Fair value through Other Comprehensive Income				
Investments	151.19	132.52	151.19	132.52
Total Assets	952.36	927.37	952.36	927.37

Financial Liabilities				
Dantianlana	Carrying	value as at	Fair val	ue as at
Particulars	Current Year	Previous Year	Current Year	Previous Year
<b>Amortised Cost</b>				
Loans and borrowings	609.53	451.42	609.53	451.42
Trade payables	89.05	152.34	89.05	152.34
Other liabilities	8.56	7.78	8.56	7.78
<b>Total Liabilities</b>	707.14	611.54	707.14	611.54

#### Fair Value Hierarchy

- Level 1 Quoted prices (unadjusted) in active markets for identical assets or liabilities.
- Level 2 Inputs other than quoted prices included within Level 1 that are observable for the asset or liability, either directly (i.e. as prices) or indirectly (i.e. derived from prices).
- Level 3 Inputs for the assets or liabilities that are not based on observable market data (unobservable inputs).

The following table presents fair value hierarchy of assets and liabilities as at March 31, 2023:

Particulars	Current Year		measurement reporting yea	
		Level 1	Level 2	Level 3
Loans: Security deposits (at amortised cost)	26.24	-	-	26.24
Investments (at fair value)	267.69	116.50	138.26	12.93

The following table presents fair value hierarchy of assets and liabilities as at March 31, 2022:

Particulars	Previous Year		measuremen eporting yea	
		Level 1	Level 2	Level 3
Loans: Security deposits (at amortised cost)	11.87	-	-	11.87
Investments (at fair value)	244.01	111.49	117.78	14.74

#### **36 CAPITAL MANAGEMENT**

For the purpose of the Company's capital management, capital includes issued equity capital and all other equity reserves attributable to the equity holders and long-term and short-term borrowings. The primary objective of the Company's capital management is to maximise the shareholder's value.

The capital structure is as follows:

Particulars	Curr	ent Year	Previous Year	
	Amount	Percentage of total capital	Amount	Percentage of total capital
Total equity attributable to the equity share holders of the Company	614.33	50.20%	557.30	55.25%
Non-current Borrowings	197.83	19.61%	96.91	9.61%
Short-term borrowings	411.70	40.81%	354.51	35.14%
Total	1,223.86		1008.78	

The Company is predominantly equity financed which is evident from the capital structure table. Further, the Company has always been a net cash Company with cash and bank balances along with current financial assets which is predominantly receivables.

#### 37. EVENTS OCCURING AFTER BALANCE SHEET DATE:

The Board of directors of the Company have proposed final dividend of Rs. 4.00 per equity share of Rs.10/- fully paid up for the year ended March 31, 2023.

- 38. The Company is in the process of making up to date documentation in pursuance of the Transfer Pricing study relating to international transaction with Associated Enterprises for the year as required under the Income-tax Act, 1961. According to the Company and based on the advice of its counsel the Company believes that the profit margins are comparable to available market data and consequently no adjustments are required to these financial statements in respect of the same notwithstanding the draft assessment order referred above.
- 39. No funds have been advanced or loaned or invested (either from borrowed funds or share premium or any other sources or kind of funds) by the Company to or in any other person(s) or entity(ies), including foreign entities ("Intermediaries") with the understanding, whether recorded in writing or otherwise, that the Intermediary shall lend or invest in party identified by or on behalf of the Company (Ultimate Beneficiaries). The Company has not received any fund from any party(s) (Funding Party) with the understanding that the Company shall whether, directly or indirectly lend or invest in other persons or entities identified by or on behalf of the Company ("Ultimate Beneficiaries") or provide any guarantee, security or the like on behalf of the Ultimate Beneficiaries.
- 40. The Code on Social Security 2020 ("the Code") relating employee benefits, during the employment and post employment, has received presidential assent on September 28, 2020. The Code has been published in the Gazette of India. Further, the Ministry of Labour and Employment has released draft rules for the Code on November 13, 2020. However, the effective date from which the changes are applicable is yet to be notified and rules for quanitifying the financial impact are yet to be issued.

The Company will assess the impact of the Code and will give appropriate impact in the financial statements in the period in which the Code becomes effective and the related rules to determine the financial impact are published.

#### 41 DIVIDENDS:

- i) The Board of directors of the Company have declared an interim dividend of Rs. 3/- (previous year: Rs. 6/-) per equity share of Rs.10/- fully paid up share during the year ended March 31, 2023.
- The Board of directors of the Company have proposed final dividend of Rs. 4/- (Previous Year: Rs.2.5/-) per ii) equity share of Rs.10/- fully paid up for the year ended March 31, 2023 which is subject to approval of the members.

#### **42 ADDITIONAL DISCLOSURES:**

- Transactions and balances with companies which have been removed from register of Companies [struck off (i) companies] as at the above reporting periods is Nil.
- (ii) The Company has not traded / invested in Crypto currency.
- The Company has no such transaction which is not recorded in the books of accounts that has been surrendered or disclosed as income during the year in the tax assessments under the Income Tax Act, 1961 (such as, search or survey or any other relevant provisions of the Income Tax Act, 1961).
- The Company is not a declared wilful defaulter by any bank or financial Institution or other lender.
- The Company does not have any Benami property, where any proceeding has been initiated or pending against the Company for holding any Benami property.
- The company has granted loans to related parties as follows:

Type of Borrower Amount of loan or Percentage to the total Loans advance in the and Advances in nature of loan outstanding the nature of loans Subsidiaries 100%

185.79

(vii) Satisfaction of charges registered with HSBC Bank for the Company is pending as on March 31, 2023 for the period exceeding 90 days.

#### 43 RECENT AMENDMENTS TO STANDARDS:

Ministry of Corporate Affairs ("MCA") notifies newstandards or amendments to the existing standards under Companies (Indian Accounting Standards) Rules as issued from time to time. On March 31, 2023, MCA amended the Companies (Indian Accounting Standards) Amendment Rules, 2023, as below:

#### **Ind AS 1 - Presentation of financial Statements:**

This amendment requires the entities to disclose their material accounting policies rather than their significant accounting policies.

#### Ind AS 8 - Accounting Policies, Changes in Accounting Estimates and Errors:

This amendment has introduced a definition of 'accounting estimates' and included amendments to Ind AS 8 to help entities distinguish changes in accounting policies from changes in accounting estimates.

#### Ind AS 12 - Income Taxes:

This amendment has narrowed the scope of the initial recognition exemption so that it does not apply to transactions that giverise to equal and off setting temporary differences.

The effective date for adoption of this amendment is annual periods beginning on or after April 1, 2023. The amendments are not expected to have a material impact on the Company.

44 Previous year figures have been regrouped/ recasted wherever necessary to confrom with current year figures.

For and on behalf of Board of Directors **ASM Technologies Limited** 

In Accordance with our Report Attached for **BK Ramadhyani & Co. LLP** 

Chartered Accountants

Firm Registration No.: 0028785/S200021

M R Vikram Rabindra Srikantan M Lakshminarayan Shekar Viswanathan CA. C R Deepak

Chairman Managing Director Director Director Partner

Membership No.: 215398

Ramesh RadhakrishnanPreeti RabindraNarsingh RathodVanishree KulkarniDirectorChief Financial OfficerCompany Secretary

Place: Bangalore Date: May 30, 2023

Notes to consolidated financial statements for the year ended March 31, 2023 (All amounts in Indian Rupees millions, except as otherwise stated)

41. Statutory Group Information

1		Net Assets, i.e., total assets minus total liabilities	tal assets bilities	Share in profit and loss	ssol p	Share in other Comprehensive income	ner income	Share in total Comprehensive income	hensive
	Name of the entity	As % of consolidated net assets	Rs. In million	As % of consolidated Profit & Loss	Rs. In million	As % of consolidated OCI	Rs. In million	As % of consolidated Total Comprehensive Income	Rs. In million
	Parent								
	ASM Technologies Limited								
	Balance as at 31 March, 2023	120%	829.03	268.71%	191.99	94.00%	(9.87)	298.80%	182.12
	Balance as at 31 March, 2022	111.29%	728.55	131.17%	182.34	108.69%	36.15	126.83%	218.49
	Subsidiaries								
l	ASM Digital Technologies INC (Formerly known Pinnacle Talent Inc)	ly known as							
	Balance as at 31 March, 2023	-23.14%	(159.83)	-18.54%	(13.25)	0.00%	0.00	-21.74%	(13.25)
	Balance as at 31 March, 2022	-20.50%	(134.22)	-46.51%	(64.65)	-9.20%	(3.06)	-39.30%	(67.71)
2	ASM Digital Technologies Pte Ltd (Formerly known as Advanced Synergic Pte Ltd). Singapore	nerly known as Ad	vanced Syn	ergic Pte Ltd),					
	Balance as at 31 March, 2023	-5.23%	(36.10)	0.84%	09.0	0.00%	0.00	0.98%	09.0
	Balance as at 31 March, 2022	-6.62%	(43.32)	-2.73%	(3.80)	0.00%	0.00	-2.21%	(3.80)
3	R V Forms & Gears LLP								
	Balance as at 31 March, 2023	-3.16%	(21.83)	-112.46%	(80.35)	-0.95%	0.10	-131.67%	(80.25)
	Balance as at 31 March, 2022	-0.47%	(3.05)	-17.39%	(24.17)	1.68%	0.56	-13.71%	(23.61)
l									

Notes to consolidated financial statements for the year ended March 31, 2023 (All amounts in Indian Rupees millions, except as otherwise stated)

43. Statutory Group Information

	4	Net Assets, i.e., total assets	tal assets			Share in other	her	Share in total Comprehensive	hensive
		minus total liabilities	oilities	Share in profit and loss	d loss	Comprehensive income	income	income	
	Name of the entity	As % of consolidated net assets	Rs. In million	As % of consolidated Profit & Loss	Rs. In million	As % of consolidated OCI	Rs. In million	As % of consolidated Total Comprehensive Income	Rs. In million
4	4 ESR Associates Inc , USA								
	Balance as at 31 March, 2023	0.00%	0.00	-0.07%	(0.05)	0.00%	0.00	-0.08%	(0.02)
	Balance as at 31 March, 2022	0.01%	0.05	42.41%	58.95	0.00%	0.00	34.22%	58.95
S	ASM Technologies KK, Japan								
	Balance as at 31 March, 2023	-2.85%	(19.69)	-8.12%	(5.80)	0.00%	0.00	-9.52%	(5.80)
	Balance as at 31 March, 2022	-2.10%	(13.75)	-2.57%	(3.57)	0.00%	0.00	-2.07%	(3.57)
9	ASM Digital Engineering Pvt. Ltd								
l	Balance as at 31 March, 2023	18.17%	125.47	7.25%	5.18	%19.9	(0.70)	7.35%	4.48
ı	Balance as at 31 March, 2022	18.48%	120.95	1.01%	1.40	-1.17%	(0.39)	0.59%	1.01
	Non-controlling interests in all subsidiaries								
	Balance as at 31 March, 2023	-3.87%	(26.72)	-33.66%	(24.05)	%67.0	(0.03)	-39.51%	(24.08)
	Balance as at 31 March, 2022	-0.40%	(2.64)	%60'5-	(7.08)	%00'0	0.00	-4.11%	(7.08)
	Share of profit or loss from joint venture								
	Balance as at 31 March, 2023	$\boldsymbol{0.04\%}$	0.28	%56°E-	(2.82)	%000	0.00	-4.63%	(2.82)
	Balance as at 31 March, 2022	0.32%	2.09	-0.29%	(0.41)	%00'0	0.00	-0.24%	(0.41)
	Total								
	Balance as at 31 March, 2023	100.00%	690.61	$\pmb{\%00.001}$	71.45	100.00%	(10.50)	100.00%	60.95
	Balance as at 31 March, 2022	100.01%	654.66	100.00%	139.01	100.00%	33.26	100.00%	172.27

# Notes



# **ASM TECHNOLOGIES LIMITED**

(CIN L85110KA1992PLC013421)

Regd Office: 80/2, Lusanne Court, Richmond Road, Bangalore- 560025 Tel:080-66962300-02, Fax-08066962304, Email:info@asmltd.com, Website: www.asmltd.com



Notice is hereby given that the 31st Annual General Meeting of the members of ASM Technologies Limited ("the Company") will be held on Saturday, 29th of July, 2023 at 10.00 a.m. IST through Video Conferencing ("VC") / Other Audio Visual Means ("OAVM") to transact the following businesses:

#### **ORDINARY BUSINESSES:**

### 1. Adoption of Financial Statements and Reports of the Board of Directors and the Auditors thereon.

To consider and if thought fit, to pass the following resolution, with or without modification(s), as an Ordinary Resolution:

"RESOLVED THAT the Audited Financial Statements (including audited consolidated financial statements) of the Company for the financial year ended March 31, 2023 and the reports of the Board of Directors and Auditors thereon laid before this meeting, be and are hereby considered and adopted."

#### 2. Declaration of Dividend

To declare a final dividend of Rs.4.00/- per equity share for the financial year ended 31st March, 2023.

# 3. Re-appointment of Mr. Ramesh Radhakrishnan (Din 02608916), as Director, liable to retire by rotation

To consider and if thought fit, to pass the following resolution, with or without modification(s), as an Ordinary Resolution:

"RESOLVED THAT pursuant to the provisions of Section 152 of the Companies Act, 2013, Mr. Ramesh Radhakrishnan (DIN 02608916), who retires by rotation at this meeting and being eligible has offered himself for re-appointment, be and is hereby appointed as a Director of the Company, liable to retire by rotation."

#### SPECIAL BUSINESSES

#### 4. Appointment of Branch Auditors

To consider and if thought fit, pass with or without modification(s), the following resolution as an Ordinary Resolution.

"RESOLVED THAT pursuant to the provisions of Section 143(8) and other applicable provisions, if any, of the Companies Act, 2013 and the Rules made there under, the Audit Committee / Board of Directors be and is hereby authorized to appoint, such person or persons qualified for appointment as Auditor or Auditors of the Company's Branch Offices in USA, UK and Canada to examine and audit the accounts for the financial year 2023-2024 on such remuneration, terms and conditions as the Board may deem fit or authorize the Statutory Auditors of the Company to audit the branch Accounts and comply with the provisions of the Companies Act 2013."

REGD. OFFICE 80/2, Lusanne Court, Richmond Road Bangalore 560 025

Place: Bangalore Date: 30.05.2023

By Order of the Board For ASM Technologies Limited RABINDRA SRIKANTAN Managing Director

# **NOTES**

- 1. The relative Statement (Explanatory Statement) pursuant to Section 102(1) of the Companies Act, 2013 and applicable provisions of SEBI (Listing Obligations and Disclosure Requirements) 2015 with respect to the Business at Item No. 4 and 5 set out in the Notice is annexed.
- 2. This AGM is convened through Video Conferencing ("VC")/Other Audio-Visual Means ("OAVM") pursuant to General Circular number 21/2021 dated 14.12.2021, 2/2022 dated 05.05.2022 and General Circular No. 10/2022 dated 28.10.2022, issued by the Ministry of Corporate Affairs (MCA) and Circular number SEBI/HO/CFD/CMD2/ CIR/P/2021/11, dated 15.01.2021, SEBI/HO/CFD/CMD2/CIR/P/2022/62 dated May 13, 2022, SEBI/HO/CFD/PoD-2/P/CIR/2023/4 dated January 5, 2023 issued by the Securities and Exchange Board of India (SEBI) (hereinafter collectively referred to as 'Circulars'), which allow the companies to hold AGMs through VC/ OAVM. In compliance with the aforesaid Circulars, this AGM Notice along with the Annual Report for the financial year ended March 31, 2023 is sent only through electronic mode to those Members whose e-mail addresses are registered with the Company/Depositories. The AGM notice and Annual Report of the Company are made available on the Company's website at www.asmltd.com and also on the website of the Stock Exchanges where the shares of the Company have been listed viz., BSE Limited www.bseindia.com. The Company has published a Public Notice by way of advertisement in Kannada Language, the principal vernacular language of Karnataka and in English language in an English newspaper with the required details of 31st AGM for information of the Members.
- 3. A member entitled to attend and vote at the AGM is entitled to appoint a proxy to attend and vote on his / her behalf and the proxy need not be a member of the Company. Since the AGM is being held in accordance with the Circulars through VC, the facility for appointment of proxies by the members will not be available.
- 4. Participation of members through VC will be reckoned for the purpose of quorum for the AGM as per section 103 of the Companies Act, 2013 ("the Act").
- 5. Members of the Company under the category of Institutional Investors are encouraged to attend and vote at the AGM through VC. Corporate members intending to authorize their representatives to participate and vote at the meeting are requested to send a certified copy of the Board resolution / authorization letter to the Company or upload on the VC portal / e-voting portal.
- 6. Members holding shares in physical form are requested to notify any change in their address to the Company/ KFin Technologies Limited, Tower B, Plot No.31 & 32, Financial District, Nanakramguda, Serilingampally Mandal, Hyderabad - 500032. Members holding shares in electronic form are requested to direct change of address notifications and updation of their bank account details to their respective depository participants.
- 7. The Register of Members and Share transfer books of the Company will remain closed from 28.07.2023 to 29.07.2023 (both days inclusive) in terms of provisions of Section 91 and Regulation 42 of SEBI (Listing Obligations and Disclosure Requirement) 2015 of the Companies Act 2013 for the purpose of Annual General Meeting of the company.
- 8. In case of joint holders attending the Meeting, only such joint holder who is higher in the order of names will be entitled to vote.
- 9. Members holding shares in single name and physical form are advised to make nomination in respect of their shareholding in the Company.
- 10. The register of directors and key managerial personnel (KMP) and their shareholding, maintained under Section 170 of the Act, and the register of contracts or arrangements in which the directors are interested, maintained under Section 189 of the Act, will be available electronically for inspection by the members during the AGM. All documents referred to in the Notice will also be available for electronic inspection without any fee from the date of circulation of this Notice up to the date of AGM, i.e. July 29, 2023. Members seeking to inspect such documents can send an email to compliance.officer@asmltd.com.

11. Non-Resident Indian Members are requested to inform KFin Technologies Limited, the Registrars, of:

Change in their residential status on return to India for permanent settlement.

Particulars of their bank A/c maintained in India with complete name, branch, account type, account number and address of the bank with pin code number, if not furnished earlier.

- 12. Payment of Dividend through ECS:
  - a) Members holding shares in physical form are advised to submit particulars of their bank account, viz, name and address of the bank, 9 digit MICR code of the branch, type of account and account number to the Registrars, KFin Technologies Private Limited, Tower B, Plot No.31 & 32, Financial District, Nanakramguda, Serilingampally Mandal, Hyderabad 500032
  - b) Members holding shares in demat form are advised to inform the particulars of their bank account to their respective Depository participants.

Members may note that the Income Tax Act, 1961, ("the IT Act") as amended by the Finance Act, 2020, mandates that dividends paid or distributed by a company after April 01, 2020 shall be taxable in the hands of members. The Company shall therefore be required to deduct tax at source (TDS) at the time of making the payment of final dividend. In order to enable us to determine the appropriate TDS rate as applicable, members are requested to submit the following documents in accordance with the provisions of the IT Act. For resident shareholders, taxes shall be deducted at source under Section 194 of the IT Act as follows:

Members having valid PAN- 7.5% or as notified by the Government of India

Members not having PAN / valid PAN- 20% or as notified by the Government of India

However, no tax shall be deducted on the dividend payable to a resident individual if the total dividend to be received by them during Financial Year 2020-21 does not exceed `5,000 and also in cases where members provide Form 15G / Form 15H (applicable to individuals aged 60 years or more) subject to conditions specified in the IT Act. Resident shareholders may also submit any other document as prescribed under the IT Act to claim a lower / Nil withholding tax. Registered members may also submit any other document as prescribed under the IT Act to claim a lower / Nil withholding tax. PAN is mandatory for members providing Form 15G / 15H or any other document as mentioned above.

For non-resident shareholders, taxes are required to be withheld in accordance with the provisions of Section 195 and other applicable sections of the IT Act, at the rates in force. The withholding tax shall be at the rate of 20% (plus applicable surcharge and cess) or as notified by the Government of India on the amount of dividend payable. However, as per Section 90 of the IT Act, non-resident shareholders have the option to be governed by the provisions of theDouble Tax Avoidance Agreement (DTAA) between India and the country of tax residence of the member, if they are more beneficial to them. For this purpose, i.e. to avail the benefits under the DTAA, non-resident shareholders will have to provide the following: • Copy of the PAN card allotted by the Indian Income Tax authorities duly attested by the member • Copy of Tax Residency Certificate (TRC) for the FY 2022-23 obtained from the revenue authorities of the country of tax residence, duly attested by member • Self-declaration in Form 10F • Self-declaration by the shareholder of having no permanent establishment in India in accordance with the applicable tax treaty • Self-declaration of beneficial ownership by the non-resident shareholder • Any other documents as prescribed under the IT Act for lower withholding of taxes if applicable, duly attested by member

In case of Foreign Institutional Investors / Foreign Portfolio Investors, tax will be deducted under Section 196D of the IT Act @ 20% (plus applicable surcharge and cess).

The aforementioned documents are required to be submitted at compliance.officer@asmltd.com by the shareholder during the period commencing from July 01, 2023 and ending on July 15, 2023. No communication would be accepted from members after July 15, 2023 regarding the tax withholding matters.

13. Pursuant to Section 101 and Section136 of the Companies Act, 2013 read with relevant Companies (Management and Administration Rules), 2014, companies can serve Annual Reports and other communications through electronic mode to those members who have registered their e-mail address either with the company or with the Depository. Members who have not registered their e-mail address with the company are requested to submit their request with their valid e-mail address to M/s KFin Technologies Limited. Members holding shares in demat form are requested to register/update their e-mail address with their Depository Participant. For members holding shares in physical mode are requested to update their email addresses with the Company's Registrar, KFin Technologies Limited at einward.ris@kfintech.com to receive copies of the Annual Report 2019-20 in electronic mode. Members may follow the process detailed below for registration of email ID to obtain the Annual Report, user ID / password for e-voting and updation of bank account mandate for the receipt of dividend.

Type of	Process to be followed				
Holder	Registering Email Address	Updating bank account details			
Physical	Send a request to the Registrar of the Company, KFin Technologies Private Limited at einward.ris@kfintech.com providing Folio No., Name of member, scanned copy of the share certificate (front and back), PAN (selfattested scanned copy of PAN card), AADHAR (self-attested scanned copy of Aadhar card) for registering email address.	Technologies Private Limited at einward.ris@kfintech.com providing Folio No., Name of member, scanned copy of the share certificate (front and back), PAN (self-attested scanned copy of PAN card), AADHAR (self-attested scanned copy of Aadhar card) for updating bank account details. The following additional details need to be provided in case of updating bank			
Demat	Please contact your DP and r account, as per the process a	egister your email address and bank account details in your demat dvised by your DP.			

14. Members wishing to claim dividends, which remain unclaimed, are requested to correspond with the Registrar & Transfer Agent or Company Secretary at the Company's Registered Office. Members are requested to note that dividends not encashed or claimed within seven years from the date of transfer to the Company's Unpaid Dividend Account will as per Section 124 of the Companies Act 2013, be transferred to the Investor Education and Protection Fund(IEPF) established by the Central Government. All shares in respect of which dividend has not been claimed for seven consecutive years or more shall be transferred by the company in the name of Investor Education and Protection Fund. Shareholders whose shares or unclaimed dividend has been transferred to the Fund may claim the said shares or unclaimed dividend by making an application in Form IEPF 5 and submission of the prescribed documents to the Fund.

The company has vide notification dated 10th May 2012 of Ministry of Company Affairs, (MCA) uploaded the information in respect of unclaimed dividends as from the financial year 2008 on the website of the company.

15. Pursuant to the provisions of Section 124 (5) of the Companies Act 2013 unclaimed dividend pertaining to the dividend paid for the financial year 2014-2015 and First Interim dividend 2015-16 are to be transferred to the Investor Education and Protection Fund (IEPF) established by the Central Government in August 2022 and January 2023 respectively. The company has transferred the unpaid or unclaimed dividend of the financial years 2007-2016 on the due dates to the IEPF established by the Central Government.

- 16. In compliance with Section 108 of the Companies Act 2013, Rule 20 of the Companies (Management and Administration) Rules, 2014, substituted by Companies (Management and Administration) Amendment, Rules 2015 and Regulation 44 (1) of SEBI (Listing Obligations and Disclosure Requirements) Regulations 2015 the company is providing e-voting facility to the shareholders to enable them to cast their votes electronically on the items mentioned in the notice. The facility for e-voting will also be made available to members attending the AGM and who have not already cast their votes by remote e-voting. Members who have cast their votes by remote e-voting prior to the AGM may attend the AGM but shall not be entitled to cast their votes again. Instructions for e-voting are annexed to the Notice.
- 17. Additional information, pursuant to Regulation 36 of the SEBI( Listing Obligations and Disclosure Requirements)Regulations, 2015, in respect of the Directors seeking re-appointment at the AGM, is furnished as annexure to the Notice. The Director has furnished consent/declaration for their appointment/ re-appointment as required under the Companies Act, 2013 and the Rules there under.
- 18. The Notice of 31st AGM and the Annual report 2022-23 will also be available on the Company's website, https://www.asmltd.com , website at stock exchange i.e BSE Limited at www.bseindia.com, for their download.
- 19. All documents referred to in the Notice will be available for inspection at the Company's registered office during normal business hours on working days upto the date of AGM.
- 20. The Securities and Exchange Board of India (SEBI) vide circular No. SEBI/HO/MIRSD/DOP1/CIR/P/2018/73 dated 20<sup>th</sup> April 2018 has mandated compulsory submission of Permanent Account Number (PAN) and bank details by every participant in the securities market. Members holding shares in the electronic form are, therefore requested to submit their PAN and bank details to their Depository Participant(s) and members holding shares in physical form shall submit the details to company.
- 21. The Scrutinizer will submit his report to the Chairman of the Company ("the Chairman") or to any other person authorized by the Chairman after the completion of the scrutiny of the e-voting (votes cast during the AGM and votes cast through remote e-voting), not later than 48 hours from the conclusion of the AGM. The result declared along with the Scrutinizer's report shall be communicated to the stock exchange, Kfintech Technologies Limited and RTA, and will also be displayed on the Company's website www.asmltd.com
- 22. Since the AGM will be held through VC in accordance with the Circulars, the route map, proxy form and attendance slip are not attached to this Notice.

Mention the Instruction of evoting

REGD. OFFICE 80/2, Lusanne Court, Richmond Road Bangalore 560 025

Place: Bangalore Date: 30.05.2023

By Order of the Board For **ASM Technologies Limited** 

RABINDRA SRIKANTAN
Managing Director

DETAILS OF THE DIRECTOR SEEKING RE-APPOINTMENT AT THE 31<sup>st</sup> ANNUAL GENERAL MEETING [PURSUANT TO SECRETARIAL STANDARD 2 (SS-2) ISSUED BY THE INSTITUTE OF COMPANY SECRETARIES OF INDIA (ICSI) AND REGULATION 36 OF THE SEBI (LISTING OBLIGATIONS AND DISCLOSURE REQUIREMENTS) REGULATIONS 2015]

Name of Director	Mr. Ramesh Radhakrishnan (DIN 02608916)
Date of Birth & Age	24.05.1962
Nationality	US
Date of First Appointment on the Board	02.06.2020
Qualifications	B.E. from the Indian Institute of Technology (IIT), Chennai and M.E. in Systems Engineering from the University of Virginia, Charlottesville
Expertise in specific functional area	
Number of Shares held in Equity Capital of the Company	NIL
Directorship held in other Indian Listed Companies	NIL
Chairman/Member of Committees of Board of Directors of other Listed companies	NIL
Number of Board Meetings attended during the financial year 2022-23	5
Remuneration details (last drawn remuneration including Sitting Fees & Commission)	Rs. 0.78 Mn.
Details of remuneration sought to be paid	Shareholders at the 29 <sup>th</sup> AGM, held on July 8 <sup>th</sup> , 2021, approved a sum not exceeding 2% of the net profit of the Company per annum, calculated in accordance with the provisions of Section 198 of the Act, to be paid and distributed among some or all of the non-executive directors of the Company in a manner decided by the Board. Non Executives directors are paid remuneration as per the criteria set by the Board from time to time in accordance with the shareholders' approval at the AGM. The detailed criteria is available in the Nomination and Remuneration Policy of the Company. The Policy can be accessed in this Annual report Annexed to Boards Report
Key terms and conditions of appointment	As per the resolution in Item no. 3 of this Notice, read with the explanatory statement thereto.
Disclosure of relationships between Directors/KMP inter-se	NIL

#### **Explanatory Statement**

### [Pursuant to Section 102(1) of the Companies Act, 2013]

#### Resolution No. 3

Based on the terms of appointment, executive directors and the non-executive and non-independent are subject to retirement by rotation. Mr. Ramesh Radhakrishnan, Non- Independent, Non Executive Director, whose office of directorship is liable to retire at the ensuing AGM, being eligible, seeks reappointment as a Non- Independent, Non Executive Director. Based on the performance evaluation and the recommendation of the Nomination and Remuneration Committee, the Board recommends his reappointment as a Non- Independent, Non Executive Director.

#### Resolution No. 4

The Company has branch offices in US, UK, Canada and Mexico. It is necessary to appoint Auditors, under the provisions of Sec.143 of the Companies Act 2013 for auditing the accounts of the Branches of the company for the year 2023-2024. Your approval is sought by the proposed resolution to be passed authorizing the Board of Directors of the company to appoint, such person or persons qualified for appointment as Auditor or Auditors of the Company's Branch Offices in, USA., UK, Canada and Mexico to examine and audit the accounts for the financial year 2023-2024 on such remuneration, terms and conditions as the Board may deem fit or authorise the Statutory Auditors of the Company to audit the Branch Accounts and comply with the provisions of the Companies Act 2013.

None of the Directors, Key Managerial Persons of the Company and their relatives are concerned or interested in the resolution.

The Board recommends the Ordinary resolution set forth in Item No.4 for the approval of the members.

REGD. OFFICE 80/2, Lusanne Court, Richmond Road Bangalore 560 025

Place: Bangalore Date: 30.05.2023

By Order of the Board
For ASM Technologies Limited
RABINDRA SRIKANTAN
Managing Director

# Notes



# ASM TECHNOLOGIES LIMITED

(CIN L85110KA1992PLC013421)

Regd Office: 80/2, Lusanne Court, Richmond Road, Bangalore- 560025 Tel:080-66962300-02, Fax-08066962304 Email:info@asmltd.com | Website: www.asmltd.com

# Instructions for E-voting & 31st e-AGM through Video Conferencing

Dear Shareholder(s)

Please find enclosed the details for e- voting and e- AGM for convening the 31st Annual General Meeting of the company to be held on Saturday, July 29th 2023, at 10.00 A.M.

The instructions and other information relating to e-voting are as under:

- i. In compliance with the provisions of Section 108 of the Act, read with Rule 20 of the Companies (Management and Administration) Rules, 2014, as amended from time to time, Regulation 44 of the SEBI Listing Regulations and in terms of SEBI vide circular no. SEBI/HO/CFD/CMD/ CIR/P/2020/242 dated December 9, 2020 in relation to e-Voting Facility Provided by Listed Entities, the Members are provided with the facility to cast their vote electronically, through the e-Voting services provided by KFintech, on all the resolutions set forth in this Notice. The instructions for e-Voting are given herein below.
- ii. However, in pursuant to SEBI circular no. SEBI/HO/CFD/CMD/CIR/P/2020/242 dated December 9, 2020 on "e-Voting facility provided by Listed Companies", e-Voting process has been enabled to all the **individual demat account holders**, by way of single login credential, through their demat accounts / websites of Depositories / DPs in order to increase the efficiency of the voting process.
- iii. Individual demat account holders would be able to cast their vote without having to register again with the e-Voting service provider (ESP) thereby not only facilitating seamless authentication but also ease and convenience of participating in e-Voting process. Shareholders are advised to update their mobile number and e-mail ID with their DPs to access e-Voting facility.
- iv. The remote e-Voting period commences Monday, 24th July, 2023
- v. The voting rights of Members shall be in proportion to their shares in the paid-up equity share capital of the Company as on the cut-off date. i.e. **Friday**, 21st of July 2023
- vi. Any person holding shares in physical form and non-individual shareholders, who acquires shares of the Company and becomes a Member of the Company after sending of the Notice and holding shares as of the cut-off date, may obtain the login ID and password by sending a request at <a href="evoting@Kfintech.com">evoting@Kfintech.com</a>. However, if he / she is already registered with KFintech for remote e-Voting then he /she can use his / her existing User ID and password for casting the vote.
- vii. In case of Individual Shareholders holding securities in demat mode and who acquires shares of the Company and becomes a Member of the Company after sending of the Notice and holding shares as of the cut-off date may follow steps mentioned below under "Login method for remote e-Voting and joining virtual meeting for Individual shareholders holding securities in demat mode."
- viii. The details of the process and manner for remote e-Voting and e-AGM are explained herein below:
  - **Step 1:** Access to Depositories e-Voting system in case of individual shareholders holding shares in demat mode.

- **Step 2**: Access to KFintech e-Voting system in case of shareholders holding shares in physical and non-individual shareholders in demat mode.
- **Step 3:** Access to join virtual meetings(e-AGM) of the Company on KFin system to participate e-AGM and vote at the AGM.

# **Details on Step 1 are mentioned below:**

# I) Login method for remote e-Voting for Individual shareholders holding securities in demat mode.

Type of shareholders		Login Method	
	1. Use	r already registered for IDeAS facility:	
	I.	Visit URL: https://eservices.nsdl.com	
	II.	Click on the "Beneficial Owner" icon under "Login" under 'IDeAS' section.	
	III.	On the new page, enter User ID and Password. Post successful authentication, click on "Access to e-Voting"	
	IV.	Click on company name or e-Voting service provider and you will be re-directed to e-Voting service provider website for casting the vote during the remote e-Voting period.	
	2. Use	r not registered for IDeAS e-Services	
	I.	To register click on link: <a href="https://eservices.nsdl.com">https://eservices.nsdl.com</a>	
Individual Shareholders	II.	Select "Register Online for IDeAS" or click at <a href="https://eservices.nsdl.com/SecureWeb/IdeasDirectReg.jsp">https://eservices.nsdl.com/SecureWeb/IdeasDirectReg.jsp</a>	
holding securities in demat mode	III.	Proceed with completing the required fields.	
with NSDL	IV.	Follow steps given in points 1.	
	3. Alternatively by directly accessing the e-Voting website of NSDL		
	I.	Open URL: https://www.evoting.nsdl.com/	
	II.	Click on the icon "Login" which is available under 'Shareholder/Member' section.	
	III.	A new screen will open. You will have to enter your User ID (i.e. your sixteen digit demat account number held with NSDL), Password / OTP and a Verification Code as shown on the screen.	
	IV.	Post successful authentication, you will requested to select the name of the company and the e-Voting Service Provider name, i.e.KFintech.	
	V.	On successful selection, you will be redirected to KFintech e-Voting page for casting your vote during the remote e-Voting period.	
	1. Exis	ting user who have opted for Easi / Easiest	
	I.	Visit URL: https://web.cdslindia.com/myeasi/home/login or	
		URL: www.cdslindia.com	
T. 1'' 1 1	II.	Click on New System Myeasi	
Individual Shareholders	III.	Login with your registered user id and password.	
holding securities in demat mode	IV.	The user will see the e-Voting Menu. The Menu will have links of ESP i.e. KFintech e-Voting portal.	
with CDSL	V.	Click on e-Voting service provider name to cast your vote.	
	2. Use	r not registered for Easi/Easiest	
	I.	Option to register is available at	
		https://web.cdslindia.com/myeasi/Registration/EasiRegistration	
	II.	Proceed with completing the required fields.	
	III.	Follow the steps given in point 1	

	3. Alternatively, by directly accessing the e-Voting website of CDSL
	I. Visit URL: www.cdslindia.com
	II. Provide your demat Account Number and PAN No.
	III. System will authenticate user by sending OTP on registered Mobile & Email as recorded in the demat Account.
	IV. After successful authentication, user will be provided links for the respective ESP, i.e <b>KFintech</b> where the e- Voting is in progress.
Individual Shareholder login through their demat accounts / Website of Depository	<ul> <li>I. You can also login using the login credentials of your demat account through your DP registered with NSDL /CDSL for e-Voting facility.</li> <li>II. Once logged-in, you will be able to see e-Voting option. Once you click on e-Voting option, you will be redirected to NSDL / CDSL Depository site after successful authentication, wherein you can see e-Voting feature.</li> <li>III. Click on options available against company name or e-Voting service provider – Kfintech and you will be redirected to e-Voting website of KFintech for casting</li> </ul>
Participant	your vote during the remote e-Voting period without any further authentication.

**Important note:** Members who are unable to retrieve User ID / Password are advised to use Forgot user ID and Forgot Password option available at respective websites.

Helpdesk for Individual Shareholders holding securities in demat mode for any technical issues related to login through Depository i.e. NSDL and CDSL.

Login type	Helpdesk details
Securities held with NSDL	Please contact NSDL helpdesk by sending a request at <a href="mailto:evoting@nsdl.co.in">evoting@nsdl.co.in</a> or call at toll free no.: 1800 1020 990 and 1800 22 44 30
Securities held with CDSL	Please contact CDSL helpdesk by sending a request at helpdesk.evoting@cdslindia. com or contact at 022- 23058738 or 022-23058542-43

### Details on Step 2 are mentioned below:

- II) Login method for e-Voting for shareholders other than Individual's shareholders holding securities in demat mode and shareholders holding securities in physical mode.
  - (A) Members whose email IDs are registered with the Company/ Depository Participants (s), will receive an email from KFintech which will include details of E-Voting Event Number (EVEN), USER ID and password. They will have to follow the following process:
    - i. Launch internet browser by typing the URL: <a href="https://emeetings.kfintech.com/">https://emeetings.kfintech.com/</a>
    - ii. Enter the login credentials (i.e. User ID and password). In case of physical folio, User ID will be EVEN (E-Voting Event Number) 7383, followed by folio number. In case of Demat account, User ID will be your DP ID and Client ID. However, if you are already registered with KFintech for e-voting, you can use your existing User ID and password for casting the vote.
    - iii. After entering these details appropriately, click on "LOGIN".
    - iv. You will now reach password change Menu wherein you are required to mandatorily change your password. The new password shall comprise of minimum 8 characters with at least one upper case (A- Z), one lower case (a-z), one numeric value (0-9) and a special character (@,#,\$, etc.,). The system will prompt you to change your password and update your contact details like mobile number, email ID etc. on first login. You may also enter a secret question and answer of your choice to retrieve your password in case you forget it. It is strongly recommended that you do not share your password with any other person and that you take utmost care to keep your password confidential.

- v. You need to login again with the new credentials.
- vi. On successful login, the system will prompt you to select the "EVEN" i.e., '7383 AGM" and click on "Submit"
- vii. On the voting page, enter the number of shares (which represents the number of votes) as on the Cut-off Date under "FOR/AGAINST" or alternatively, you may partially enter any number in "FOR" and partially "AGAINST" but the total number in "FOR/AGAINST" taken together shall not exceed your total shareholding as mentioned herein above. You may also choose the option ABSTAIN. If the Member does not indicate either "FOR" or "AGAINST" it will be treated as "ABSTAIN" and the shares held will not be counted under either head.
- viii. Members holding multiple folios/demat accounts shall choose the voting process separately for each folio/ demat accounts.
- ix. Voting has to be done for each item of the notice separately. In case you do not desire to cast your vote on any specific item, it will be treated as abstained.
- x. You may then cast your vote by selecting an appropriate option and click on "Submit".
- xi. A confirmation box will be displayed. Click "OK" to confirm else "CANCEL" to modify. Once you have voted on the resolution (s), you will not be allowed to modify your vote. During the voting period, Members can login any number of times till they have voted on the Resolution(s).
- xii. The Board of Directors has appointed M/s K. Dushyantha Kumar, Company Secretary in whole time practice, CP No. 6003, FCS Membership No. 6662 as the Scrutinizer to scrutinize the e-voting process in a fair and transparent manner.
- xiii. Corporate/Institutional Members (i.e. other than Individuals, HUF, NRI etc.) are also required to send scanned certified true copy (PDF Format) of the Board Resolution/Authority Letter etc., authorizing its representative to attend the AGM through VC / OAVM on its behalf and to cast its vote through remote e-voting. together with attested specimen signature(s) of the duly authorised representative(s), to the Scrutinizer at email id <a href="mailto:dushyanthak@gmail.com">dushyanthak@gmail.com</a> with a copy marked to <a href="mailto:evoting@kfintech.com">evoting@kfintech.com</a>. The scanned image of the above-mentioned documents should be in the naming format "Corporate Name Even No."
- (B) Members whose email IDs are not registered with the Company/Depository Participants(s), and consequently the Annual Report, Notice of AGM and e-voting instructions cannot be serviced, will have to follow the following process:
  - i. Members who have not registered their email address and in consequence the Annual Report, Notice of AGM and e-voting instructions cannot be serviced, may temporarily get their email address and mobile number provided with KFintech, by accessing the link: <a href="https://karisma.kfintech.com/emailreg">https://karisma.kfintech.com/emailreg</a>. Members are requested to follow the process as guided to capture the email address and mobile number for sending the soft copy of the notice and e-voting instructions along with the User ID and Password. In case of any queries, member may write to <a href="mailto:einward.ris@kfintech.com">einward.ris@kfintech.com</a>.
  - ii Alternatively, member may send an e-mail request at the email id <a href="mailto:einward.ris@kfintech.com">einward.ris@kfintech.com</a> along with scanned copy of the signed copy of the request letter providing the email address, mobile number, self-attested PAN copy and Client Master copy in case of electronic folio and copy of share certificate in case of physical folio for sending the Annual report, Notice of AGM and the e-voting instructions.
  - iii. After receiving the e-voting instructions, please follow all steps above to cast your vote by electronic means.

#### Details on Step 3 are mentioned below:

- III) Instructions for all the shareholders, including Individual, other than Individual and Physical, for attending the AGM of the Company through VC/OAVM and e-Voting during the meeting.
  - i. Member will be provided with a facility to attend the AGM through VC / OAVM platform provided by KFintech. Members may access the same at <a href="https://emeetings.kfintech.com/">https://emeetings.kfintech.com/</a> by using the e-voting login credentials provided in the email received from the Company/KFintech. After logging in, click on the Video Conference tab and select the EVEN of the Company. Click on the video symbol and accept the meeting etiquettes to join the meeting. Please note that the members who do not have the User ID and Password for e-Voting or have forgotten the User ID and Password may retrieve the same by following the remote e-Voting instructions mentioned above.
  - ii. Facility for joining AGM though VC/ OAVM shall open atleast 15 minutes before the commencement of the Meeting.
  - iii. Members are encouraged to join the Meeting through Laptops/ Desktops with Google Chrome (preferred browser), Safari, Internet Explorer, Microsoft Edge, Mozilla Firefox 22.
  - iv. Members will be required to grant access to the webcam to enable VC / OAVM. Further, Members connecting from Mobile Devices or Tablets or through Laptop connecting via Mobile Hotspot may experience Audio/Video loss due to fluctuation in their respective network. It is therefore recommended to use Stable Wi-Fi or LAN Connection to mitigate any kind of aforesaid glitches.
  - v. As the AGM is being conducted through VC / OAVM, for the smooth conduct of proceedings of the AGM, Members are encouraged to express their views / send their queries in advance mentioning their name, demat account number / folio number, email id, mobile number at <a href="mailto:compliance.officer@asmltd.com">compliance.officer@asmltd.com</a>. Questions /queries received by the Company till **Friday 28<sup>th</sup> July 2023.** shall only be considered and responded during the AGM.
  - vi. The Members who have not cast their vote through remote e-voting shall be eligible to cast their vote through e-voting system available during the AGM. E-voting during the AGM is integrated with the VC / OAVM platform. The Members may click on the voting icon displayed on the screen to cast their votes.
  - vii. A Member can opt for only single mode of voting i.e., through Remote e-voting or voting at the AGM. If a Member casts votes by both modes, then voting done through Remote e-voting shall prevail and vote at the AGM shall be treated as invalid.
  - viii. Facility of joining the AGM through VC / OAVM shall be available for members on first come first served basis.
  - ix. Institutional Members are encouraged to attend and vote at the AGM through VC / OAVM.

### OTHER INSTRUCTIONS

- I. Speaker Registration: The Members who wish to speak during the meeting may register themselves as speakers for the AGM to express their views. They can visit <a href="https://emeetings.kfintech.com">https://emeetings.kfintech.com</a> and login through the user id and password provided in the mail received from Kfintech. On successful login, select 'Speaker Registration' which will opened from Monday, 24th July 2023 to Friday, 28th July 2023. Members shall be provided a 'queue number' before the meeting. The Company reserves the right to restrict the speakers at the AGM to only those Members who have registered themselves, depending on the availability of time for the AGM.
- II. Post your Question: The Members who wish to post their questions prior to the meeting can do the same by visiting <a href="https://emeetings.kfintech.com">https://emeetings.kfintech.com</a>. Please login through the user id and password provided in the mail received from Kfintech. On successful login, select 'Post Your Question' option which will opened from Monday 24th July 2023 to Friday, 28th July 2023.

- III. In case of any query and/or grievance, in respect of voting by electronic means, Members may refer to the Help & Frequently Asked Questions (FAQs) and E-voting user manual available at the download section of <a href="https://evoting.kfintech.com">https://evoting.kfintech.com</a> (KFintech Website) or contact Mr. Sridhar Balamurali at +91-9912629799, at evoting@kfintech.com or call KFintech's toll free No. 1-800-3454-001 for any further clarifications.
- IV. The Members, whose names appear in the Register of Members / list of Beneficial Owners as on Friday, July 21<sup>st</sup>, 2023, being the cut-off date, are entitled to vote on the Resolutions set forth in this Notice. A person who is not a Member as on the cut-off date should treat this Notice for information purposes only. Once the vote on a resolution(s) is cast by the Member, the Member shall not be allowed to change it subsequently.
- V. In case a person has become a Member of the Company after dispatch of AGM Notice but on or before the cut-off date for E-voting, he/she may obtain the User ID and Password in the manner as mentioned below:
  - i. If the mobile number of the member is registered against Folio No./ DP ID Client ID, the member may send SMS: MYEPWD <space> E-Voting Event Number+Folio No. or DP ID Client ID to 9212993399
    - 1. Example for NSDL:
    - 2. MYEPWD < SPACE > IN12345612345678
    - 3. Example for CDSL:
    - 4. MYEPWD <SPACE> 1402345612345678
    - 5. Example for Physical:
    - 6. MYEPWD < SPACE> XXXX1234567890
  - ii. If e-mail address or mobile number of the member is registered against Folio No. / DP ID Client ID, then on the home page of <a href="https://evoting.kfintech.com/">https://evoting.kfintech.com/</a>, the member may click "Forgot Password" and enter Folio No. or DP ID Client ID and PAN to generate a password.
  - iii. Members who may require any technical assistance or support before or during the AGM are requested to contact KFintech at toll free number 1-800-309-4001 or write to them at evoting@kfintech.com.
- VI. The results of the electronic voting shall be declared to the Stock Exchanges after the AGM. The results along with the Scrutinizer's Report, shall also be placed on the website of the Company on or before Monday, 31st July, 2023.





# engineering innovation

#### **REGISTERED OFFICE**

**ASM Technologies Limited** 80/2 Lusanne Court. Richmond Road. Bangalore 560 025. KA. INDIA Tel: +91 80 6696 2300 - 02 | Fax: +91 80 66962304 | Email: info@asmltd.com

### **DEVELOPMENT CENTRES**

### **ASM Technologies Limited**

ASM Tower, 14/2 Wellington Street Richmond Town Bangalore 560 025, KA, INDIA Tel: +91 80 6696 2300 - 02

### **ASM Technologies Limited**

Pune IT Park. Unit A/203-204 Aundh Road, Bhau Patil Marg, Bopodi, Pune India - 411 020 Phone: + 91 80-66962300

### **ASM Technologies Limited**

Mahendhirapuri Mallasamudram (W) Namakkal DT. Tamilnadu India - 637503 Tel: +91 44 2250 1860

# MANUFACTURING FACILITY

#### **UNIT I**

RV Forms & Gears LLP (Subsidiary) MF 11, SIDCO Industrial Estate, Guindy Chennai, TN 600 032, INDIA Tel: +91 44 2250 1860

#### **UNIT II**

RV Forms & Gears LLP (Subsidiary) GF, Plot No # 7, Guindy Industrial Estate, Ekkaduthangal, Guindy Chennai TN 600 032, INDIA. Tel: +91 44 2250 1860 Chennai 600032 Tamilnadu

### **UNIT III**

RV Forms & Gears LLP MF-12A, Sidco Industrial Estate Guindy.

### SUBSIDIARY / BRANCH

#### ASM Digital Engineering Pvt. Ltd.

RMZ Nxt. Campus 1B. First Floor & Second Floor. Unit 102, 201 & 202 Sonnenahalli Village Mahadevapura K. R. Puram Hobi, Bangalore East Taluk Bangalore - 560 066, INDIA Phone: + 91 740 605 1082 +91 80 6713 9005 E-mail: info@asmltd.com

#### **ASM-HHV Engineering Pvt. Ltd**

14/2 Wellington Street, Richmond Town, Bangalore, Karnataka, India 560025 Phone: +91 80 6696 2301 | E-mail: info@asmhhv.com

# **ASM Digital Technologies Inc**

2020 Calamos Court, Suite 200 Naperville, IL 60563-2793, USA Phone: +1 630 799 1563 Fax: +1 630 779 1562 E-mail: info@asmltd.com

# **ASM Technologies Limited**

Techmart Center 5201 Great America Pkwy, Suite 320 Santa Clara, CA 95054, USA Phone: +1 630 799 1563 Fax: +1 630 799 1563 E-mail: info@asmltd.com

# ASM Digital Technologies Pte. Ltd.

#24-01, "Vision Exchange", 2 Venture Drive, Singapore - 608526 Phone: +65 6270 5737 Fax: +65 6248 6076 E-mail: info@asmltd.com

#### **ASM Technologies (UK) Limited**

Enterprise Centre, Coventry University. Technology Park, Puma Way, Coventry West Midlands CV1 2TT, United Kingdom Phone: 02476 15 8620 E-mail: info@asmltd.com

# **ASM Technologies KK**

KRP BIZ NEXT. 3F Kyoto Research Park Bldg. #4, 93 Awata-cho, Chudoii. Shimoavo-ku. Kyoto 600-8815, JAPAN E-mail: info@asmltd.com

#### **ASM Technologies Limited**

Toronto Eaton Centre. 1 Dundas Street West, Suite #2500. Ontario, M5G1Z3, CANADA Phone: +1 416 979 7800 E-mail: info@asmltd.com

# ASM Technologies S. de R.L. de C.V

Country Club Financial Americas 1600, Suite 408, Col. Country Club. Guadalajara, Jal. C.P. 44610, MEXICO Phone: +16 307991563 E-mail: info@asmltd.com